

## VILLAGE OF NORTH PALM BEACH SPECIAL SESSION AGENDA

## VILLAGE HALL COUNCIL CHAMBERS 501 U.S. HIGHWAY 1

THURSDAY, MARCH 16, 2023 7:00 PM

Deborah Searcy Mayor David B. Norris Vice Mayor Susan Bickel
President Pro Tem

Darryl C. Aubrey
Councilmember

Mark Mullinix Councilmember

Chuck Huff Village Manager

Leonard G. Rubin Village Attorney

Jessica Green Village Clerk

#### **INSTRUCTIONS FOR "WATCH LIVE" MEETING**

To watch the meeting live please go to our website page (link provided below) and click the "Watch Live" link provided on the webpage:

https://www.village-npb.org/CivicAlerts.aspx?AID=496

ROLL CALL
INVOCATION - MAYOR
PLEDGE OF ALLEGIANCE - VICE MAYOR
AWARDS AND RECOGNITION
APPROVAL OF MINUTES

#### COUNCIL BUSINESS MATTERS

1. ADMINISTRATION OF COUNCILMEMBER OATHS

Susan Bickel, Group 2 David B. Norris, Group 4

- 2. NOMINATION OF OFFICERS MAYOR, VICE MAYOR, PRESIDENT PRO TEM
- 3. RESOLUTION APPOINTING COUNCIL OFFICERS
- 4. ADMINISTRATION OF OFFICER OATHS MAYOR, VICE MAYOR, PRESIDENT PRO TEM

#### STATEMENTS FROM THE PUBLIC, PETITIONS AND COMMUNICATIONS

Members of the public may address the Council concerning items on the Consent Agenda or any non agenda item under Statements from the Public. **Time Limit: 3 minutes** 

Members of the public who wish to speak on any item listed on the Regular Session or Workshop Session Agenda will be called on when the issue comes up for discussion. **Time Limit: 3 minutes** 

Anyone wishing to speak should complete a Public Comment Card (on the table at back of Council Chambers) and submit it to the Village Clerk prior to the beginning of the meeting.

#### **DECLARATION OF EX PARTE COMMUNICATIONS**

#### **PUBLIC HEARINGS AND QUASI-JUDICIAL MATTERS**

5. 1ST READING OF ORDINANCE 2023-04 - COUNTRY CLUB BUDGET AMENDMENT Consider a motion to adopt on first reading Ordinance 2023-04 amending the Adopted Country Club Budget for Fiscal Year 2023 to utilize \$200,000 in fee revenues to fund Capital Projects at the North Palm Beach Country Club Golf Course.

#### **CONSENT AGENDA**

The Consent Agenda is for the purpose of expediting issues of a routine or pro-forma nature. Councilmembers may remove any item from the Consent Agenda, which would automatically convey that item to the Regular Agenda for separate discussion and vote.

6. RESOLUTION – Approving a Federally-Funded Subaward and Grant Agreement with the State of Florida Division of Emergency Management for the receipt of FEMA Grant Funds; and authorizing the Village Manager to execute the Agreement on behalf of the Village.

#### OTHER VILLAGE BUSINESS MATTERS

7. RESOLUTION – ACCEPTANCE OF FY 2022 AUDIT REPORT Consider a motion to adopt a resolution accepting the Annual Comprehensive Financial Report prepared by the Village Auditor for the Fiscal Year ending September 30, 2022; and authorizing its filing with the State.

#### COUNCIL AND ADMINISTRATION MATTERS

MAYOR AND COUNCIL MATTERS/REPORTS

VILLAGE MANAGER MATTERS/REPORTS

#### REPORTS (SPECIAL COMMITTEES AND ADVISORY BOARDS)

#### **ADJOURNMENT**

If a person decides to appeal any decision by the Village Council with respect to any matter considered at the Village Council meeting, he will need a record of the proceedings, and for such purpose he may need to ensure that a verbatim record of the proceedings is made, which record includes the testimony and evidence upon which the appeal is to be based (F.S. 286.0105).

In accordance with the Americans with Disabilities Act, any person who may require special accommodation to participate in this meeting should contact the Village Clerk's office at 841-3355 at least 72 hours prior to the meeting date.

This agenda represents the tentative agenda for the scheduled meeting of the Village Council. Due to the nature of governmental duties and responsibilities, the Village Council reserves the right to make additions to, or deletions from, the items contained in this agenda.

#### **RESOLUTION 2023-**

A RESOLUTION OF THE VILLAGE COUNCIL OF THE VILLAGE OF NORTH PALM BEACH, FLORIDA, APPOINTING THE MAYOR, VICE MAYOR AND PRESIDENT PRO TEM FOR THE UPCOMING YEAR; AND PROVIDING FOR AN EFFECTIVE DATE.

WHEREAS, Article III, Section 3 of the Village Charter provides that the Council shall elect from among its members a Mayor, a Vice Mayor, and a President Pro Tem to serve at the pleasure of the Council; and

WHEREAS, the election of the Mayor, Vice Mayor and President Pro Tem shall be conducted annually at the first regular Council meeting after the Village election.

NOW, THEREFORE, BE IT RESOLVED BY THE VILLAGE COUNCIL OF THE VILLAGE OF NORTH PALM BEACH, FLORIDA, as follows:

<u>Section 1.</u> The Village Council hereby elects from among its membership the following persons to serve as Mayor, Vice Mayor, and President Pro Tem of the Village Council of the Village of North Palm Beach:

-	Mayor	-
	Vice Mayor	
-	President Pro Tem	-
Section 2. The above-named I their respective successors shall be		
Section 3. This Resolution sha	all take effect immediately upor	n adoption.
PASSED AND ADOPTED THIS	, DAY OF, 202	23.
(Village Seal)		MAYOR
ATTEST:		

VILLAGE CLERK

## VILLAGE OF NORTH PALM BEACH COUNTRY CLUB – GOLF OPERATIONS

TO: Honorable Mayor and Council

THRU: Chuck Huff, Village Manager

FROM: Beth Davis, Country Club General Manager

Allan Bowman, Head Golf Professional

DATE: March 16, 2023

SUBJECT: ORDINANCE - 1st Reading - Country Club Budget Amendment for

additional Capital Projects at the Golf Course

Village Staff is requesting Council consideration and adoption of an Ordinance amending the Country Club Budget to provide funding for additional capital projects at the Country Club Golf Course.

#### **Background / Project Scope:**

Pond Bank Stabilization is a continuation of protecting the ponds from erosion caused by heavy rains and wind due to the sandy soil. Capital project monies would be expended for the following:

- Hole # 13 greenside drainage and re-grading/sodding of the area
  - addressing an elevation drainage issue that will allow for better playing conditions on the golf course
- Hole # 14 addition new tee (white tee)
  - addition of a tee that has been requested from the Golf Advisory Board and has been approved with the Nicklaus Design Group
- Hole # 5 addition of tee and # 7 plus enlargement of an existing tee
  - o addresses wear and tear issues that occur due to increased rounds of golf
- Lesson Tee enlargement (location back of the driving range)
- Pond Bank Stabilization project for pond located between Holes # 10 and # 15

The above items would include stripping turf, importing a higher-grade soil, prepping and installing sod. These projects are estimated at \$185,000, with an additional \$15,000 for any contingency.

#### **Golf Revenues:**

Golf Fee Revenues have far surpassed both our target budget and the prior year's numbers during the first 5 months of the current fiscal year. Some small tweaks to the revenue stream have resulted in much larger gains than anticipated.

	FYE 2021	FYE 2022	FYE 2023		Budget	Prior Yr.
	Actual	Actual	Actual	Budget	Variance	Variance
October	\$131,928.26	\$220,822.39	\$267,996.18	\$214,198.77	\$53,797.41	\$47,173.79
November	\$205,758.40	\$263,467.45	\$293,444.56	\$255,564.69	\$37,879.87	\$29,977.11
December	\$289,857.95	\$325,424.05	\$365,342.89	\$315,662.88	\$49,680.01	\$39,918.84
January	\$357,207.30	\$394,863.01	\$522,388.52	\$383,019.01	\$139,369.51	\$127,525.51
February	\$335,279.43	\$438,243.64	\$465,000.00	\$425,098.42	\$51,487.73	\$ 38,342.51
Total	\$1,320,031.34	\$1,642,820.54	\$1,925,758.30	\$1,593,543.77	\$332,214.53	\$282,937.76

#### **Golf Rounds:**

Golf Rounds are up significantly at North Palm Beach since the last renovation (2018) and the construction of the new clubhouse. While this is positive for the course, it also creates some challenges with compaction as we have a limited amount of turf. Our existing tee size on Holes # 5 and # 7 cannot handle the increased volume of rounds – play is up approximately 27% since the course re-opened. (poor turf conditions result from the compaction and lack off tee space). The instruction driving range tee expansion and improvement also allows for the Club's continued growth in teaching and promoting the game of golf to our residents and customers.

#### Rounds played averaged:

FYE 2010 - 2015 = 44,150 FYE 2016 - 2019 = 40,100 FYE 2020 = 47,338 FYE 2021 = 54,381 FYE 2022 = 56,810 FYE 2023 = + 998 rounds from 2022

#### **Nicklaus/Vendor Support:**

All of the design enhancements have been addressed and approved with Chris Cochran of the Nicklaus Design Group. He has worked closely with the golf course superintendents and head golf professional to adjust the areas that are needed for our continual growth and improvement.

The Contract with BrightView to complete the work will be placed on the same agenda as the second reading of the Budget Amendment Ordinance. It is imperative that BrightView (approved by the Nicklaus Design Team) complete the work as they will be responsible for the daily maintenance of project upon completion. Additionally, the company has shown with their past projects to have superior knowledge and experience and most importantly will allow us to maintain the status of a Nicklaus Signature Designed Golf Course.

#### **Budget Amendment:**

Fund	Account	Description	Use	Source
Country Club	L2100-05230	Golf Fees		\$200,000
Country Club	L8045-66210	Construction & Major Renovation	\$200,000	
Total			\$200,000	\$200,000

The attached Ordinance has been prepared and reviewed for legal sufficiency by the Village Attorney.

#### Recommendation:

Village Staff recommends Council consideration and adoption on first reading of the attached Ordinance authorizing the Mayor and Village Clerk to execute the required budget amendment to fund the golf capital projects in accordance with Village policies and procedures.

# ORDINANCE NO. 2023-\_\_\_\_

AN ORDINANCE OF THE VILLAGE COUNCIL OF THE VILLAGE OF NORTH PALM BEACH, FLORIDA, AMENDING THE ADOPTED COUNTRY CLUB BUDGET FOR FISCAL YEAR 2023 TO UTILIZE \$200,000 IN FEE REVENUES TO FUND CAPITAL PROJECTS AT THE NORTH PALM BEACH COUNTRY CLUB GOLF COURSE; PROVIDING FOR CONFLICTS; PROVIDING FOR SEVERABILITY; AND PROVIDING FOR AN EFFECTIVE DATE.

WHEREAS, Village Staff has identified a number of capital projects to be completed at the Country Club Golf Course due to a substantial increase in the number of rounds at the course; and

WHEREAS, because the Golf Operations revenues have exceeded the amount anticipated and budgeted, Village Staff is requesting a budget amendment to transfer monies from the Golf Fees Account to the Golf Construction and Major Renovation Account; and

WHEREAS, because this amendment increases the total amount of the budget, this transfer must be accomplished by ordinance as required by Section 166.241, Florida Statutes; and

WHEREAS, the Village Council determines that the adoption of this budget amendment is in the best interests of the residents and citizens of the Village of North Palm Beach.

NOW, THEREFORE, BE IT ORDAINED BY THE VILLAGE COUNCIL OF NORTH PALM BEACH, FLORIDA as follows:

<u>Section 1.</u> The foregoing recitals are hereby ratified as true and correct and incorporated herein.

<u>Section 2.</u> The Village Council hereby amends the adopted Village of North Palm Beach Country Club budget for Fiscal Year 2023 as follows:

#### **Budget Amendment:**

Fund	Account	Description	Use	Source
Country Club	L2100-05230	Golf Fees		\$200,000
Country Club	L8045-66210	Construction & Major Renovation	\$200,000	
Total			\$200,000	\$200,000

Section 3. The Mayor and Village Clerk are hereby authorized and directed to execute the budget amendment for and on behalf of the Village of North Palm Beach.

<u>Section 4</u>. If any section, paragraph, sentence, clause, phrase or word of this Ordinance is for any reason held by a court of competent jurisdiction to be unconstitutional, inoperative or void, such holding shall not affect the remainder of this Ordinance.

<u>Section 5</u>. All ordinances and resolutions, or parts of ordinances and resolutions, in conflict herewith are hereby repealed to the extent of such conflict.

<u>Section 6</u>. This Ordinance shall be effective immediately upon adoption.

1	PLACED ON FIRST READING THIS DAY	OF_			, 2023.		
2 3 4 5	PLACED ON SECOND, FINAL READING, 2023.	AND	PASSED	THIS		DAY	OF
6							
7	(Village Seal)						
8			MA	YOR			
9							
10 11	ATTEST:						
12 13							
14	VILLAGE CLERK						
15							
16	APPROVED AS TO FORM AND						
17	LEGAL SUFFICIENCY:						
18							
19							
20	VILLAGE ATTORNEY						

#### **BrightView Golf Improvements Proposal**

To: Allan Bowman

Company: Village of North Palm Beach

Date: 2.14.23

Reference: Summer 2023 Improvements,

DESCRIPTION	QUANTITY	UNIT	UN	IIT PRICE	AMOUNT
mobilization, fuel, project management	1	ea	\$	8,100.00	\$ 8,100.00
#13 greenside drainage	100	1f	\$	52.35	\$ 5,235.00
#5,7,14,PR tee-strip, grade, prep, sod	25,750	sf	\$	1.83	\$ 47,122.50
#10 lake bank stabilization (includes dirt import and sod)	1,000	lf	\$	123.42	\$ 123,420.00
#9 & #18 lake bank stabilization (includes dirt import and sod)	1,000	lf	\$	123.42	\$ 123,420.00
				Total	\$ 307,297.50

NOTES: \$183,877.50

Prices subject to change by vendor at time of purchase

## VILLAGE OF NORTH PALM BEACH FINANCE DEPARTMENT

TO: Honorable Mayor and Council

THRU: Charles Huff, Village Manager

FROM: Samia Janjua, Director of Finance

DATE: March 16, 2023

SUBJECT: RESOLUTION – Approval of Federally-Funded Subaward and Grant Agreement

with the Florida Division of Emergency Management for receipt of FEMA Grant

Funds for costs and damages incurred during Hurricane lan

In order to receive federal disaster grant funds from the Federal Emergency Management Agency ("FEMA") for costs and damages incurred by the Village as a result of Hurricane Ian, the Village is required to execute a Federally-Funded Subaward and Grant Agreement ("Agreement") with the Florida Division of Emergency Management ("FDEM"). FDEM acts as a pass-through entity for the Village's receipt of such funds.

The Agreement requires the Village to certify that it has the legal authority to receive the funds and that the Village's governing body has authorized the execution and acceptance of the Agreement. It further requires the Village to certify that the person executing the Agreement has the authority to legally execute and bind the Village to the terms of the Agreement.

The attached Resolution accepts the terms of the Agreement. Furthermore, in the interest of expediency, the Resolution also delegates to the Village Manager the authority to execute this Agreement and all future amendments to this Agreement. All future reimbursements for receipt of disaster grant funds related to Hurricane Ian will be reflected in amendments to this Agreement.

The attached Resolution has been prepared and/or reviewed by the Village Attorney for legal sufficiency.

#### Recommendation:

Village Staff requests Council consideration and approval of the attached Resolution approving a Federally-Funded Subaward and Grant Agreement with the Florida Division of Emergency Management for receipt of FEMA grant funds relating to Hurricane Ian and delegating authority to the Village Manager to execute this Agreement as well as any future amendments to this Agreement in accordance with Village policies and procedures.

#### RESOLUTION 2023-

A RESOLUTION OF THE VILLAGE COUNCIL OF THE VILLAGE OF NORTH PALM BEACH, FLORIDA, APPROVING A FEDERALLY-FUNDED SUBAWARD AND GRANT AGREEMENT WITH THE STATE OF FLORIDA DIVISION OF EMERGENCY MANAGEMENT FOR THE RECEIPT OF FEMA GRANT FUNDS AND AUTHORIZING THE VILLAGE MANAGER TO EXECUTE THE AGREEMENT ON BEHALF OF THE VILLAGE; AND PROVIDING FOR AN EFFECTIVE DATE.

WHEREAS, the Village has applied for Federal Emergency Management Agency (FEMA) grant funds for costs and damages incurred during Hurricane Ian; and

WHEREAS, in order to receive such funds, the Village is required to execute a Federally-Funded Subaward and Grant Agreement ("Agreement") with the State of Florida Division of Emergency Management, as the pass-through entity for the receipt of grant funds; and

WHEREAS, any award of grant funds associated with Hurricane Ian will be processed through an amendment to the Agreement; and

WHEREAS, the Village Council determines that the adoption of this Resolution is in the best interests of the Village and its residents.

NOW, THEREFORE, BE IT RESOLVED BY THE VILLAGE COUNCIL OF THE VILLAGE OF NORTH PALM BEACH, FLORIDA as follows:

Section 1. The foregoing recitals are hereby ratified as true and incorporated herein.

<u>Section 2.</u> The Village Council hereby approves a Federally-Funded Subaward and Grant Agreement with the State of Florida Division of Emergency Management, a copy of which is attached hereto and incorporated herein, and delegates to the Village Manager the authority to execute the Agreement on behalf of the Village, as well as any future amendments to the Agreement relating to reimbursements for costs and damages incurred during Hurricane Ian.

Section 3.	This Resolution shall become effective	e immediately upon adoption.
PASSED AN	D ADOPTED THISDAY OF	, 2023.
(Village Seal)	)	MAYOR
ATTEST:		
	ILLAGE CLERK	

**Agreement Number:** Z2952

#### FEDERALLY FUNDED SUBAWARD AND GRANT AGREEMENT for DR - 4673 - Hurricane Ian

The following Agreement is made and information is provided pursual	nt to 2 CFR §200 <b>.</b> 332(a)(1):
Subrecipient's name:	North Palm Beach, Village of
Subrecipient's unique entity identifier:	
Federal Award Date:	9/30/2022
Subaward Period of Performance Start and End Date (Cat A-B):	Sep 23, 2022- Mar 29, 2023
Subaward Period of Performance Start and End Date (Cat C-G):	Sep 23, 2022- Mar 29, 2024
Amount of Federal Funds Obligated by this Agreement:	<u>N/A</u>
Total Amount of Federal Funds Obligated to the Subrecipient	
by the pass-through entity to include this Agreement:	
Total Amount of the Federal Award committed to the Subrecipient	
by the pass-through entity:	
Federal award project description (see Federal Funding	
Accountability and Transparency Act (FFATA):	Grant for communities to respond to and
	recover from major disasters or
	emergencies and for limited mitigation
	measures.
Name of Federal awarding agency:	Department of Homeland Security (DHS)
	Federal Emergency Management Agency
	(FEMA)
Name of pass-through entity:	Florida Division of Emergency
	Management (FDEM)
Contact information for the pass-through entity:	2555 Shumard Oak Blvd.
	Tallahassee, FL 32399-2100
Assistance Listing Number (Formerly CFDA Number):	97.036

Assistance Listing Program Title (Formerly CFDA program Title): North Palm Beach, Village of

THIS AGREEMENT is entered into by the State of Florida, Division of Emergency Management, with headquarters in Tallahassee, Florida (hereinafter referred to as the "Division"), and <a href="North Palm Beach, Village of the content of the content

#### THIS AGREEMENT IS ENTERED INTO BASED ON THE FOLLOWING REPRESENTATIONS:

- A. The Subrecipient represents that it is fully qualified and eligible to receive these grant funds to provide the services identified herein;
- B. The Subrecipient, by its decision to participate in this grant program, bears the ultimate responsibility for ensuring compliance with all applicable State and Federal laws, regulations and policies, and bears the ultimate consequences of any adverse decisions rendered by the Division, the Federal Awarding Agency, or any other State and Federal agencies with audit, regulatory, or enforcement authority;

C. This Agreement establishes the relationship between the Division and the Subrecipient to allow the Division to pay grant funds to the Subrecipient.

THEREFORE, the Division and the Subrecipient agree to the following:

#### (1) APPLICATION OF STATE LAW TO THIS AGREEMENT

2 CFR § 200.302 provides: "Each state must expend and account for the Federal award in accordance with state laws and procedures for expending and accounting for the state's own funds." Therefore, section 215.971, Florida Statutes, entitled "Agreements funded with federal or state assistance," applies to this Agreement.

#### (2) LAWS, RULES, REGULATIONS AND POLICIES

- a. Performance under this Agreement is subject to 2 CFR Part 200, entitled "Uniform Administrative Requirements, Cost Principles, and Audit Requirements for Federal Awards."
- b. In addition to the foregoing, the Subrecipient and the Division shall be governed by <u>all</u> applicable State and Federal laws, rules, and regulations. Any express reference in this Agreement to a particular statute, rule, or regulation in no way implies that no other statute, rule, or regulation applies. The applicable statutes, rules, or regulations are the statutes, rules, or regulations in effect at the time of the declaration of the incident through which federal funds are awarded, or as otherwise indicated as retroactively applied.

#### (3) CONTACT

- a. In accordance with section 215.971(2), Florida Statutes, the Division's Grant Manager shall be responsible for enforcing performance of this Agreement's terms and conditions and shall serve as the Division's liaison with the Subrecipient. As part of his/her duties, the Grant Manager for the Division shall:
  - i. Monitor and document Subrecipient performance; and
  - ii. Review and document all deliverables for which the Subrecipient requests payment.
  - b. The Division's Grant Manager for this Agreement is:

Name Jennifer Stallings

Title <u>Grant Program Manager</u>

Bureau of Recovery

Address: Florida Division of Emergency Management

2555 Shumard Oak Blvd.

Tallahassee, FL 32399-2100

Telephone: (850) 815-4408

Email: Jennifer.Stallings@em.myflorida.com

c. The name and address of the Representative of the Subrecipient responsible for the administration of this Agreement is:

Name: _		 	
Address	»:		

Telephone:			
Email:			

- d. In the event that different representatives or addresses are designated by either party after execution of this Agreement, notice of the name, title, and address of the new representative will be provided to the other party in writing via letter or electronic email.
- e. Systems Access: It is the Subrecipient's responsibility to maintain current active users in the Division's grants management system in accordance with Attachment B to this Agreement ("Systems Access Form").

#### (4) TERMS AND CONDITIONS

This Agreement contains all the terms and conditions agreed upon by the parties.

#### (5) EXECUTION

This Agreement may be executed in any number of counterparts, of which may be taken as an original.

#### (6) MODIFICATION

Either party may request modification of the provisions of this Agreement. Changes which are agreed upon shall be valid only when in writing, signed by each of the parties, and attached to the original of this Agreement.

#### (7) SCOPE OF WORK

The Subrecipient shall perform the work as approved by FEMA and provide the necessary documentation to substantiate work completed.

#### (8) PERIOD OF AGREEMENT/PERIOD OF PERFORMANCE

The Period of Agreement establishes a timeframe for all Subrecipient contractual obligations to be completed. Upon execution by both parties, this Agreement shall begin on the first day of the incident period for the disaster applicable to the agreement and shall end upon closeout of the Subrecipient's account for this disaster by the Federal Awarding Agency, unless terminated earlier as specified elsewhere in this Agreement. This Agreement survives and remains in effect after termination for the herein referenced State and Federal audit requirements and the referenced required records retention periods. Work may only be performed during the timeframes established and approved by FEMA for each Category of Work type.

#### (9) FUNDING

- a. The amount of total available funding for this subgrant is limited to the amount obligated by the Federal Awarding Agency for all projects approved for this Subrecipient for DR 4673 Hurricane Ian Payments to Subrecipients are contingent upon the granting of budget authority to the Division.
- b. Pursuant to section 252.37(5)(a), Florida Statutes, unless otherwise specified in the General Appropriations Act, whenever the State accepts financial assistance from the Federal Government or its agencies under the Federal Public Assistance Program and such financial assistance is conditioned upon a requirement for matching funds, the State shall provide the entire match requirement for state agencies and one-half of the required match for grants to Local governments. Affected Local governments shall be required to provide one-half of the required match prior to receipt of such financial assistance. Section 252.37, Florida Statutes, does not

apply to Subrecipients that are considered Private Non-Profit entities, therefore the entire non-federal share shall be the responsibility of the Private Non-Profit Subrecipient.

c. The Executive Office of the Governor may approve a waiver to local governments for the Non-Federal match requirement. The local government must apply for the waiver in accordance with Section 252.37(5)(b), Florida Statutes. Local governments must apply for the match waiver independently from their respective County.

#### (10) **PAYMENT**

- a. The payment method used by the Division is either a Cost Reimbursement or an Advance Payment. Advance payments will be governed by Chapter 216, Florida Statutes.
- b. The Division's Grant Manager, as required by section 215.971(2)(c), Florida Statutes, shall reconcile and verify all funds received against all funds expended during the grant agreement period and produce a final reconciliation report. The final report must identify any funds paid in excess of the expenditures incurred by the Subrecipient.

#### (11) <u>REPAYMENTS</u>

- a. Refunds or repayments of obligated funds may be paid to the Division through check or through a payment plan as approved by the Department of Financial Services. Additionally, FEMA may permit the Division to off-set against other obligated projects where deemed appropriate. In accordance with Chapter 255, Florida Statutes, the Subrecipient has 30 days to repay the funds from the issuance of the invoice from the Division. The Division may impose a 1% per month interest fee for unpaid invoices.
- b. All refunds or repayments due to the Division under this Agreement are to be made payable to the order of "Division of Emergency Management," and must include the invoice number and the applicable Disaster and Project number(s) that are the subject of the invoice, and be mailed directly to the following address:

Division of Emergency Management

Cashier

2555 Shumard Oak Boulevard

Tallahassee FL 32399-2100

#### (12) RECORDS

- a. As required by 2 CFR § 200.334, and modified by Florida Department of State's record retention requirements (Fla. Admin. Code R. 1B-24.003), the Subrecipient shall retain sufficient records to show its compliance with the terms of this Agreement and all relevant terms and conditions of the award paid from funds under this Agreement, for a period of five (5) years from the date of submission of the final expenditure report. This period may be extended for reasons including, but not limited to, litigation, fraud, or appeal. As required by 2 CFR § 200.303(e), the Subrecipient shall take reasonable measures to safeguard protected personally identifiable information and other information the Federal Awarding Agency or the Division designates as sensitive or the Subrecipient considers sensitive consistent with applicable Federal, State, local, and tribal laws regarding privacy and responsibility over confidentiality.
- b. The Subrecipient shall maintain all records for the Subrecipient and for all subcontractors or consultants to be paid from funds provided under this Agreement, including documentation of all program costs, in a form sufficient

to determine compliance with the requirements and objectives of the award and all other applicable laws and regulations.

#### (13) <u>AUDITS</u>

- a. The Subrecipient shall comply with the audit requirements contained in 2 CFR Part 200, Subpart F.
- b. As required by 2 CFR § 200.337(a), "The Federal awarding agency, Inspectors General, the Comptroller General of the United States, and the [Division], or any of their authorized representatives, shall enjoy the right of access to any documents, papers, or other records of the [Subrecipient] which are pertinent to the Federal award, in order to make audits, examinations, excerpts, and transcripts. The right also includes timely and reasonable access to the [Subrecipient's] personnel for the purpose of interview and discussion related to such documents." The right of access is not limited to the required retention period but lasts as long as the records are retained (2 CFR § 200.337(c)).
- c. As required by 2 CFR § 200.332(a)(5), the Division, the Chief Inspector General of the State of Florida, the Florida Auditor General, or any of their authorized representatives, shall enjoy the right of access to any documents, financial statements, papers, or other records of the Subrecipient which are pertinent to this Agreement, in order to make audits, examinations, excerpts, and transcripts. The right of access also includes timely and reasonable access to the Subrecipient's personnel for the purpose of interview and discussion related to such documents.

#### (14) REPORTS

a. Consistent with 2 CFR § 200.329, the Subrecipient shall provide the Division with quarterly reports and any applicable financial reporting, including reports required by the Federal Funding Accountability and Transparency Act (FFATA). These reports shall include the current status and progress by the Subrecipient and, as applicable, all subcontractors in completing the work described in the Scope of Work and the expenditure of funds under this Agreement, in addition to any other information requested by the Division.

	Reporting Time Period	Subrecipient Report Submittal Deadline
Quarter 1 (Q1)	October 1 – December 31	January 15
Quarter 2 (Q2)	January 1 – March 31	April 15
Quarter 3 (Q3)	April 1 – June 30	July 15
Quarter 4 (Q4)	July 1 – September 30	October 15

- b. The Subrecipient agrees to submit quarterly reports to the Division no later than fifteen (15) days after the end of each quarter of the program year and to submit quarterly reports each quarter until one quarter past the closeout of each project in the Division's Grant Management System. The ending dates for each quarter of the program year are March 31, June 30, September 30, and December 31.
- c. The closeout report is due sixty (60) days after completion of each project worksheet associated with the applicant executing this Agreement, or sixty (60) days after termination of this Agreement, whichever first occurs.

d. The Subrecipient shall provide additional program reports, updates, or information that may be required by the Division or the Federal awarding agency.

#### (15) MONITORING

- a. The Division shall monitor the performance of the Subrecipient under this Agreement to ensure that the Scope of Work is being accomplished within the specified time periods, and that other performance goals are being met.
- b. The Subrecipient agrees to comply and cooperate with any monitoring procedures/processes deemed appropriate by the Division. In the event that the Division determines that an audit of the Subrecipient is appropriate, the Subrecipient agrees to comply with any additional instructions provided by the Division to the Subrecipient regarding such audit.
- c. Small Projects, as defined in 44 CFR § 206.203, that are obligated above the Federal Simplified Acquisition Threshold (SAT) will be subject to enhanced oversight and monitoring by the Division as authorized by 2 CFR § 200.332(a)(2).

#### (16) LIABILITY

- a. Unless the Subrecipient is a State agency or political subdivision, as defined in section 768.28(2), Florida Statutes, the Subrecipient is solely responsible to third parties it deals with in carrying out the terms of this Agreement. As authorized by section 768.28(19), Florida Statutes, Subrecipient shall hold the Division harmless against all claims of whatever nature by third parties arising from the work performance under this Agreement. For purposes of this Agreement, Subrecipient agrees that it is not an employee or agent of the Division but is an independent contractor.
- b. As required by section 768.28(19), Florida Statutes, any Subrecipient which is a State agency or political subdivision, as defined in section 768.28(2), Florida Statutes, agrees to be fully responsible for its negligent or tortious acts or omissions which result in claims or suits against the Division and agrees to be liable for any damages proximately caused by the acts or omissions to the extent set forth in section 768.28, Florida Statutes. Nothing herein is intended to serve as a waiver of sovereign immunity by any Subrecipient to which sovereign immunity applies. Nothing herein shall be construed as consent by a State agency or subdivision of the State of Florida to be sued by third parties in any matter arising out of any contract.

#### (17) TERMINATION

This Agreement terminates upon the completion of all eligible work and payment of all eligible costs in accordance with the Public Assistance Program requirements. The Division and Subrecipient agree that all records will be maintained until the conclusion of any record retention period.

#### (18) PROCUREMENT

- a. The Subrecipient must ensure that any procurement involving funds authorized by the Agreement complies with all applicable Federal and State laws and regulations, including 2 CFR §§ 200.318 through 200.327 as well as Appendix II to 2 CFR Part 200 (entitled "Contract Provisions for Non-Federal Entity Contracts Under Federal Awards"). Additional requirements, guidance, templates, and checklists regarding procurement may be obtained through the FEMA Procurement Disaster Assistance Team. Resources found here: <a href="https://www.fema.gov/grants/procurement">https://www.fema.gov/grants/procurement</a>.
  - b. The Subrecipient must include all applicable federal contract terms for all contracts for which federal

funds are received.

If the Subrecipient contracts with any contractor or vendor for performance of any portion of the work required under this Agreement, the Subrecipient must incorporate into its contract with such contractor or vendor an indemnification clause holding the Federal Government, its employees and/or their contractors, the Division, its employees and/or their contractors, and the Subrecipient and its employees and/or their contractors harmless from liability to third parties for claims asserted under such contract.

- c. The Subrecipient must monitor and document, in the quarterly report, the contractor's progress in performing its work on its behalf under this Agreement in addition to its own progress.
- d. The Subrecipient must ensure all contracts conform to sections 287.057 and 288.703, Florida Statutes, as applicable.

#### (19) ATTACHMENTS

- a. All attachments to this Agreement are incorporated as if set out fully.
- b. In the event of any inconsistencies or conflict between the language of this

Agreement and the attachments, the language of the attachments shall control, but only to the extent of the conflict or inconsistency.

- c. This Agreement has the following attachments:
  - i. Attachment A Certification Regarding Debarment
  - ii. Attachment B Systems Access Form
  - iii. Attachment C Certification Regarding Lobbying

Agreement Number: Z2952

IN WITNESS WHEREOF, the parties hereto have executed this Agreement.

SUBRE	CIPIENT: North Palm Beach, Village of
D	
Ву:	(Signature)
Name:	-
Title:	
Date:	
	OF FLORIDA ON OF EMERGENCY MANAGEMENT
Ву:	Governor's Authorized Representative
Date.	

#### Attachment A

### CERTIFICATION REGARDING DEBARMENT, SUSPENSION, INELIGIBILITY and VOLUNTARY EXCLUSION

The Subrecipient certifies, to the best of its knowledge and belief, that it and its principals:

- 1. Are not presently debarred, suspended, proposed for debarment, declared ineligible, or voluntarily excluded from covered transactions by any Federal department or agency;
- 2. Have not within the five-year period preceding entering into this Agreement had one or more public transactions (Federal, State, or Local) terminated for cause or default; and
- 3. Have not within the five-year period preceding entering into this proposal been convicted of or had a civil judgment rendered against them for:
  - a) the commission of fraud or a criminal offense in connection with obtaining, attempting to obtain, or performing a public (Federal, State, or Local) transaction or a contract under public transaction, or b) violation of Federal or State antitrust statutes or commission of embezzlement, theft, forgery, bribery, falsification, or destruction of records, making false statements, or receiving stolen property.

The Subrecipient understands and agrees that the language of this certification must be included in the award documents for all subawards at all tiers (including subcontracts, subgrants, contracts under grants, loans, and cooperative agreements) and that all contractors and sub-contractors must certify and disclose accordingly.

The Subrecipient further understands and agrees that this certification is a material representation of fact upon which reliance was placed when this transaction was made or entered into.

By: Signature	North Palm Beach, Village of Subrecipient's Name
Signature	·
	Z2952
Name and Title	DEM Contract Number
501 U.S. #1	
Street Address	
North Palm Beach, FL, 33408	
City, State, Zip	
Date	

#### Attachment B

#### **SYSTEMS ACCESS**

The **System Access Form** is submitted with each new disaster or emergency declaration to identify the Subrecipient's contacts for the FDEM Grants Management System in order to enter notes, review notes and documents, and submit the documentation necessary to work the new event. The Systems Access Form is originally submitted as Attachment "B" to the PA Funding Agreement. The Subrecipient is responsible for regularly reviewing its contacts. Contacts should be removed within 14 days of separation, retirement, or are reassignment by the Subrecipient. A new form will only be needed if all listed contacts have separated from the Agency. If a new Systems Access form is submitted, all Agency Representatives currently listed as contacts that are not included on the updated form will be deleted from FDEM Grants Management System for the specified grant. All users must log in on a monthly basis to keep their accounts from becoming locked. Note: the Systems Access Form is NOT a delegation of authority. A signatory must have an attached delegation of authority as appropriate.

#### **Instructions for Completion**

Complete the form in its entirety, listing the name and information for all representatives who will be working in the FDEM Grant Management System. Users will be notified via email when they have been granted access. The user must log in to the FDEM Grants Management System within twelve (12) hours of being notified or their account will lock them out. Each user must log in within a sixty (60) day period or their account will lock them out. In the event you try to log in and your account is locked, users must submit a request for unlocking to RPA.Help@em.myflorida.com.

The form is divided into twelve blocks; each block must be completed where appropriate.

- **Block 1:** "Authorized Agent" This should be the highest authority in your organization who is authorized to sign legal documents on behalf of your organization. A subsequent new Authorized Agent must be designated through a letter on letterhead from the Subrecipient's Authorized Representative. It is recommended to delegate this authority to an organizational staff member to avoid delays in grant management (Only one Authorized Agent is allowed, and this person will have full access/authority unless otherwise requested).
- **Block 2:** "Primary Contact" This is the person designated by your organization to receive all correspondence and is our main point of contact. This contact will be responsible for answering questions, uploading documents, and submitting reports/requests in FDEM Grants Management System. The Authorized Agent may designate a new Primary Contact. (Only one Primary Contact is allowed, and this contact will have full access).
- **Block 3:** "Alternate Contact" This is the person designated by your organization to be available when the Primary is not. Either the Authorized Agent or Primary Contact may designate a new Alternate Contact. (Only one Alternate Contact is allowed, and this contact will have full access).
- **Block 4, 5, and 6:** "Other" (Finance/Point of Contact, Risk Management-Insurance, and Environmental-Historic). Providing these contacts is essential in the coordination and communication required between State and Local subject matter experts. We understand that the same agent may be identified in multiple blocks, however we ask that you enter the name and information again to ensure we are communicating with the correct individuals.
- **Block 7 12**: "Other" (Read Only Access) There is no limit on "Other" contacts, but we ask that this be restricted to those that are going to actually need to log in and have a role in reviewing the information. This designation is only for situational awareness purposes as individuals with the "Other Read-Only" designation cannot take any action in FDEM Grants Management System.

Note: The Systems Access Form is NOT a delegation of authority. A signatory must have an attached delegation of authority as appropriate.

## SYSTEMS ACCESS FORM (CONTACTS) FEMA/GRANTEE PUBLIC ASSISTANCE PROGRAM FLORIDA DIVISION OF EMERGENCY MANAGEMENT

FEMA/GRANTEE PUBLIC ASSISTANCE PROGRAM FLORIDA DIVISION OF EMERGENCY MANAGEMENT		
Subrecipient: North Palm Beach, Village of	MERGENO I MANAGEMENT	
Box 1: Authorized Agent (Full Access)	Box 2: Primary Contact (Full Access)	
Name	Name	
Signature	Signature	
Organization / Official Position	Organization / Official Position	
Mailing Address	Mailing Address	
City, State, Zip	City, State, Zip	
Daytime Telephone	Daytime Telephone	
E-mail Address	E-mail Address	
Box 3: Alternate Contact (Full Access)	Box 4: Other-Finance/Point of Contact (Full Access)	
Name	Name	
Signature	Signature	
Organization / Official Position	Organization / Official Position	
Mailing Address	Mailing Address	
City, State, Zip	City, State, Zip	
Daytime Telephone	Daytime Telephone	
E-mail Address	E-mail Address	
Box 5: Other-Risk Mgmt-Insurance (Full Access)	Box 6: Other-Environmental-Historic (Full Access)	
Name	Name	
Signature	Signature	
Organization / Official Position	Organization / Official Position	
Mailing Address	Mailing Address	
City, State, Zip	City, State, Zip	
Daytime Telephone	Daytime Telephone	
E-mail Address	E-mail Address	
The above contacts may utilize the FDEM Grants Management Sys Assistance Grant according to their level of access. The Subrecipient	stem to perform the Subrecipient's responsibilities regarding the Public is responsible for ensuring that all contacts are correct and up-to-date.	
Subrecipient Authorized Representative Signature		
Date		

## SYSTEMS ACCESS FORM (CONTACTS) FEMA/GRANTEE PUBLIC ASSISTANCE PROGRAM FLORIDA DIVISION OF EMERGENCY MANAGEMENT

Subrecipient: North Palm Beach, Village of	Date:		
Box 7: Other (Read Only Access)	Box 8: Other (Read Only Access)		
Name	Name		
Signature	Signature		
Organization / Official Position	Organization / Official Position		
Mailing Address	Mailing Address		
City, State, Zip	City, State, Zip		
Daytime Telephone	Daytime Telephone		
E-mail Address	E-mail Address		
Box 9: Other (Read Only Access)	Box 10: Other (Read Only Access)		
Name	Name		
Signature	Signature		
Organization / Official Position	Organization / Official Position		
Mailing Address	Mailing Address		
City, State, Zip	City, State, Zip		
Daytime Telephone	Daytime Telephone		
E-mail Address	E-mail Address		
Box 11: Other (Read Only Access)	Box 12: Other (Read Only Access)		
Name	Name		
Signature	Signature		
Organization / Official Position	Organization / Official Position		
Mailing Address	Mailing Address		
City, State, Zip	City, State, Zip		
Daytime Telephone	Daytime Telephone		
E-mail Address	E-mail Address		
Subrecipient's Fiscal Year (FY) Start: <b>Month:</b>	Day:		
Subrecipient's Federal Employer's Identification Number (EIN) 59-6017984			
Subrecipient's Grantee Cognizant Agency for Single Audit Purposes: Florida Division of Emergency Management			
Subrecipient's: FIPS Number (If Known) 099-49600-00			

## Attachment C Certification Regarding Lobbying

#### APPENDIX A, 44 CFR PART 18 - CERTIFICATION REGARDING LOBBYING

Certification for Contracts, Grants, Loans, and Cooperative Agreements

The undersigned certifies, to the best of his or her knowledge and belief, that:

- 1. No Federal appropriated funds have been paid or will be paid, by or on behalf of the undersigned, to any person for influencing or attempting to influence an officer or employee of an agency, a Member of Congress, an officer or employee of Congress, or an employee of a Member of Congress in connection with the awarding of any Federal contract, the making of any Federal grant, the making of any Federal loan, the entering into of any cooperative agreement, and the extension, continuation, renewal, amendment, or modification of any Federal contract, grant, loan, or cooperative agreement.
- 2. If any funds other than Federal appropriated funds have been paid or will be paid to any person for influencing or attempting to influence an officer or employee of any agency, a Member of Congress, an officer or employee of Congress, or an employee of a Member of Congress in connection with this Federal contract, grant, loan, or cooperative agreement, the undersigned shall complete and submit Standard Form-LLL, "Disclosure Form to Report Lobbying," in accordance with its instructions.
- 3. The undersigned shall require that the language of this certification be included in the award documents for all subawards at all tiers (including subcontracts, subgrants, and contracts under grants, loans, and cooperative agreements) and that all Subrecipients shall certify and disclose accordingly.

This certification is a material representation of fact upon which reliance was placed when this transaction was made or entered into. Submission of this certification is a prerequisite for making or entering into this transaction imposed by section 1352, title 31, U.S. Code. Any person who fails to file the required certification shall be subject to a civil penalty of not less than \$10,000 and not more than \$100,000 for each such failure.

The Subrecipient or contractor,	sure, if any. In addition, the Contractor understands and
Signature of Subrecipient/contractor's Authorized Official	
Name and Title of Subrecipient/contractor's Authorized C	Official Official

## VILLAGE OF NORTH PALM BEACH FINANCE DEPARTMENT

TO: Honorable Mayor and Council

THRU: Charles Huff, Village Manager

FROM: Samia Janjua, Finance Director

DATE: March 16, 2023

SUBJECT: RESOLUTION – Acceptance of Fiscal Year 2022 Audit Report

The September 30, 2022 year-end annual comprehensive financial report will be distributed by our auditors at this coming week's Council meeting. This report is published to provide the Village Council, Village staff, our citizens, our lenders, and other interested parties with detailed information concerning the financial condition and activities of the Village government. This annual financial report reflects continuing improvement in our Village's financial operations and overall financial condition.

On March 7th, the Independent Auditors from Nowlen, Holt & Miner P.A. presented the FY2022 "Annual Comprehensive Financial Report" to the Village's Audit Committee.

The attached Resolution has been prepared and/or reviewed by the Village Attorney for legal sufficiency.

#### Recommendation:

Village Staff requests Council consideration and approval of the attached Resolution authorizing the Mayor and Village Clerk to accept the annual comprehensive financial report prepared by the Auditor for the fiscal year ending September 30, 2022 and to file the report with the state as required by law.

#### RESOLUTION 2023-\_\_\_\_

A RESOLUTION OF THE VILLAGE COUNCIL OF THE VILLAGE OF NORTH PALM BEACH, FLORIDA, ACCEPTING THE ANNUAL COMPREHENSIVE FINANCIAL REPORT PREPARED BY THE VILLAGE AUDITOR FOR THE FISCAL YEAR ENDING SEPTEMBER 30, 2022 AND AUTHORIZING ITS FILING WITH THE STATE; AND PROVIDING FOR AN EFFECTIVE DATE.

WHEREAS, as required by Chapter 218, Florida Statutes, the Village Council selected the firm of Nowlen, Holt & Miner, P.A. ("Auditor") to prepare an Annual Comprehensive Financial Report, including an audit report, for the fiscal year ending September 30, 2022; and

WHEREAS, the Village Council wishes to accept the annual financial report and authorize its filing with the State as required by law.

NOW, THEREFORE, BE IT RESOLVED BY THE VILLAGE COUNCIL OF NORTH PALM BEACH, FLORIDA as follows:

<u>Section 1.</u> The foregoing recitals are ratified as true and correct and are incorporated herein.

<u>Section 2.</u> The Village Council hereby authorizes the Mayor and Village Clerk to accept the Annual Comprehensive Financial Report prepared by the Auditor for the fiscal year ending September 30, 2022 and to file said report with the state as required by law.

Section 3.	This Resolution shall be effective immediately upon adoption.			
PASSED ANI	O ADOPTED THIS	_ DAY OF	_, 2023.	
(Village Seal)			MAYOR	
ATTEST:				

VILLAGE CLERK



# Audit Presentation to North Palm Beach Village Council

March 16, 2023



Nowlen, Holt & Miner, P.A.

Terry L. Morton, Jr., CPA



#### **Reports Issued**

- Independent Auditor's Report on the Financial Statements Our report expressed an Unmodified Opinion on the financial statements.
  - This is a new format from the prior year. The report starts with the Opinion and
    is a page longer, but I think it does a better job of explaining, what an audit is,
    Management's responsibilities, the Auditor's responsibilities, and how the Audit
    Opinion relates to the various sections of the report.
- Independent Auditor's Report on Internal Control and on Compliance and Other Matters – No material weaknesses reported and no instances of noncompliance or other matters that are required to be reported.
- Independent Auditor's Management Letter Required by Chapter 10.550, Rules of the Auditor General: There were no items reported in the current year.
  - As noted on page 124 of this report, the Village did not need to have a Single Audit for the ARPA funds received but elected to have the alternative compliance attestation engagement performed. This is an exception for entities receiving less than 10 million dollars and no other federal funding requiring a Single Audit. The compliance attestation engagement has significantly less compliance requirements that need testing resulting in a lower fee. By recognizing all 6 million of the funds received this year, the Village also avoids having to pay for more than one engagement. The report issued is similar to the one on page 125 on the Village's investment policies.
- Independent Accountant's Report on Compliance with Section 218.415, Florida Statutes – Section 218.415, Florida Statutes governs the Village's Investment Policies. Our report expressed an Unmodified Opinion on the Village's compliance with the requirements.



#### **Awards**



#### Government Finance Officers Association

## **Certificate of Achievement for Excellence in Financial Reporting**

The Government Finance Officers Association (GFOA) awarded a Certificate of Achievement for Excellence in Financial Reporting to the Village of North Palm Beach for its comprehensive annual financial report for the fiscal year ended September 30, 2021. This was the 34rd consecutive year that the Village has achieved this prestigious award.



#### **Qualitative Aspects of Accounting Practices**

Management is responsible for the selection and use of appropriate accounting policies. The significant accounting policies used by the Village of North Palm Beach, Florida are described in Note 1 to the financial statements. The application of existing policies was not changed during the year. We noted no transactions entered into by the Village during the year for which there is a lack of authoritative guidance or consensus. All significant transactions have been recognized in the financial statements in the proper period.

#### **New Accounting Standards Implemented in the Current Year**

The Village implemented GASB Statement No. 87, Leases. This requires the recognition of certain lease assets and liabilities for leases that previously were classified as operating leases and recognized as inflows of resources based on the payment provisions of the contract.

Note 7 starting on page 54 summarizes the Villages leasing transactions subject to GASB 87. The vehicles leased in the General Fund (see page 53) are considered financed purchases and are exempt from the standard. The Village also has leases for copiers and office rental for Community Development that were not recorded since they were not considered material to the Financial Statements.

The Country Club fund has a right to use lease for Golf Carts. On the Statement of Net Position the lease asset is included in in capital assets and a lease liability is recorded for the payments due.

Both General Fund and Country Club have lessor leases. The General Fund leases land to three cell companies for their towers. On page 18 both a lease receivable and a deferred inflow are recorded. As payments are made, a portion is allocated to reduce the receivable and the remainder is recorded as interest income. The deferred inflow is amortized over the length of the lease and recorded as income. The difference between the receivable and the deferred inflow is because the receivable is amortized using the net present value of the lease payments while the deferred inflow is amortized in equal annual amounts over the life of the lease. The Country Club Lease is shown on page 22. The reason the amount is much smaller for the Country Club is since both the Village and Farmers Table have the right to cancel, the renewals are not considered when calculating the lease receivable and deferred inflow.

#### New Accounting Standards and Other Items Affecting Next Year's Audit

GASB Statement No. 96, Subscription-Based Information Technology Arrangements. This Statement provides guidance on the accounting and financial reporting for subscription-based information technology arrangements (SBITAs) for government end users (governments). This Statement is effective for the fiscal year ending September 30, 2023.

This statement recognizes assets and liabilities for subscription-based information technology arrangements, such as the accounting software package, similar to the statement on leases. As it is a little more complicated and not as straightforward as leases, we will be working with the Finance and Information Technology departments over the summer to assist in the implementation of this statement.



## Village of North Palm Beach, FL



# Annual Comprehensive Financial Report

Fiscal year ended September 30, 2022



## The Village of North Palm Beach, Florida



#### ANNUAL COMPREHENSIVE FINANCIAL REPORT

Fiscal Year Ended September 30, 2022

Prepared by: Finance Department

Samia Janjua Director of Finance

#### THE VILLAGE OF NORTH PALM BEACH, FLORIDA

#### FINANCIAL STATEMENTS

#### **SEPTEMBER 30, 2022**

#### TABLE OF CONTENTS

#### INTRODUCTORY SECTION

Letter of Transmittal	i
Principal Village Officials	viii
Organizational Structure	
GFOA Certificate of Achievement for Excellence in Financial Reporting	X
FINANCIAL SECTION	
Independent Auditor's Report	
Management's Discussion and Analysis	5
BASIC FINANCIAL STATEMENTS:	
Government-wide Financial Statements:	
Statement of Net Position	15
Statement of Activities	16
Fund Financial Statements:	
Balance Sheet - Governmental Funds	18
Reconciliation of the Balance Sheet – Governmental Funds	
to the Statement of Net Position	19
Statement of Revenues, Expenditures and Changes in	
Fund Balances - Governmental Funds	20
Reconciliation of the Statement of Revenues, Expenditures, and Changes in	
Fund Balances of the Governmental Funds to the Statement of Activities	
Statement of Net Position - Proprietary Fund	22
Statement of Revenues, Expenses, and Changes in Net	
Position - Proprietary Fund	
Statement of Cash Flows - Proprietary Fund	23
Statement of Fiduciary Net Position - Fiduciary Funds	24
Statement of Changes in Fiduciary Net Position – Fiduciary Funds	
Notes to the Basic Financial Statements	27
REQUIRED SUPPLEMENTARY INFORMATION:	
Schedule of Changes in Total OPEB liability	84
Schedule of Changes in Net Pension Liability – General Employees Retirement Fund	
Schedule of Changes in Net Pension Liability – Fire and Police Retirement Fund	
Schedules Contributions and Investment Returns – Retirement Funds	
Notes to the Schedule of Contributions	90
Schedule of Revenues, Expenditures, and Changes in Fund Balance -	
Budget and Actual - General Fund	
Notes to the Budgetary Required Supplementary Information	92

#### THE VILLAGE OF NORTH PALM BEACH, FLORIDA


#### FINANCIAL STATEMENTS

**SEPTEMBER 30, 2021** 

#### TABLE OF CONTENTS

(Continued)

OTHER SUPPLEMENTARY INFORMATION:	
Schedule of Departmental Expenditures- Budget and Actual - General Fund	93
Combining Balance Sheet – Nonmajor Governmental Funds	
Combining Statement of Revenues, Expenditures, and Changes in Fund Balances -	
Nonmajor Governmental Funds	97
Combining Statement of Net Position – Pension Trust Funds	
Combining Statement of Changes in Fiduciary Net Position – Pension Trust Funds	
Schedule of Revenues and Departmental Expenses –	
Budget and Actual – Country Club Fund – Budgetary Basis	100
STATISTICAL SECTION	
Net Position by Component	102
Changes in Net Position	103
Fund Balances, Governmental Funds	105
Changes in Fund Balances, Governmental Funds	106
Net Assessed Value and Estimated Actual Value of Taxable Property	108
Property Tax Rates - Direct and Overlapping Governments	109
Principal Property Taxpayers	
Property Tax Levies and Collections	111
Ratios of Outstanding Debt by Type	112
Direct and Overlapping Governmental Activities Debt	113
Pledged-Revenue Coverage	114
Demographic and Economic Statistics	115
Principal Employers	116
Full-Time Equivalent Village Government Employees by Function	117
Operating Indicators by Function/Program	118
Capital Asset Statistics by Function/Program	119
OTHER REPORTS	
Report on Internal Control Over Financial Reporting and on	
Compliance and Other Matters Based on an Audit of Financial	
Statements Performed in Accordance with Government Auditing Standards	120
Management Letter in Accordance with the Rules of the Auditor General of the	
State of Florida	122
Independent Accountant's Report on Compliance with	
Section 218 415 Florida Statutes	125





## THE VILLAGE OF NORTH PALM BEACH

#### "THE BEST PLACE TO LIVE UNDER THE SUN"

March 16, 2023

The Honorable Mayor, Members of the Village Council and Residents Village of North Palm Beach, Florida

The Finance Department and Village Manager's Office are pleased to submit the Annual Comprehensive Financial Report (Annual Report) for the Village of North Palm Beach, Florida for the fiscal year ended September 30, 2022.

This report is published to provide the Village Council, Village staff, our citizens, our lenders, and other interested parties with detailed information concerning the financial condition and activities of the Village government. Responsibility for both the accuracy of the presented data and the completeness and fairness of the presentation, including all disclosures, rests with the Village.

To the best of our knowledge and belief, the enclosed data are accurate in all material respects and are organized in a manner designed to fairly present the financial position and results of operations of the Village as measured by the financial activity of its various funds. We also believe that all disclosures necessary to enable the reader to gain the maximum understanding of the Village's financial affairs have been included.

#### THE REPORT

Nowlen, Holt & Miner, P.A., Certified Public Accountants, have issued an unmodified ("clean") opinion on the Village of North Palm Beach's financial statements for the year ended September 30, 2022. The independent auditor's report is located at the front of the financial section of this report.

Management's Discussion and Analysis (MD&A) immediately follows the independent auditor's report and provides a narrative, overview, and analysis of the basic financial statements. The MD&A complements this letter of transmittal and should be read in conjunction with it.

The Annual Report's role is to assist in making economic, social, and political decisions and in assessing accountability to the citizenry by:

- comparing actual financial results with the legally adopted budget, where appropriate;
- assessing financial condition and results of operations;
- · determining compliance with finance-related laws, rules and regulations; and
- evaluating the efficiency and effectiveness of Village operations.

#### VILLAGE PROFILE

#### The Village

The Village of North Palm Beach is primarily a residential community, having been incorporated as a political subdivision of the State of Florida in 1956. The registered population of the Village is approximately 12,177, which increases to approximately 18,000 during the winter months by residents who list their northern homes as their official place of residence. Residents are generally in the middle to upper income brackets.

Located in northeastern Palm Beach County, Florida, the Village is known for its abundance of waterfront property (lakes, canals, and the Atlantic Ocean) as well as other assets: Country Club with a golf course, driving range, pool, tennis courts and restaurant; four parks; marina; library; police and fire rescue stations; and a public elementary school.

The governing body of the Village consists of a five-member Village Council, each of whom is elected to two-year overlapping terms. The Mayor is selected by majority vote of the Council and serves for a term of one year. Day-to-day affairs of the Village are under the leadership of the Village Manager who is appointed by the Council.

#### **FINANCIAL DATA**

#### **Financial Reporting System and Budgetary Controls**

The Village's financial records for its general governmental operations are maintained on the modified accrual basis, which means that revenues are recorded when available and measurable and expenditures are reported when goods and services are received and the related liabilities are incurred.

Financial reporting for its Enterprise Funds (i.e., the Country Club & Stormwater Utility) is presented using the full accrual basis of accounting required by Generally Accepted Accounting Principles (GAAP) for its annual financial report. The Country Club & Stormwater Utility Fund annual budgets are adopted using a modified accrual basis of accounting (identical to the general government operations mentioned above) which is consistent with how general ledger financial records are maintained throughout the year by the Village administration.

In developing and evaluating the Village's financial and accounting system, consideration is given to the adequacy of internal accounting controls which are designed to provide reasonable, but not absolute, assurance regarding: (a) the safeguarding of assets against loss from unauthorized use or disposition and (b) the reliability of financial records for preparing financial statements and maintaining accountability for assets. The concept of reasonable assurance recognizes that: (a) the cost of a control should not exceed the benefits likely to be derived and (b) the evaluation of costs and benefits requires estimates and judgments by management.

All internal control evaluations occur within the above framework. We believe that the Village's internal accounting controls adequately safeguard assets and provide reasonable assurance of proper recording of financial transactions.

The Village of North Palm Beach maintains budgetary controls through the annual budget public hearing and approval process for GAAP-based budgets. The formal budget approval for each fiscal year is accomplished in a manner compliant with Florida State Statute 200.065, commonly referred to as Truth-in-Millage (TRIM).

The level of budgetary control (that is, the level at which expenditures cannot legally exceed the appropriated amount) is established at the fund level. The Village maintains an encumbrance accounting system as one technique of accomplishing budgetary control. All expenditures, other than personal services, are controlled by a procurement system which encumbers purchase orders against the budget prior to issuance to vendors. All appropriations lapse at year end; however, encumbrances specifically designated to be carried over to the subsequent year are re-appropriated in the following year.

#### **ECONOMIC OUTLOOK**

#### **Property Values**

The Village obtains a major portion of its annual General Fund financial resources (67% in 2022) from ad valorem property taxes. Gross assessed property values increased substantially between the years 2002 through 2006, but slowed significantly in 2007. In years 2008 through 2012, area property values declined in value, in many instances significantly, as a result of the economic downturn. This unprecedented decline in property values was exacerbated by the number of properties in various stages of foreclosure. Both of these real-estate issues have had an adverse impact upon the financial resources of the Village. However, there has been significant residential property investment in the community over the past few years. Both the State and South Florida, in particular, are enjoying resurgence in real estate activity, which has translated into annual gains in market prices for area homes. By comparison, the Village's gross taxable property values increased in 2022 to \$2,630,171,984 or nearly 8.09%, over 2021's valuation.

In 2016, following the completion of a design charrette process in which North Palm Beach residents described their vision for the community's future, the Village adopted the Citizens' Master Plan. It is anticipated that a viable Master Plan that identifies the highest and best use of properties on U.S. 1 and Northlake Boulevard and Alternate A1A will encourage investment in the community that will create an enhanced sense of place, active uses and an increase in Village revenues. Significant initiatives included the creation of a form-based code to encourage redevelopment in the Village's commercial corridors, which was completed in 2020 and has resulted in the submittal of applications and concept plans for the redevelopment of a number of underutilized commercial properties; the study of the US1 Corridor to determine if two of the roadway's six lanes should be repurposed for landscaping and bicycle/pedestrian traffic; and the redesign of the US1 and Prosperity Farms Road Bridges to serve as architectural features signaling the entry into the community.

#### **Investment Revenues**

The Great Recession had a significant impact on Village investment revenues. In the short-term, the Village reacted by modifying its investment strategies by directing investments towards the Treasury market to better protect and ensure the availability of the Village's investment balances. This move proved successful in safeguarding Village investments during this market free fall but impacted the interest/dividend revenues to the Village. The Village, with the assistance of the Village's Audit Committee, adopted a "revised" Investment Policy designed to provide safety and liquidity while maximizing investment return(s). The newly adopted policy provided numerous investment strategies, parameters, and safeguards. The policy additionally provided for 1/12 of the annual operating budget to be deposited in a liquid interest-bearing account so as not to impede operations should other funds be temporarily unavailable. The Audit Committee and staff, along with the Village's Investment Advisor, continue to explore other investment opportunities that will improve yields in future years while still ensuring the safety of our investments.

#### **Personnel Costs**

The Village will continue to face increased financial challenges in the areas of personnel costs for both salaries and benefits. In past years, several retirement plan amendments were implemented by the Village and then followed by significant salary adjustments that magnified the impact and cost of the retirement changes. The impact of these changes as well as the continuous improvement in the financial markets has had a very positive financial impact on both retirement plans.

Due to legislative changes and catastrophic claims losses, the Village has encountered significant increases in annual health insurance costs during the past few years. In 2018, the Village introduced a high deductible insurance plan along with funding health saving accounts to manage growing expenses. The Village continued its focus on Employee Wellness as a means to help control health care costs and improve our opportunity for additional savings from our providers.

The impact of personnel salaries and benefits in the coming years will have a broad and continuing effect on future Village financing and service priorities in the areas of staffing, public services, and public projects. Approximately 55% of the annual budget is allotted for wages and fringe benefits.

#### **INITIATIVES AND FUTURE PROJECTS**

For Fiscal Year 2022-23, the Village Council reiterated its vision to sustain the Village as the "Best Place to Live Under the Sun." As part of that vision, the Council developed the following strategic themes and objectives to guide the Village's financial plan in 2022 that is carried into 2023:

#### **Community Culture and Character**

Preserving and honoring the small-village character, culture and charm of North Palm Beach is a significant consideration of the Village Council in all of its policy decisions. The preservation of the traditional boat and RV storage at Anchorage Park, the effort to manage the bulk and mass of new homes to be consistent with the overall character of the Village and the focus on small events as a means to bring residents together are examples of Council's emphasis on community culture and character.

#### **Community Engagement**

The Village Council strives to build trust and relationships that inspire citizens to become involved in the community through effective communication. To that end, the Village is seeking to continually improve communication with residents and businesses. For example, the Communications Manager initiated a weekly e-newsletter to keep residents apprised of upcoming meetings, policy issues to be discussed by the Village Council, upcoming construction projects and events. The Village also works to "actively listen" to residents' input. One means of accomplishing this has been to hold "open house" meetings to review and receive one-on-one feedback related to redevelopment issues that impact the community.

#### Quality of Life

This strategic goal is intended to ensure that the Village provides unsurpassed amenities and programming, efficient and reliable infrastructure and the preservation of safety and well-being to the community. To accomplish this, the Village will provide safe, clean, well-maintained and dependable infrastructure; offer and maintain top-quality and market-driven amenities and programming; and recognize and capitalize on the community's essential and unique natural assets, especially our waterways.

A greater focus on recreation programming, an increase in maintenance and capital investment in existing infrastructure, pedestrian improvements to the Earman River bridges and plans to improve Lighthouse Drive and development of the Master Utilities Plan to underground overhead utilities are all examples of initiatives taking place this year to address Quality of Life issues.

#### All Neighborhoods as Safe and Desirable Places to Live

The Village Council wants every place in the Village to be a location where we would want our families to live. To accomplish this, public safety has to be excellent, aesthetics must be maintained and promoted and codes have to be maintained that are in keeping with community values and needs. An emphasis on code compliance is a key to achieving this goal. The Citizens' Master Plan Report highlighted this point by pointing to "stressed" neighborhoods and identifying a lack of landscape and home maintenance, faded exterior paint broken shutters and overgrown lawns as indicators. To address those issues, the Village has continued to fund a third Code Compliance Officer and will begin to adjust staffs' schedules to provide coverage on weekends. Code will also work with the Neighborhood Enhancement Team to collaborate with residents in addressing quality of life issues in their neighborhoods.

Another strategy identified in the Citizens' Master Plan Report was the need to establish infill regulations that ensure compatibility in the neighborhood. Residents that participated in the Citizens' Master Plan Report charrette process voiced concerns about the character of new housing in established neighborhoods – specifically the mass of houses being constructed in single family neighborhoods. There were other issues, such as the desire to allow for "granny flats" in the Village, that were identified during the charrette process as well. To address these and similar issues, the Village will initiate a review of its land development regulations related to residential neighborhoods.

#### **People and Organizational Performance**

Through this goal, the Village seeks to ensure that Village services are responsive to the community's needs and are equitably and efficiently delivered. This will be done, in part, by recruiting and retaining qualified staff. This goal is also intended to emphasize financial sustainability and fiscal responsibility through a diversified revenue stream and efficient management of resources.

This year's fiscal plan includes a reduction in the ad valorem tax rate and the introduction of a stormwater fee. The tax rate reduction was intended, in part, to offset the revenue being collected as part of the stormwater fee, which will be directed to planning, maintenance efforts and capital projects associated with managing the volume and quality of stormwater in the Village. This change in the Village's revenue stream also diversifies the source of revenue in accordance with the Village Council's strategic goals.

The Department of Public Works and the Village's Leisure Service departments – Parks & Recreation and Library – have been reorganized and restructured in order to deliver the services the community desires. Public Works has created a series of new leadership positions that replace traditional supervisory position that did not have the same level of technical and leadership expectations as are now being required. With the initial transition to this new structure occurring late in FY 2021, the organizational shift yielded results as service delivery and internal collaboration amongst its employees has greatly improved. Parks & Recreation restructured to include a Superintendent of Parks and two Park Ranger positions that will focus on parks and facilities maintenance, capital projects and park security. This will allow the Director of Leisure Services – which oversees Parks & Recreation and Library Services – to focus on programming and events. These changes, including the addition of two new police officers, were made with the projection of an overall decrease in General Fund personnel costs.

Annexation of adjacent unincorporated areas and implementation of the Citizens' Master Plan Report (adopted in October, 2016), which will encourage mixed use development along the Village's commercial corridors will assist the Village in achieving this strategic goal as well.

Functions at the Country Club continue to be reviewed to ensure that revenue is generated to finance debt, cover operating and maintenance costs and begin funding future improvements. The first contribution to a Renewal & Replacement (R&R) Fund, which will be used to finance the repair and replacement of capital assets at the clubhouse, will be made this fiscal year. Additionally, because of continued operational changes at the tennis center and the pool, it is anticipated that the financial obligations of the General Fund to those functions will be reduced even though they will continue to be accessible to all Village residents.

#### **Economic Vitality**

The Village Council is working to encourage commercial services and retail offerings that complement our community's requirements and expectations. The Citizens' Master Plan Report served as the springboard for the effort to draft and adopt new regulations that will breathe life in our commercial districts, create a more sustainable financial future for the community and enhance the small-town living that makes North Palm Beach a special place to live. To implement the Master Plan, the Village with a reviewed and rewrote the Comprehensive Plan and Land Development regulations to facilitate the development process.

The new commercial code has resulted in significant interest in the Village from developers. Village staff anticipates the consideration of at least one significant development application on US1 in the upcoming year. Projects will be reviewed to ensure that they meet the objectives of the Master Plan, the Comprehensive Plan and the Land Development regulations.

As part of this effort, the Village's Business Advisory Board will be working to engage existing businesses to determine their needs in order to assist in the revitalization of our commercial corridors.

continued on next page

#### OTHER INFORMATION

#### **Independent Audit**

Article 11, Section 2.18 of the Village Charter requires an annual audit of the books of account, financial records and transactions of all administrative departments of the Village by independent, certified public accountants selected by the Village Council. To substantiate that this requirement has been met, the independent auditor's report is included in this report.

#### **Awards**

The Government Finance Officers Association of the United States and Canada (GFOA) awarded a *Certificate of Achievement of Excellence in Financial Reporting* to the Village of North Palm Beach for its Annual Comprehensive Financial Report for the fiscal year ended September 30, 2021. The Village has received this award since 1988. The Certificate of Achievement is a prestigious national award, recognizing conformance with the highest standards for preparation of state and local government financial reports. In order to be awarded a Certificate of Achievement, the governmental unit must publish an easily readable and efficiently organized Annual Report. This report satisfied both GAAP and applicable legal requirements.

A Certificate of Achievement is valid for a period of one year only. We expect our current Annual Report will meet the Certificate of Achievement Program's requirements and we are submitting it to the GFOA to determine its eligibility for another certificate.

The GFOA also presented a *Distinguished Budget Presentation Award* to the Village for its annual budget for the fiscal year beginning October 1, 2021. The Village has received this award since 2010. The Distinguished Budget Presentation Award is a prestigious national award that recognizes conformance with the highest principles of governmental budgeting. In order to qualify for the Distinguished Budget Presentation Award, a governmental unit must publish a budget document that meets program criteria as a policy document, as an operations guide, as a financial plan, and as a communication device.

#### **Acknowledgements**

The preparation of this report would not have been possible without the efficient and dedicated services from the entire staff of the Finance Department.

We would like to thank the Mayor and Council for their unfailing support for maintaining the highest standards of professionalism in the management of the Village of North Palm Beach's finances.

Respectfully submitted,

Charles Huff
Village Manager

#### PRINCIPAL VILLAGE OFFICIALS

#### **SEPTEMBER 30, 2022**

<u>Title</u> <u>Name</u>

Mayor Deborah Searcy

Vice Mayor David Norris

President Pro Tem Susan Bickel

Council Member Darryl Aubrey

Council Member Mark Mullinix

Village Manager Charles Huff

Director of Finance Samia Janjua

Village Clerk Jessica Green

## Village of North Palm Beach Organizational Structure





## Government Finance Officers Association

Certificate of Achievement for Excellence in Financial Reporting

Presented to

## Village of North Palm Beach Florida

For its Annual Comprehensive Financial Report for the Fiscal Year Ended

**September 30, 2021** 

Chuitophe P. Morrill Executive Director/CEO





## NOWLEN, HOLT & MINER, P.A.

CERTIFIED PUBLIC ACCOUNTANTS

WEST PALM BEACH OFFICE NORTHIBRIDGE CENTRE 515 N. FLAGLER DRIVE, SUITE 1700 POST OFFICE BOX 347 WEST PALM BEACH, FLORIDA 33402-0347 TELEPHONE (561) 659-3060 FAX (561) 835-0628 WWW.NHMCPA.COM EVERETT B. NOWLEN (1930-1984), CPA
EDWARD T. HOLT, CPA
WILLIAM B. MINER, RETIRED
ROBERT W. HENDRIX, JR., CPA
JANET R. BARICEVICH, RETIRED, CPA
TERRY L. MORTON, JR., CPA
N. RONALD BENNETT, CVA, ABV, CFF, CPA
ALEXIA G. VARGA, CFE, CPA
EDWARD T. HOLT, JR., PFS, CPA
BRIAN J. BRESCIA, CFP®, CPA

MARK J. BYMASTER, CFE, CPA RYAN M. SHORE, CFP®, CPA WEI PAN, CPA WILLIAM C. KISKER, CPA RICHARD E. BOTTS, CPA

#### INDEPENDENT AUDITOR'S REPORT

BELLE GLADE OFFICE 333 S.E. 2nd STREET POST OFFICE BOX 338 BELLE GLADE, FLORIDA 33430-0338 TELEPHONE (561) 996-5612 FAX (561) 996-6248

The Honorable Mayor and Members of the Village Council The Village of North Palm Beach, Florida

#### Report on the Audit of the Financial Statements

#### **Opinions**

We have audited the accompanying financial statements of the governmental activities, the business-type activities, each major fund, and the aggregate remaining fund information of the Village of North Palm Beach, Florida as of and for the year ended September 30, 2022, and the related notes to the financial statements, which collectively comprise the Village of North Palm Beach, Florida's basic financial statements as listed in the table of contents.

In our opinion, the financial statements referred to above present fairly, in all material respects, the respective financial position of the governmental activities, the business-type activities, each major fund, and the aggregate remaining fund information of the Village of North Palm Beach, Florida, as of September 30, 2022, and the respective changes in financial position and, where applicable, cash flows thereof for the year then ended in accordance with accounting principles generally accepted in the United States of America.

#### **Basis for Opinions**

We conducted our audit in accordance with auditing standards generally accepted in the United States of America and the standards applicable to financial audits contained in *Government Auditing Standards*, issued by the Comptroller General of the United States. Our responsibilities under those standards are further described in the Auditor's Responsibilities for the Audit of the Financial Statements section of our report. We are required to be independent of the Village of North Palm Beach, Florida and to meet our other ethical responsibilities, in accordance with the relevant ethical requirements relating to our audit. We believe that the audit evidence we have obtained is sufficient and appropriate to provide a basis for our audit opinions.

#### Change in Accounting Principle

As described in Note 7 to the financial statements, Village of North Palm Beach, Florida implemented Governmental Accounting Standards Board (GASB) Statement No. 87, *Leases*, during the year ended September 30, 2022. Application of this new standard to October 1, 2021, the earliest year presented, was insignificant. Our opinion is not modified with respect to this matter.

#### Responsibilities of Management for the Financial Statements

Management is responsible for the preparation and fair presentation of the financial statements in accordance with accounting principles generally accepted in the United States of America; and for the design, implementation, and maintenance of internal control relevant to the preparation and fair presentation of financial statements that are free from material misstatement, whether due to fraud or error.

In preparing the financial statements, management is required to evaluate whether there are conditions or events, considered in the aggregate, that raise substantial doubt about the Village of North Palm Beach, Florida's ability to continue as a going concern for twelve months beyond the financial statement date, including any currently known information that may raise substantial doubt shortly thereafter.

#### Auditor's Responsibilities for the Audit of the Financial Statements

Our objectives are to obtain reasonable assurance about whether the financial statements as a whole are free from material misstatement, whether due to fraud or error, and to issue an auditor's report that includes our opinions. Reasonable assurance is a high level of assurance but is not absolute assurance and therefore is not a guarantee that an audit conducted in accordance with generally accepted auditing standards and *Government Auditing Standards* will always detect a material misstatement when it exists. The risk of not detecting a material misstatement resulting from fraud is higher than for one resulting from error, as fraud may involve collusion, forgery, intentional omissions, misrepresentations, or the override of internal control. Misstatements are considered material if there is a substantial likelihood that, individually or in the aggregate, they would influence the judgment made by a reasonable user based on the financial statements.

In performing an audit in accordance with generally accepted auditing standards and *Government Auditing Standards*, we:

- Exercise professional judgment and maintain professional skepticism throughout the audit.
- Identify and assess the risks of material misstatement of the financial statements, whether due to fraud or error, and design and perform audit procedures responsive to those risks. Such procedures include examining, on a test basis, evidence regarding the amounts and disclosures in the financial statements.

- Obtain an understanding of internal control relevant to the audit in order to design audit procedures that are appropriate in the circumstances, but not for the purpose of expressing an opinion on the effectiveness of the Village of North Palm Beach, Florida's internal control. Accordingly, no such opinion is expressed.
- Evaluate the appropriateness of accounting policies used and the reasonableness of significant accounting estimates made by management, as well as evaluate the overall presentation of the financial statements.
- Conclude whether, in our judgment, there are conditions or events, considered in the aggregate, that raise substantial doubt about the Village of North Palm Beach, Florida's ability to continue as a going concern for a reasonable period of time.

We are required to communicate with those charged with governance regarding, among other matters, the planned scope and timing of the audit, significant audit findings, and certain internal control-related matters that we identified during the audit.

#### Required Supplementary Information

Accounting principles generally accepted in the United States of America require that the Management's Discussion and Analysis on pages 5 through 14, Pension and Other Postemployment Benefit trend information on pages 84 through 90, and budgetary comparison information on pages 91 through 92 be presented to supplement the basic financial statements. Such information is the responsibility of management and, although not a part of the basic financial statements, is required by the Governmental Accounting Standards Board who considers it to be an essential part of financial reporting for placing the basic financial statements in an appropriate operational, economic, or historical context. We have applied certain limited procedures to the required supplementary information in accordance with auditing standards generally accepted in the United States of America, which consisted of inquiries of management about the methods of preparing the information and comparing the information for consistency with management's responses to our inquiries, the basic financial statements, and other knowledge we obtained during our audit of the basic financial statements. We do not express an opinion or provide any assurance on the information because the limited procedures do not provide us with sufficient evidence to express an opinion or provide any assurance.

#### Supplementary Information

Our audit was conducted for the purpose of forming opinions on the financial statements that collectively comprise the Village of North Palm Beach, Florida's basic financial statements. The accompanying other supplementary information are presented for purposes of additional analysis and are not a required part of the basic financial statements. Such information is the responsibility of management and was derived from and relates directly to the underlying accounting and other records used to prepare the basic financial statements. The information has been subjected to the auditing procedures applied in the audit of the basic financial statements and certain additional procedures, including comparing and reconciling such information directly to the underlying accounting and other records used to prepare the basic financial statements or to the basic financial statements themselves, and other additional procedures in accordance with

auditing standards generally accepted in the United States of America. In our opinion, the other supplementary information are fairly stated, in all material respects, in relation to the basic financial statements as a whole.

### Other Information

Management is responsible for the other information included in the annual report. The other information comprises the introductory section and the statistical section but does not include the basic financial statements and our auditor's report thereon. Our opinions on the basic financial statements do not cover the other information, and we do not express an opinion or any form of assurance thereon.

In connection with our audit of the basic financial statements, our responsibility is to read the other information and consider whether a material inconsistency exists between the other information and the basic financial statements, or the other information otherwise appears to be materially misstated. If, based on the work performed, we conclude that an uncorrected material misstatement of the other information exists, we are required to describe it in our report.

#### Other Reporting Required by Government Auditing Standards

In accordance with Government Auditing Standards, we have also issued our report dated March 7, 2023, on our consideration of the Village of North Palm Beach, Florida's internal control over financial reporting and on our tests of its compliance with certain provisions of laws, regulations, contracts, and grant agreements and other matters. The purpose of that report is solely to describe the scope of our testing of internal control over financial reporting and compliance and the results of that testing, and not to provide an opinion on the effectiveness of the Village of North Palm Beach, Florida's internal control over financial reporting or on compliance. That report is an integral part of an audit performed in accordance with *Government Auditing Standards* in considering Village of North Palm Beach, Florida's internal control over financial reporting and compliance.

Nowlen, Holt 4 Mines, P.A.

West Palm Beach, Florida March 7, 2023

#### MANAGEMENT'S DISCUSSION AND ANALYSIS

The Village of North Palm Beach, Florida's (Village) Administration offers readers of the Village's financial statements this narrative overview and analysis of the financial activities of the Village for the fiscal year ended September 30, 2022. Please read it in conjunction with the accompanying transmittal letter beginning on page i, and the accompanying basic financial statements.

#### TABLE 1 FINANCIAL HIGHLIGHTS (in millions)

_	September 30,		Increase/	Statemer
	2022	2021	(Decrease)	Page #
Total net position	\$45.64	\$33.68	\$11.96	15
Unrestricted net position available for future use	\$16.10	\$7.48	\$8.62	15
Governmental net position	\$40.78	\$30.41	\$10.37	15
Total revenues from all sources	\$43.74	\$34.68	\$9.06	16
Governmental revenues	\$36.41	\$28.78	\$7.63	16
Total cost of all Village programs	\$31.83	\$30.89	\$0.94	16
Governmental transfers to Business-type	\$0.76	\$3.53	(\$2.77)	16
Governmental revenues over (under) expenses	\$10.50	\$0.31	\$10.19	17
Proprietary revenues over (under) expenses	\$1.45	\$3.49	(\$2.04)	23
General fund revenues over (under) expenditures	\$1.29	\$1.59	(\$0.30)	20
General fund unassigned fund balance	\$13.65	\$13.89	(\$0.24)	18
As a percent of general fund expenditures	50.58%	53.71%	-3.13%	
Change in total long-term debt for the Village	(\$0.06)	\$0.23	(\$0.29)	

#### USING THIS ANNUAL REPORT

This annual report consists of a series of financial statements. The three components of the financial statements are: (1) Government-wide financial statements that include the Statement of Net Position and the Statement of Activities. These statements provide information about the activities of the Village as a whole. (2) Fund financial statements tell how these services were financed in the short term, as well as what remains for future spending. Fund financial statements also report the Village's operations in more detail than the government-wide statements by providing information about the Village's most significant funds. (3) Notes to the basic financial statements expand upon information reported in the government-wide and governmental fund statements.

#### REPORTING ON THE VILLAGE AS A WHOLE

#### **Statement of Net Position and the Statement of Activities (Government-wide)**

A frequently asked question regarding the Village's financial health is whether the year's activities contributed positively to the overall financial well-being. The Statement of Net Position and the Statement of Activities report information about the Village as a whole and about its activities in a way that helps answer this question. These statements include all assets, deferred outflows of resources, liabilities and deferred inflows of resources using the *accrual basis of accounting*, which is similar to the accounting used by most private-sector companies. All of the current year's revenues and expenses are taken into account, regardless of when cash is received or paid.

These two statements report the Village's net position and changes therein. Net position, the difference between assets plus deferred outflows of resources and liabilities plus deferred inflows of resources, is one way to measure the Village's financial health, or financial position. Over time, increases or decreases in net position are an indicator of whether the financial health is improving or deteriorating.

The Statement of Net Position and the Statement of Activities present information about the following:

- Governmental activities All of the Village's basic services are considered to be governmental
  activities, including general government, community development, public safety, public services,
  library, and recreation. Property taxes, sales taxes, utility taxes, and franchise fees finance most of
  these activities.
- Proprietary activities/Business-type activities The Village charges a fee to customers to cover all
  or most of the cost of the services provided. The Village's Country Club Fund and the Stormwater
  Utility Fund is reported in this category.

#### REPORTING THE VILLAGE'S MOST SIGNIFICANT FUNDS

#### **Fund Financial Statements**

The fund financial statements provide detailed information about the most significant funds - not the Village as a whole. Some funds are required to be established by State law. However, management establishes other funds, which aid in the management of money for particular purposes or meet legal responsibilities associated with the usage of certain taxes, grants, and other money. The Village's three types of funds - governmental, proprietary, and fiduciary - use different accounting approaches as explained below.

#### Governmental Funds

Most of the Village's basic services are reported in governmental funds. Governmental funds focus on how resources flow in and out, with balances available for spending remaining at year-end. These funds are reported using an accounting method called the modified accrual accounting method, which measures cash and all other financial assets that can be converted to cash readily. The governmental fund statements provide a detailed short-term view of the Village's general government operations and the basic services it provides. Governmental fund information shows whether there are more or fewer financial resources that can be spent in the near future to finance the Village's programs.

The Village maintains eight individual governmental funds: the General Fund, one Capital Projects Fund, and six Special Revenue Funds. Information is presented separately in the governmental fund balance sheet and in the governmental fund statement of revenues, expenditures, and changes in fund balance for the General Fund, the Infrastructure Surtax Fund, and the American Rescue Plan Act (ARPA) Fund all of which are considered *major funds* (generally accepted accounting principles define a fund as major based on that fund's size relative to the other funds of the government; a fund may also be reported as major if the government's officials believe that fund is particularly important to financial statement users). The remaining funds are considered *non-major funds*, and data from these governmental funds is combined into a single column for an aggregated presentation. The basic governmental fund financial statements can be found on pages 18-21 of this report.

#### Proprietary Funds

Proprietary funds report any activity for which the costs of providing goods and services to the general public on a continuing basis are primarily financed or recovered through user charges. These funds are reported in the same way that all activities are reported in the Statement of Net Position and the Statement of Activities. This is similar to that found in the private sector and provides a periodic measurement of net income.

Proprietary activities are accounted for in enterprise funds for the Country Club and Stormwater operations. The Country Club fund was the only major enterprise fund for the year ended September 30, 2022. The basic proprietary fund financial statements can be found on pages 22-24 of this report.

#### · Fiduciary Funds

Fiduciary funds are used to account for resources held for the benefit of parties outside the government. The funds in this category are the Village's Pension Trust Funds and Custodial Funds. Fiduciary funds are not reflected in the government-wide financial statement because the resources of those funds are not available to support the Village's own programs. The accounting used for fiduciary funds is much like that used for proprietary funds. The basic fiduciary fund financial statements can be found on pages 25-26 of this report.

#### **GOVERNMENT-WIDE FINANCIAL ANALYSIS**

As noted earlier, net position may serve over time as a useful indicator of a government's financial position. In the case of the Village, the net position was \$45.64 million at the close of the most recent fiscal year.

A significant portion of the Village's net position (57.43%) reflects its investment in capital assets (e.g., land, buildings, machinery, and equipment), less any related debt still outstanding, which was used to acquire those assets. The Village uses these capital assets to provide services to citizens; consequently, these assets are not available for future spending.

Table 2
Village of North Palm Beach
Net Position
(In Thousands)

	Governmental		Busine	ess-type		
	Acti	vities	Acti	vities	To	otal
	2022	2021	2022	2021	2022	2021
Assets:						
Current and other assets	\$ 32,630	\$ 23,498	\$ 497	\$ (1,258)	\$ 33,127	\$ 22,240
Capital assets	34,599	33,341	6,917	6,811	41,516	40,152
Total assets	67,229	56,839	7,414	5,553	74,643	62,392
Deferred outflows of resources:	2,312	3,433	2	8	2,314	3,441
Liabilities:						
Current liabilities	957	4,284	1,372	1,183	2,329	5,467
Long-term liabilities	16,413	21,703	1,022	1,039	17,435	22,742
Total liabilities	17,370	25,987	2,394	2,222	19,764	28,209
Deferred inflows of resources:	11,262	3,878	294	64	11,556	3,942
Net positon:						
Net investement in capital assets	20,231	18,910	5,976	5,874	26,207	24,784
Restricted	3,331	1,419			3,331	1,419
Unrestricted	17,347	10,078	(1,248)	(2,599)	16,099	7,479
Total net position	\$ 40,909	\$ 30,407	\$ 4,728	\$ 3,275	\$ 45,637	\$ 33,682

#### **Governmental Activities**

The cost of all governmental activities this year was \$25.14 million. As shown on Table 3, Changes in Net Position, grants and those who directly benefited from the programs paid for \$11.09 million of this cost and \$14.06 million was financed through general revenues. Governmental activities increased the Village's net position by \$10.50 million, thereby accounting for 88% of the total increase in the net position of the Village.

Additional detail is shown in Table 3, which follows on the subsequent page.

Table 3
Village of North Palm Beach
Changes in Net Position
(In Thousands)
antal Business-type

	Governmental		Busine	ess-type		
	Ac	tivities	Act	ivities	To	tal
	2022	2021	2022	2021	2022	2021
Revenues:						
Program revenues:						
Charges for services	\$ 3,945	\$ 3,506	\$ 7,313	\$ 5,903	\$ 11,258	\$ 9,409
Operating grants and contributions	7,110	602			7,110	602
Capital grants and contributions	31	22	50		81	22
General revenues:						
Property taxes	17,833	17,629			17,833	17,629
Local option gas taxes	297	283			297	283
Local option infrastructure surtax	1,229	1,012			1,229	1,012
Utility service taxes	2,727	2,539			2,727	2,539
Sales and use taxes	1,869	1,548			1,869	1,548
Franchise taxes	1,492	1,354			1,492	1,354
Investment earnings	(249)	81	18	1	(231)	82
Miscellaneous	93	181			93	181
Gain on asset disposals	29	21			29	21
Total revenues	36,406	28,778	7,381	5,904	43,787	34,682
Expenses:						
Program expenses:						
General Government	3,566	3,819			3,566	3,819
Public Safety	10,900	11,260			10,900	11,260
Public Works	5,359	5,417			5,359	5,417
Community Development	1,406	1,262			1,406	1,262
Leisure Services	3,441	2,706			3,441	2,706
Interest on long-term debt	471	478			471	478
Country Club			6,566	5,942	6,566	5,942
Stormwater			123		123	
Total expenses	25,143	24,942	6,689	5,942	31,832	30,884
Transfers	(761)	(3,528)	761	3,528		
Increase (decrease) in net position	10,502	308	1,453	3,490	11,955	3,798
Net position - beginning of year	30,407	30,099	3,275	(215)	33,682	29,884
Net position - end of year	\$ 40,909	\$ 30,407	\$ 4,728	\$ 3,275	\$ 45,637	\$ 33,682

The Village's programs include General Government, Public Safety, Public Works, Community Development & Planning, and Leisure Services. Each program's net cost (total cost, less revenues generated by the activities) is presented below. The net cost shows the extent to which the Village's general taxes support each of the Village's programs.

Table 4
Village of North Palm Beach
Cost of services
(In Thousands)

	2022					20	21		
	Total Cost		N	let Cost	To	tal Cost	N	let Cost	
	of Services		of	Services	of	Services	of	of Services	
General government	\$	3,566	\$	(3,285)	\$	3,819	\$	(3,368)	
Public safety		10,900		(3,310)		11,260		(10,397)	
Public works		5,359		(4,891)		5,417		(4,952)	
Community development		1,406		733		1,262		694	
Leisure services		3,441		(2,834)		2,706		(2,311)	
Interest on long-term debt		471		(471)		478		(478)	
	\$	25,143	\$	(14,058)	\$	24,942	\$	(20,812)	

At the end of the current year, as compared to the prior year, the total cost of services increased by \$0.20 million. This increase is primarily due to the increase in program expense for Leisure Services.

#### **Business-Type Activities**

At the end of the current year, as compared to the prior year, Charges for Services (revenues) for the Business-type activities increased by \$1.41 million and expenses increased by \$0.75 million. Net position of the Proprietary Funds at September 30, 2022, was \$4.73 million. Net position increased by \$1.45 million. This increase is primarily due to the increase in golf activity in the Country Club and the implementation of the Non-Ad Valorem assessment in the Stormwater Utility Fund.

#### FINANCIAL ANALYSIS OF THE VILLAGE'S FUNDS

As noted earlier, the Village uses fund accounting to ensure and demonstrate compliance with finance-related legal requirements.

#### **Governmental Funds**

The focus of the Village's governmental funds is to provide information on near-term inflows, outflows, and balances of spendable resources. Such information is useful in assessing the Village's financing requirements. In particular, unrestricted (unassigned/assigned) fund balance may serve as a useful measure of a government's net resources available for spending at the end of the fiscal year.

At the end of the current fiscal year, the combined fund balance for all Governmental Funds was \$26.56 million, a \$7.39 million increase from the 2021 fund balance of \$19.17 million. Approximately 89% of the combined ending fund balance (\$23.52 million) constitutes unrestricted (unassigned/assigned) fund balance, which is available for spending at the government's discretion. The remainder of fund balance (\$3.04 million) is restricted (non-spendable/restricted) to indicate that it is not available for new spending because it has already been committed for a variety of other restricted purposes.

#### **General Fund**

The General Fund is the chief operating fund of the Village. At the end of the current fiscal year, unassigned fund balance of the General Fund was \$13.65 million while the General Fund total fund balance was \$16.04 million. As a measure of the General Fund's liquidity, it may be useful to compare both unassigned fund balance and total fund balance to total fund expenditures. Unassigned fund balance is 51% of total general fund expenditures, while total fund balance represents 59% of that same amount.

The general fund unassigned fund balance (\$13.65 million) represents a decrease of \$0.24 million from the 2021 unassigned general fund balance of \$13.89 million. The decrease is primarily due to the use of General Fund Unassigned Fund Balance to finance the following capital improvements and equipment acquisitions:

- Public Safety Uninterruptible Power Supply (UPS) System (\$90,000)
- · Cardiac Monitors and Power Stretchers (\$240,000)
- Anchorage Park Playground (\$125,000)
- Air Handlers/Chiller Replacement (\$440,000)
- Work Order Software for Public Works (\$100,000)
- Front-Load Solid Waste Vehicle (\$330,000)
- Lighthouse Traffic Calming/Bridge Design (\$115,000)
- East Alleyway Resurfacing & Wall Replacement and/or Anchorage Park Dry Storage (\$560,000)

#### **General Fund Budgetary Highlights**

Differences between the original budget and the final amended budget were \$3,692,845 and can be briefly summarized as follows:

- Vehicle Leases (\$1,215,113)
- Prior Year Open Purchase Order Carryover (\$477,732)
- Transfer to Capital Projects Fund (\$2,000,000)

#### **General Fund Budget Analysis**

As shown on pages 93-95 of this report, in the Schedule of Departmental Expenditures – Budget and Actual, there was an overall favorable budget to actual cost variance of \$0.29 million in General Fund Departmental Expenditures. This is primarily a result of several unfinished projects at fiscal year-end that were carried over into the following fiscal year (\$0.48 million).

#### American Rescue Plan Act (ARPA) Fund

The Village's American Rescue Plan Act (ARPA) Fund is used to account for federal funds received in accordance with the American Rescue Plan Act. As part of the federal response to the COVID-19 pandemic, the American Rescue Plan Act provides more than \$130 billion in direct, flexible aid to local governments. This influx of dollars provides a unique opportunity for local governments to address financial issues resulting from the pandemic and strategically invest in the future. The Village received a total of \$6.57 million in federal funding and, in accordance with the program's guidelines for revenue replacement, has allocated those funds to general government services to continue uninterrupted service levels and facility maintenance, including but not limited to law enforcement, public works, community services, recreation and customer service. Appropriations in this fund remain open and carry over to succeeding years until planned expenditures are made, or until they are amended or cancelled. At the end of the current fiscal year, the total fund balance was \$6.59 million.

#### **Infrastructure Surtax Fund**

The Village's Infrastructure Surtax Fund is used to account for surtax proceeds. On November 8, 2016 PBC voters approved a one-cent sales surtax, raising the sales tax from 6% to 7% effective January 1, 2017. The surtax will sunset on December 31, 2026. The use of surtax proceeds is restricted to, among other things, the financing, planning and construction of infrastructure. Appropriations in this fund remain open and carry over to succeeding years until planned expenditures are made, or until they are amended or cancelled. At the end of the current fiscal year, the total fund balance was \$1.02 million.

#### **Proprietary Funds**

Proprietary funds provide the same type of information found in the government-wide financial statements, but in more detail. As mentioned earlier, the major proprietary fund for the Village is the Country Club Fund. At the end of the current fiscal year, the unrestricted net position for the Country Club was (\$1.63) million while the Country Club total net position was \$4.01 million.

#### CAPITAL ASSET AND DEBT ADMINISTRATION

#### **Capital Assets**

The capital assets of the Village are those assets that are used in the performance of Village functions. Capital assets include equipment, buildings, land, and park facilities etc. The Village has elected to retroactively apply the capitalization requirements of GASB Statement No 34 to major general infrastructure assets acquired in fiscal years ending after June 30, 1980, or that were significantly reconstructed or improved during that multiyear period.

The Village's investment in capital assets for its governmental and business-type activities as of September 30, 2022 and 2021 amounts to \$41.52 million and \$40.15 million, respectively (net of accumulated depreciation).

Table 5
Village of North Palm Beach
Capital Assets
(In Thousands)

Governmental		Busine	ess-type			
Acti	Activities		vities	Total		
2022 2021		2022 2021		2022	2021	
\$ 2,056	\$ 2,056	\$ 1,051	\$ 1,051	\$ 3,107	\$ 3,107	
2,879	1,533	192	52	3,071	1,585	
39,035	42,765	12,074	11,480	51,109	54,245	
10,558	9,966	980	398	11,538	10,364	
54,528	56,320	14,297	12,981	68,825	69,301	
(19,929)	(22,979)	(7,380)	(6,170)	(27,309)	(29,149)	
\$ 34,599	\$ 33,341	\$ 6,917	\$ 6,811	\$ 41,516	\$ 40,152	
	Acti 2022  \$ 2,056 2,879 39,035 10,558 54,528 (19,929)	Activities  2022 2021  \$ 2,056 \$ 2,056     2,879    1,533     39,035    42,765     10,558    9,966     54,528    56,320     (19,929) (22,979)	Activities         Activities           2022         2021           \$ 2,056         \$ 2,056         \$ 1,051           2,879         1,533         192           39,035         42,765         12,074           10,558         9,966         980           54,528         56,320         14,297           (19,929)         (22,979)         (7,380)	Activities         Activities           2022         2021         2022         2021           \$ 2,056         \$ 2,056         \$ 1,051         \$ 1,051           2,879         1,533         192         52           39,035         42,765         12,074         11,480           10,558         9,966         980         398           54,528         56,320         14,297         12,981           (19,929)         (22,979)         (7,380)         (6,170)	Activities         Activities         To           2022         2021         2022         2021         2022           \$ 2,056         \$ 2,056         \$ 1,051         \$ 1,051         \$ 3,107           2,879         1,533         192         52         3,071           39,035         42,765         12,074         11,480         51,109           10,558         9,966         980         398         11,538           54,528         56,320         14,297         12,981         68,825           (19,929)         (22,979)         (7,380)         (6,170)         (27,309)	

Additional information on the Village's capital assets can be found in Note 5 on pages 48 through 50 of this report.

#### **Debt**

Currently, the Village uses debt financing on an as-needed basis each year. At the end of the current fiscal year, the Village had total long-term debt of \$15.31 million; \$14.37 million in the governmental activities and \$0.94 million in business-type activities. None of the Village's long-term debt comprises debt backed by the full faith and credit of the government.

Table 6 Village of North Palm Beach Outstanding Debt (In Thousands)

	Govern	nmental		Busine	ess-ty	pe			
	Activities			Acti	vities	<b>,</b>	To	otal	
	2022	2021	2022		2	2021	2022	2021	
Loans payable	\$ 10,915	\$ 11,815	\$	573	\$	936	\$ 11,488	\$ 12,751	
Financing contracts	3,453	2,616					3,453	2,616	
Total	\$ 14,368	\$ 14,431	\$	573	\$	936	\$ 14,941	\$ 15,367	

Additional information on the Village's debt can be found in Note 6 on pages 50 through 54 of this report.

#### NEXT YEAR'S BUDGET AND ECONOMIC FACTORS

The Village's Unassigned Fund Balance is viewed by the Administration as a measurement of Village financial stability. Unassigned general fund balance decreased to \$13.65 million during the current 2022 fiscal year. The decrease is primarily due to the increase in transfers to the Capital Projects Fund for additional capital investment.

The FY 2022/23 Budget reflects continued improvement to citizen services, public safety, and public facility maintenance while emphasizing improved community appearance and financial stability. Most importantly, the budget provides necessary resources for the Village of North Palm Beach to maintain and further improve services to our residents without increasing the millage rate and without having to use the General Fund Unassigned Fund Balance. The Village's operating millage rate was decreased to \$7.00 mils.

The Village's financial plan represents an aggressive approach to adequately maintain infrastructure and address gaps in the organization in order to deliver services to the community. While the budget allocates resources to improve the Village's ability to address service and maintenance demands annually, there are also significant capital investments to be made that will be unique to the upcoming fiscal year. Improvement of the dry storage area in Anchorage Park and providing funding to Palm Beach County to incorporate aesthetic features and pedestrian amenities into their design of the Prosperity Farms Road Bridge Replacement Project are unique investments for the upcoming year.

These upcoming investments will result in increased expenditures; however, increasing property valuations and continued state and national economic growth will blunt the impact of these projects to the annual financial plan.

#### CONTACTING THE VILLAGE'S FINANCIAL MANAGEMENT

This financial report is designed to provide our citizens, taxpayers, customers, investors, and creditors with a general overview of the Village's finances and to show the Village's accountability for the money it receives. If you have questions about this report or need additional financial information, contact the Village's Finance Department, at the Village of North Palm Beach, 501 U.S. Highway 1, North Palm Beach, Florida 33408.

## THIS PAGE INTENTIONALLY LEFT BLANK





## THE VILLAGE OF NORTH PALM BEACH, FLORIDA Statement of Net Position September 30, 2022

	G	Governmental Activities		isiness-type Activities	 Total
Assets					
Cash and cash equivalents	\$	10,219,710	\$	1,806,360	\$ 12,026,070
Investments		14,544,757			14,544,757
Accounts receivable		405,444		72,513	477,957
Lease - receivable current portion		68,427		93,835	162,262
Accrued interest		23,951			23,951
Inventories		112,352		120,424	232,776
Prepaids		27,251		21,360	48,611
Due from other governments		404,753			404,753
Internal balances		1,772,091		(1,772,091)	
Non-current assets				, , , ,	
Lease - receivable		2,923,328		154,444	3,077,772
Net pension asset		2,127,977		- ,	2,127,977
Capital assets:		_,,,			_,,
Nondepreciable		4,934,837		1,242,957	6,177,794
Depreciable (net of depreciation)		29,664,614		5,673,820	35,338,434
Total assets		67,229,492		7,413,622	 74.643.114
1044 455045		01,227,472		7,413,022	 74,043,114
Deferred outflows of resources		40.000		40.50	
Other postemployment benefits related items		48,282		1,959	50,241
Pension related items		2,264,301			 2,264,301
Total deferred outflows of resources		2,312,583		1,959	 2,314,542
Liabilities					
Accounts payable		452,773		175,172	627,945
Deposits				84,791	84,791
Accrued liabilities		206,755			206,755
Unearned revenue		143,351		1,111,276	1,254,627
Accrued interest payable		154,571		, , ,	154,571
Noncurrent liabilities:		,,,,,,,,,,,,,,,,,,,,,,,,,,,,,,,,,,,,,,,			- ,
Due within one year		2,639,041		574,907	3,213,948
Due in more than one year		13,774,030		447,475	14,221,505
Total liabilities		17,370,521		2,393,621	19,764,142
Deferred inflows of resources					
Deferred inflows of resources  Deferred revenue		226 025			226 025
		226,925 2,913,026		245 255	226,925
Leases				245,255	3,158,281
Other postemployment benefits related items		1,649,095		48,912	1,698,007
Pension related items  Total deferred inflows of resources		6,473,142 11,262,188		294,167	 6,473,142
		, , , , , , ,			,,
Net position					
Net investment in capital assets		20,231,457		5,976,057	26,207,514
Restricted for:					
Pension benefits		2,127,977			2,127,977
Recreation		26,857			26,857
Infrastructure		1,022,545			1,022,545
Library		48,088			48,088
Other purposes		105,803			105,803
Unrestricted		17,346,639		(1,248,264)	 16,098,375
Total net position	\$	40,909,366	\$	4,727,793	\$ 45,637,159

## Statement of Activities For the Year Ended September 30, 2022

Functions/Programs		Expenses	Charges for Services	
Government:				
Governmental activities				
General government	\$	3,565,793	\$	200,020
Public safety		10,899,752		597,258
Public works	5,359,535			464,084
Community development and planning	1,406,266			2,139,067
Leisure services		3,441,248		544,283
Interest expense		470,896		
Total governmental activities		25,143,490		3,944,712
Business-type activities - country club		6,566,206		6,833,669
Business-type activities - stormwater		123,196		479,459
Total business-type activities		6,689,402		7,313,128
Total government	\$	31,832,892	\$	11,257,840

		m Revenues	Net (Expense) Revenue and					
	<b>Operating</b>	Capital				in Net Positi	on	
	rants and ntributions	Grants and Contributions	G	overnmental Activities		siness-type Activities		Total
	iiti ibutiolis	Contributions		Activities		cuviues		Total
\$	80,505	\$	\$	(3,285,268)	\$		\$	(3,285,268)
	6,992,667			(3,309,827)				(3,309,827)
	4,521			(4,890,930)				(4,890,930)
				732,801				732,801
	32,247	30,817		(2,833,901)				(2,833,901)
	7 100 010	20.015		(470,896)				(470,896)
	7,109,940	30,817		(14,058,021)				(14,058,021)
		50,000				317,463		317,463
						356,263		356,263
		50,000				673,726		673,726
\$	7,109,940	\$ 80,817		(14,058,021)		673,726		(13,384,295)
Gen	eral Revenue	es:						
Та	axes:							
	Property taxes	S		17,833,603				17,833,603
	Local option g	gas taxes		297,106				297,106
		infrastructure surtax		1,228,691				1,228,691
	Utility service			2,726,954				2,726,954
	Franchise tax			1,492,336				1,492,336
	Sales and use			1,868,788				1,868,788
		me - unrestricted		(248,726)		17,995		(230,731)
	iscellaneous			92,879				92,879
	-	l of equipment		29,460		760.011		29,460
Trai	nsfers			(760,811)		760,811		
Tota	al general rev	enues		24,560,280		778,806		25,339,086
Cha	nge in net po	sition		10,502,259		1,452,532		11,954,791
Net	position, begi	inning of year		30,407,107		3,275,261		33,682,368
Net	position, end	of year	\$	40,909,366	\$	4,727,793	\$	45,637,159

## Balance Sheet Governmental Funds September 30, 2022

	<u>General</u>	Infrastructure Surtax Fund	ARPA Grant Fund	Nonmajor Governmental Funds	Total Governmental Funds
Assets					
Cash and cash equivalents	\$ 2,843,189	\$ 899,652	\$ 3,591,584	\$ 2,885,285	\$ 10,219,710
Investments	11,544,757	,	3,000,000		14,544,757
Accounts receivable	405,444		, ,		405,444
Lease receivable	2,991,755				2,991,755
Accrued interest	23,951				23,951
Inventories	112,352				112,352
Prepaids	27,251				27,251
Due from other funds	2,946			72.091	75,037
Advances to other funds	1,700,000			72,071	1,700,000
Due from other governments	277,484	127,269			404,753
Total assets	\$ 19,929,129	\$ 1,026,921	\$ 6,591,584	\$ 2,957,376	\$ 30,505,010
Liabilities, deferred inflows of resources, and fur	nd balances				
Liabilities					
Accounts payable	\$ 395,696	\$ 4,376	\$	\$ 52,701	\$ 452,773
Accrued liabilities	206,755				206,755
Due to other funds				2,946	2,946
Unearned revenue	143,351				143,351
Total liabilities	745,802	4,376		55,647	805,825
Deferred inflows of resources					
Deferred revenue	226,925				226,925
Leases	2,913,026				2,913,026
Total deferred inflows of resources	3,139,951				3,139,951
Fund balances					
Nonspendable:					
Inventories and prepaids	139,603				139,603
Advances to other funds	1,700,000				1,700,000
Restricted for:	-, ,				-,, -,,
Recreation	26,857				26,857
Infrastructure	-,	1,022,545			1,022,545
Streets and roads	64,180	,- ,-			64,180
Public safety	38,850				38,850
Library	48,088				48,088
Other purposes	2,773				2,773
Assigned for:	_,				_,,
Small business grants	16,435				16,435
Subsequent year's expenditures	353,218				353,218
Special revenue funds	223,210		6,591,584	323,544	6,915,128
Capital project funds			0,571,504	2,581,131	2,581,131
Unassigned	13,653,372			(2,946)	13,650,426
Total fund balances	16,043,376	1,022,545	6,591,584	2,901,729	26,559,234
Total liabilities, deferred inflows of					
resources, and fund balances	\$ 19,929,129	\$ 1,026,921	\$ 6,591,584	\$ 2,957,376	\$ 30,505,010

# Reconciliation of the Balance Sheet – Governmental Funds to the Statement of Net Position September 30, 2022

Fund balances - total governmental funds		\$ 26,559,234
Amounts reported for governmental activities in the statement of net position are different because:		
Capital assets used in governmental activities are not financial resources and therefore are not reported in the governmental funds:  Governmental capital assets Less: accumulated depreciation	\$ 54,528,925 (19,929,474)	34,599,451
Long-term liabilities, including notes and bonds payable, are not due and payable in the current period and therefore are not reported in the governmental funds. Long term liabilities at year-end consist of:  Accrued interest payable Revenue notes Contracts that transfer ownership Net pension asset Other postemployment benefits Accrued compensated absences	(154,571) (10,915,000) (3,452,994) 2,127,977 (578,857) (1,466,220)	(14,439,665)
Deferred outflows and inflows of resources related to pensions are applicable to future periods and, therefore, are not reported in the governmental funds:  Other postemployment benefits deferred outflows Other postemployment benefits deferred inflows Pension related deferred outflows Pension related deferred inflows	48,282 (1,649,095) 2,264,301 (6,473,142)	(5,809,654)
Net position of governmental activities		\$ 40,909,366

## Statement of Revenues, Expenditures, and Changes in Fund Balances Governmental Funds

## For the Year Ended September 30, 2022

		Infrastructure Surtax	ARPA Grant	Nonmajor Governmental	Total Governmental
	General	Fund	Fund	Funds	Funds
Revenues	General	Tunu	Tunu	Tunus	T unus
Taxes	\$ 22,349,999	\$	\$	\$	\$ 22,349,999
Licenses and permits	1,764,430			•	1,764,430
Intergovernmental	1,937,865	1,228,691	6,574,706	414,512	10,155,774
Charges for services	1,968,268	, ,	, ,	,	1,968,268
Fines and forfeitures	169,045				169,045
Investment	(272,252)	8,083	15,443		(248,726)
Miscellaneous	364,911				364,911
Total revenues	28,282,266	1,236,774	6,590,149	414,512	36,523,701
Expenditures					
Current					
General government	3,612,174				3,612,174
Public safety	11,183,895			418,215	11,602,110
Public works	4,988,651				4,988,651
Community development and planning	1,437,597				1,437,597
Leisure services	2,431,335				2,431,335
Capital outlay	1,583,473	1,545,803		1,015,814	4,145,090
Debt service					
Principal	1,278,543				1,278,543
Interest	476,504				476,504
Total expenditures	26,992,172	1,545,803		1,434,029	29,972,004
Excess (deficiency) of revenues					
over (under) expenditures	1,290,094	(309,029)	6,590,149	(1,019,517)	6,551,697
Other financing sources (uses)					
Financing contracts proceeds	1,215,112				1,215,112
Transfers in				2,913,315	2,913,315
Transfers out	(3,038,550)			(253,315)	(3,291,865)
Total other financing sources (uses)	(1,823,438)			2,660,000	836,562
Net change in fund balances	(533,344)	(309,029)	6,590,149	1,640,483	7,388,259
Fund balances					
Beginning of year	16,576,720	1,331,574	1,435	1,261,246	19,170,975
End of year	\$ 16,043,376	\$ 1,022,545	\$ 6,591,584	\$ 2,901,729	\$ 26,559,234

## Reconciliation of the Statement of Revenues, Expenditures, and Changes in Fund Balances of the Governmental Funds to the Statement of Activities For the Year Ended September 30, 2022

Net change in fund balances - total governmental funds	\$ 7,388,259
Amounts reported for governmental activities in the statement of activities are different because:	
Governmental funds report capital outlays as expenditures.	
However, in the statement of activities, the cost of capital	
assets is allocated over their estimated useful lives and reported	
as depreciation expense:	
Expenditures for capital assets \$ 4,135,665	
Donated assets	
Assets transferred to Business-Type Activities (382,261)	
Less: current year depreciation (2,378,349)	
Net book value for retired assets (117,141)	1,257,914
The issuance of long-term debt provides current financial resources to	
governmental funds, while the repayment of long-term debt consumes the	
current financial resources of governmental funds. Neither transaction,	
however, has any affect on net assets of governmental activities:	
Capital lease proceeds (1,215,112)	
Principal payments on debt 1,278,543	63,431
Expenses that do not use current financial resources are not	
reported on the governmental funds but are included in the	
statement of activities:	
Change in accrued interest payable 5,608	
Change in long-term compensated absences (4,444)	
Change in net pension liability and related deferred amounts 1,480,423	
Change in other postemployment benefits and deferred amounts 311,068	
	 1,792,655
Change in net position	\$ 10,502,259

## Statement of Net Position Proprietary Funds September 30, 2022

	Country Club Enterprise Fund	Nonmajor Enterprise Fund	Total Enterprise Funds
Assets			
Current assets			
Cash and cash equivalents	\$ 1,412,975	\$ 393,385	\$ 1,806,360
Accounts receivable	72,513		72,513
Lease receivable - current portion	93,835		93,835
Inventories	120,424		120,424
Prepaids	21,360		21,360
Total current assets	1,721,107	393,385	2,114,492
Non-current assets			
Lease receivable	154,444		154,444
Capital assets, net	6,580,107	336,670	6,916,777
Total non-current assets	6,734,551	336,670	7,071,221
Total assets	8,455,658	730,055	9,185,713
Deferred outflows of resources			
Other postemployment benefits related items	1,959		1,959
Total deferred outflows of resources	1,959		1,959
Liabilities			
Current liabilities			
Accounts payable	164,273	10,899	175,172
Deposits	84,791		84,791
Unearned revenue	1,111,276		1,111,276
Due to other funds	72,091		72,091
Lease liability - current portion	160,229		160,229
Compensated absences - current portion	36,493		36,493
Loans payable - current portion	378,185		378,185
Total current liabilities	2,007,338	10,899	2,018,237
Non-current liabilities			
Lease liability	207,158		207,158
Other postemployment benefits	23,492		23,492
Compensated absences	21,677		21,677
Advances from other funds	1,700,000		1,700,000
Loans payable	195,148		195,148
Total non-current liabilities	2,147,475		2,147,475
Total liabilities	4,154,813	10,899	4,165,712
Deferred inflows of resources			
Other postemployment benefits related items	48,912		48,912
Leases	245,255		245,255
Total deferred inflows of resources	294,167		294,167
Net position			<u>—</u> ———
Net investment in capital assets	5,639,387	336,670	5,976,057
Unrestricted	(1,630,750)	382,486	(1,248,264)
Total net position	\$ 4,008,637	\$ 719,156	\$ 4,727,793

## Statement of Revenues, Expenses, and Changes in Net Position Proprietary Fund

## For the Year Ended September 30, 2022

	Country Club Enterprise Fund	Nonmajor Enterprise Fund	Total Enterprise Funds
Operating revenue			
Greens fee/cart rentals/golf membership fees	\$ 4,283,032	\$	\$ 4,283,032
Golf shop revenues	680,550		680,550
Driving range revenues	501,491		501,491
Restaurant revenues	310,636		310,636
Tennis revenues	804,829		804,829
Pool revenues	210,920		210,920
Stormwater assessments		479,459	479,459
Miscellaneous	42,211		42,211
Total operating revenues	6,833,669	479,459	7,313,128
Operating expenses			
Golf course maintenance expenses	1,936,631		1,936,631
Clubhouse grounds expenses	521,794		521,794
Golf shop expenses	1,617,892		1,617,892
Food and beverage expenses	19,748		19,748
Tennis expenses	740,001		740,001
Pool expenses	300,430		300,430
Administrative and general	340,290	10,421	350,711
Repairs and maintenance		89,791	89,791
Amortization	121,415		121,415
Depreciation	884,527	22,984	907,511
Total operating expenses	6,482,728	123,196	6,605,924
Operating income	350,941	356,263	707,204
Nonoperating revenues (expenses)			
Interest revenue	14,756	3,239	17,995
Loss on disposal of equipment	(4,243)		(4,243)
Interest expense	(79,235)		(79,235)
Total nonoperating revenues (expenses)	(68,722)	3,239	(65,483)
Income (loss) before capital contributions and transfers	282,219	359,502	641,721
Capital contributions	72,607	359,654	432,261
Transfers in	378,550		378,550
Change in net position	733,376	719,156	1,452,532
Net position - beginning	3,275,261		3,275,261
Net position - ending	\$ 4,008,637	\$ 719,156	\$ 4,727,793

#### **Statement of Cash Flows**

## **Proprietary Fund**

## For the Year Ended September 30, 2022

	Country Club Enterprise Fund		Nonmajor Enterprise Fund		Total Enterprise Funds	
Cash flows from operating activities: Receipts from customers Payments to suppliers for goods or services Payments to employees for services Net cash Provided by operating activities	\$	6,995,009 (4,461,504) (1,110,851) 1,422,654	\$	479,459 (89,313) 390,146	\$	7,474,468 (4,550,817) (1,110,851) 1,812,800
Cash flows from non-capital financing activities:  Transfers in  Net cash provided by non-capital financing activities:		378,550 378,550				378,550 378,550
Cash flows from capital and related financing activities: Capital contributions Principal paid on long term debt Interest paid on debt Acquisition of capital assets Net cash provided (used) by capital and related financing activities		50,000 (481,249) (79,235) (270,962) (781,446)				50,000 (481,249) (79,235) (270,962) (781,446)
Cash flows from investing activities: Interest and dividends on investments		14,756		3,239		17,995
Net increase (decrease) in cash and cash equivalents		1,034,514		393,385		1,427,899
Cash and cash equivalents at beginning of year Cash and cash equivalents at end of year	\$	378,461 1,412,975	\$	393,385	\$	378,461 1,806,360
Reconciliation of operating income to net cash provided by operating activities:						
Operating income (loss)	\$	350,941	\$	356,263	\$	707,204
Adjustments to reconcile operating income to net cash provided by operating activities: Depreciation and amortization Change in OPEB liability and related deferred amounts Change in pension deferred amounts Change in assets and liabilities		1,005,942 (17,992) (18,929)		22,984		1,028,926 (17,992) (18,929)
Increase in accounts receivable (Increase) decrease in inventory (Increase) decrease in prepaids Increase (decrease) in accounts payable Increase (decrease) in compensated absences payable Increase (decrease) in deposits Increase (decrease) in deferred revenue Total adjustments Net cash provided by operating activities	<u> </u>	(23,346) (46,318) (8,617) (7,055) 3,342 37,857 146,829 1,071,713 1,422,654		10,899 33,883 390,146	\$	(23,346) (46,318) (8,617) 3,844 3,342 37,857 146,829 1,105,596 1,812,800
Noncash investing, capital and financing activities	<u> </u>	, , , ,		, - <u>-</u>	<u> </u>	, , , ,
Transfer of capital assets from the Governmental Activities	\$	22,607	\$	359,654	\$	382,261

## Statement of Fiduciary Net Position Fiduciary Funds September 30, 2022

		mployee etirement Funds	Custodial Fund			
Assets						
Cash and cash equivalents	\$	470,965	\$	326,543		
Investments:						
Domestic common equity securities	1	6,874,809				
International common equity securities		4,177,100				
U.S. Government and agencies		6,393,855				
Municipal bonds		1,334,520				
Domestic corporate bonds		4,015,202				
International corporate bonds		464,599				
Domestic equity exchange traded funds		2,602,239				
International equity exchange traded funds		671,219				
Fixed income mutual funds		1,699,649				
Domestic equity mutual funds		2,329,589				
International equity mutual funds		787,810				
Real estate investment fund		3,797,505				
Money market mutual funds		676,455				
Accrued interest and dividends		92,493				
Prepaids		7,868				
Total assets	4	6,395,877		326,543		
Liabilities						
Accounts payable		52,860				
Total liabilities		52,860				
Total habilities		32,000				
Net position						
Restricted for pensions	4	6,343,017				
Restricted for individuals, organizations,						
and other governments				326,543		
	\$ 4	6,343,017	\$	326,543		

# Statement of Changes in Fiduciary Net Position Fiduciary Funds

# For the Year Ended September 30, 2022

	Employee Retirement Funds	Custodial Fund	
Additions			
Contributions			
Employer	\$ 828,614	\$	
Plan members	465,412		
DROP contributions	22,370		
State on-behalf payments	414,511		
Total contributions	1,730,907		
Investment earnings			
Dividends and interest	1,076,543	2,789	
Change in fair value	, ,	,	
of investments	(9,295,382)		
Total investment earnings	(8,218,839)	2,789	
Less: investment expenses	237,810		
Total net investment earnings	(8,456,649)	2,789	
Total additions	(6,725,742)	2,789	
Deductions			
Administrative expense	150,643		
Refund of contributions	16,692		
Benefits	1,784,117		
Total deductions	1,951,452		
Change in net position	(8,677,194)	2,789	
Net position - beginning	55,020,211	323,754	
Net position - ending	\$ 46,343,017	\$ 326,543	

Notes to the Basic Financial Statements September 30, 2022

## NOTE 1 – SUMMARY OF SIGNIFICANT ACCOUNTING POLICIES

#### A. Reporting Entity

The Village of North Palm Beach, Florida ("the Village") was incorporated in 1956 pursuant to Chapter 31481, Laws of Florida, Extraordinary Session 1956. The Village is located in the northeast portion of Palm Beach County, Florida. Its municipal area comprises approximately 1,900 acres of land and 1,200 acres of lakes, canals and lagoons. The Village's nonseasonal population consists of approximately 13,000 residents, which increases during the winter months to approximately 18,000 people. The Village operates under the Council-Manager form of government and provides the following services to its residents: public safety, planning and zoning, sanitation, library, parks, marinas, and a country club. The Village Council (the "Council") is responsible for legislative and fiscal control of the Village.

As required by generally accepted accounting principles, these financial statements include the Village (the primary government) and its component units. Component units are legally separate entities for which the Village is financially accountable. The Village is financially accountable if:

- it appoints a voting majority of the organization's governing board and (1) it is able to impose its will on the organization, or (2) there is a potential for the organization to provide specific financial benefits to or impose specific financial burdens on the Village, or
- the organization is fiscally dependent on the Village and (1) there is a potential for the organization to provide specific financial benefits to the Village or (2) impose specific financial burdens on the Village.

Organizations for which the Village is not financially accountable are also included when doing so is necessary in order to prevent the Village's financial statements from being misleading.

Based upon application of the above criteria, the Village of North Palm Beach has determined that there are two legally separate entities to consider as potential component units. The Village of North Palm Beach General Employees' Retirement Fund and the Village of North Palm Beach Fire and Police Retirement Fund are component units as they are fiscally dependent on and impose a specific financial burden on the Village. They are reported in the Village's financial statements as pension trust funds in the fiduciary fund's financial statements.

## B. Government-wide and Fund Financial Statements

The government-wide financial statements (i.e., the statement of net position and the statement of activities) report information on all non-fiduciary activities of the Village. For the most part, the effect of interfund activities has been removed from these statements. Governmental activities, which are normally supported by taxes and intergovernmental revenues, are reported separately from business-type activities, which rely, to a significant extent, on fees and charges for support.

Notes to the Basic Financial Statements September 30, 2022

# NOTE 1 – SUMMARY OF SIGNIFICANT ACCOUNTING POLICIES (Continued)

#### B. Government-wide and Fund Financial Statements (Continued)

The statement of activities demonstrates the degree to which the direct expenses of a given function or segment are offset by program revenues. Direct expenses are those that are clearly identifiable with a specific function or segment. Program revenues include 1) charges to customers or applicants who purchase, use, or directly benefit from goods, services, or privileges provided by a given function or segment, and 2) grants and contributions that are restricted to meeting the operational or capital requirements of a particular function or segment. Taxes and other items not properly included among program revenues are reported instead as general revenues.

Separate financial statements are provided for governmental funds, proprietary funds, and fiduciary funds, even though the latter are excluded from the government-wide financial statements. Major individual governmental funds and the major individual enterprise fund are reported as separate columns in the fund financial statements.

#### C. Measurement Focus, Basis of Accounting and Financial Statement Presentation

The government-wide financial statements and proprietary fund financial statements are reported using the accrual basis of accounting and the economic resources measurement focus. Fiduciary funds use the accrual basis of accounting and the economic resources measurement focus. Revenues are recorded when earned and expenses are recorded when a liability is incurred, regardless of the timing of related cash flows. Property taxes are recognized as revenues in the year for which they are levied. Grants and similar items are recognized as revenue as soon as all eligibility requirements imposed by the provider have been met.

Governmental fund financial statements are reported using the current financial resources measurement focus and the modified accrual basis of accounting. Revenues are recognized as soon as they are both measurable and available. Revenues are considered to be available when they are collectible within the current period or soon enough thereafter to pay liabilities of the current period. For this purpose, the Village considers revenues to be available if they are collected within 90 days of the end of the current fiscal period. Expenditures generally are recorded when a liability is incurred, as under accrual accounting. However, debt service expenditures, as well as expenditures related to compensated absences and claims and judgments, are recorded only when payment is due.

Sales taxes, franchise taxes, licenses, intergovernmental revenue, investment income, and charges for services are all considered to be susceptible to accrual and so have been recognized as revenue of the current fiscal period. All other revenues are considered to be measurable and available only when received in cash by the Village.

# Notes to the Basic Financial Statements September 30, 2022

## NOTE 1 – SUMMARY OF SIGNIFICANT ACCOUNTING POLICIES (Continued)

C. Measurement Focus, Basis of Accounting and Financial Statement Presentation (Continued)

# The Village reports the following major governmental funds:

#### General Fund

The general fund is the primary operating fund and is used to account for all financial resources applicable to the general operations of the Village except those required to be accounted for in another fund.

#### Infrastructure Surtax Fund

The Infrastructure Surtax Fund is a special revenue fund used to account for the surtax proceeds which are restricted to, among other things, the financing, planning and construction of infrastructure.

#### ARPA Fund

The ARPA Fund is a special revenue fund used to account for the proceeds of the American Rescue Plan Act. The revenue was recognized in the current fiscal year using

## The Village reports the following major proprietary fund:

## Country Club Enterprise Fund

The fund accounts for the activities related to the Country Club.

## The Village reports the following nonmajor proprietary fund.

#### Stormwater Utility Fund

The Stormwater Utility Fund is used to account for the charges and related expenses for the Village's stormwater drainage system.

#### Additionally, the Village reports the following fund types:

## Special Revenue Funds

The Village has four special revenue funds to account for the proceeds of specific revenue sources that are legally restricted to expenditures for specific sources. The funds are the Public Safety Fund, Northlake Boulevard Fund, Recreation, and On-Behalf Pension Contributions.

#### Capital Projects Fund

The capital projects fund is used to account for the cost of acquiring, constructing, and placing into service those capital improvements, which are associated with activities in the General Fund.

#### Employee Retirement Funds

The pension trust funds are fiduciary funds that account for the activities of the General Employees Retirement Fund and the Fire and Police Officers Retirement Fund, which accumulate resources for pension benefits to qualified employees.

Notes to the Basic Financial Statements September 30, 2022

## NOTE 1 – SUMMARY OF SIGNIFICANT ACCOUNTING POLICIES (Continued)

C. Measurement Focus, Basis of Accounting and Financial Statement Presentation (Continued)

#### Custodial Funds

The Custodial Funds account for assets that are held for individuals, organizations and other governments, that cannot be used to finance the Village's own programs, and are not required to be reported in another fiduciary fund type. The custodial fund is the Manatee Protection Fund, in which the assets are held for the protection of manatees through the enforcement of boat speed zones on the intracoastal and inland waterways.

As a general rule, the effect of interfund activity has been eliminated from the government-wide financial statements. Exceptions to this general rule are charges between the government's country club and various other functions of the Village. Elimination of these charges would distort the direct costs and program revenues reported for the various functions concerned.

Proprietary funds distinguish operating revenues and expenses from non-operating items. Operating revenues and expenses generally result from providing services and producing and delivering goods in connection with a proprietary fund's principal ongoing operations. The principal operating revenues of the Enterprise Funds are charges to customers for sales and services. Operating expenses for the Enterprise Funds include the cost of sales and services, administrative expenses, and depreciation on capital assets. All revenues and expenses not meeting this definition are reported as non-operating revenues and expenses.

When both restricted and unrestricted resources are available for use, it is the Village's policy to use restricted resources first, then unrestricted resources as needed.

#### D. Assets, Liabilities, and Net Position or Equity

#### *Cash and Cash Equivalents*

Cash and cash equivalents consist of petty cash, deposits in checking accounts, money market mutual funds, investments with Florida Prime managed by the State of Florida, State Board of Administration and Florida Public Assets for Liquidly Management (FL Palm) sponsored by Florida School Boards Association and the Florida Association of District School Superintendents

For purposes of determining cash equivalents, the Village has defined its policy concerning the treatment of short-term investments to include investments with a maturity of three months or less when purchased, as cash equivalents if management does not plan to reinvest the proceeds. Short-term investments that management intends to rollover into similar investments are considered part of the investment portfolio and are classified as investments.

# Notes to the Basic Financial Statements September 30, 2022

# NOTE 1 – SUMMARY OF SIGNIFICANT ACCOUNTING POLICIES (Continued)

D. Assets, Liabilities, and Net Position or Equity (Continued)

#### Accounts Receivable

Accounts receivable of the General Fund consists of billed and unbilled receivables.

#### Concentration of Credit Risk

The Village performs ongoing credit evaluations of its customers and does not require collateral. The Village maintains an allowance for uncollectible accounts at a level which management believes is sufficient to cover potential credit losses.

#### Investments

Investments are reported at fair value as required by generally accepted accounting principles. The fair value of an investment is the amount that the Village could reasonably expect to receive for it in a current sale between a willing buyer and a willing seller, other than in a forced or liquidation sale. Purchases and sales of investments are recorded on a trade date basis.

#### Interfund Transactions

Activity between funds that is representative of lending/borrowing arrangements outstanding at the end of the fiscal year are referred to as either "due to" or "due from other funds". Any residual balance outstanding between the governmental activities and business-type activities are reported in the government-wide financial statements as internal balances.

Transfers and interfund balances totally within governmental activities and those that are totally within business-type activities are eliminated and not presented in the government-wide financial statements. Transfers and balances between governmental and business-type activities are presented in the government-wide financial statements.

## **Inventories and Prepaid Items**

Inventories are valued at cost determined on a first-in, first-out basis (FIFO). The costs of governmental fund type inventory are recorded as expenditures when consumed rather than when purchased. Inventories in the Enterprise Fund consist of goods for sale to the public. The initial cost is recorded as an asset at the time the individual inventory items are purchased and are charged against operations in the period when used.

Payments made to vendors for services that will benefit future periods are reported as prepaid items using the consumption method by recording an asset for the prepaid amount and reflecting an expenditure in the year in which the services are consumed.

Notes to the Basic Financial Statements September 30, 2022

# NOTE 1 – SUMMARY OF SIGNIFICANT ACCOUNTING POLICIES (Continued)

<u>D. Assets, Liabilities, and Net Position or Equity</u> (Continued)

#### Capital Assets and Depreciation

Capital assets, which include property, plant, infrastructure, and equipment, are reported in the applicable governmental or business-type activities column in the government-wide financial statements. The Village capitalizes all land purchases. The capitalization policy for other assets are items with an estimated life in excess of one year and an initial individual cost of \$250,000 for infrastructure, \$25,000 for land improvements, \$50,000 for buildings and building improvements, and \$5,000 for equipment and vehicles. The Village has elected to retroactively apply the capitalization requirements of GASB Statement No. 34 to major general infrastructure assets acquired in fiscal years ending after June 30, 1980, or that were significantly reconstructed or improved during that multi-year period. Infrastructure is reported in buildings and improvements.

The accounting and reporting treatment applied to the capital assets associated with a fund is determined by the fund's measurement focus. General capital assets are assets of the Village as a whole. When purchased, such assets are recorded as expenditures in the governmental funds and capitalized as assets in the government-wide statement of net position. General capital assets are carried at historical cost, except for intangible right-to-use lease assets, the measurement of which is discussed in note 7. Where cost cannot be determined from the available records, estimated historical cost has been used to record the estimated value of the assets. Donated capital assets, donated works of art and similar items, and capital assets received in a service concession arrangement are recorded at acquisition value.

Capital assets of the Enterprise Fund are capitalized in the fund. The valuation basis for Enterprise Fund capital assets is the same as those used for General capital assets.

Additions, improvements, and other capital outlay that significantly extend the useful life of an asset are capitalized. Other costs incurred for repairs and maintenance are expensed as incurred.

Land and construction in progress are not depreciated. The other tangible and intangible property, plant, equipment, the right to use leased vehicles, and infrastructure are depreciated/amortized using the straight-line method over the following estimated useful lives:

Buildings, improvements and infrastructure	5-30 years
Golf course improvements	5-30 years
Machinery and Equipment	3-15 years
Vehicles	3-20 years

Notes to the Basic Financial Statements September 30, 2022

# NOTE 1 – SUMMARY OF SIGNIFICANT ACCOUNTING POLICIES (Continued)

<u>D. Assets, Liabilities, and Net Position or Equity</u> (Continued)

## Leases

Lease contracts that provide the Village with control of a non-financial asset, such as land, buildings, or equipment, for a period of time in excess of twelve months are reported as an intangible right to use lease asset with a related lease liability. The lease liability is recorded at the present value of future lease payments, including fixed payments, variable payments based on an index or fixed rate and reasonably certain residual guarantees. The intangible right to use leased asset is recorded for the same amount as the related lease liability plus any prepayments and initial direct costs to place the asset in service. Leased assets are amortized over the shorter of the useful life of the asset or the lease term. The lease liability is reduced for lease payments made, less the interest portion of the lease payment.

Lease contracts that provide an external entity with control of the Village's non-financial asset, such as land, buildings, or equipment, for a period of time in excess of twelve months are reported as a leased receivable with a related lease deferred inflow of resources. The lease receivable is recorded at the present value of future lease payments expected to be received during the lease term, reduced by any provision for estimated uncollectible amounts. The lease deferred inflow of resources is recorded for the same amount as the related lease receivable less any lease incentives. Leased deferred inflow of resources are amortized over the lease term. The lease receivable is reduced for lease payments made, less the interest portion of the lease payment.

# Deferred Outflows and Inflows of Resources

The statement of net position includes a separate section for deferred outflows of resources. This represents the usage of net assets applicable to future periods and will not be recognized as expenditures until the future period to which it applies.

The Village reports deferred pension items in connection with its two Retirement Systems. These deferred pension charges are either (a) recognized in the subsequent period as a reduction of the net pension liability (which includes pension contributions made after the measurement date) or (b) amortized in a systematic and rational method as pension expense in future periods. The Village also reports deferred OPEB items in connection to Other Post-Employment Benefits, which are amortized in a systemic and rational method and recognized as an expense in future periods.

Notes to the Basic Financial Statements September 30, 2022

## NOTE 1 – SUMMARY OF SIGNIFICANT ACCOUNTING POLICIES (Continued)

<u>D. Assets, Liabilities, and Net Position or Equity</u> (Continued)

<u>Deferred Outflows and Inflows of Resources</u> (Continued)

The statement of net position also includes a separate section, listed below total liabilities, for deferred inflows of resources. This represents the acquisition of net assets applicable to future periods and will not be recognized as revenue until the future period to which it applies. The Village currently has four types of deferred inflows. The first is local business tax revenues received prior to the period for which the taxes are levied, these are recognized as income in the period for which they are levied. The second is deferred pension items in connection with its two Retirement Systems. The third is deferred OPEB items in connection to Other Post-Employment Benefits. The fourth are the deferred lease revenues receivable. These items are amortized in a systemic and rational method and recognized as a reduction of expense in future periods.

## **Unearned Revenue**

The Village reports unearned revenue on its statements of net position and governmental funds balance sheet. Unearned revenue arises when resources are obtained prior to revenue recognition. In subsequent periods, when revenue recognition criteria are met the unearned revenue is removed and revenue is recognized.

## Compensated Absences

The Village's employees are granted compensated absence pay for vacation and sick leave in varying amounts based on length of service. Unused compensated absences are payable upon separation from service. Vacation is accrued as a liability when the employee earns benefits. This means that the employee has rendered services that give rise to a vacation liability, and it is probable that the Village will compensate the employee in some manner, e.g., in cash or paid time-off, now or upon termination or retirement. The Village uses the vesting method in accruing sick leave liability. Under the vesting method, the liability for sick leave is accrued for employees who are eligible to receive termination payments upon separation.

Compensated absences are accrued when incurred in the government-wide and proprietary financial statements. A liability for these amounts is reported in the governmental funds only if the amounts have matured, for example, as a result of employee resignations or retirements. For the governmental funds, compensated absences are liquidated by the General Fund.

Notes to the Basic Financial Statements September 30, 2022

# NOTE 1 – SUMMARY OF SIGNIFICANT ACCOUNTING POLICIES (Continued)

D. Assets, Liabilities, and Net Position or Equity (Continued)

# **Long-Term Obligations**

In the government-wide financial statements, and proprietary fund types in the fund financial statements, long-term debt and other long-term obligations are reported as liabilities in the applicable governmental activities, business-type activities, or proprietary fund type statement of net position. Bond premiums and discounts are deferred and amortized over the life of the bonds using the effective interest method.

In the fund financial statements, governmental fund types recognize bond premiums and discounts, as well as bond issuance costs, during the current period. The face amount of debt issued is reported as other financing sources. Premiums received on debt issuances are reported as other financing sources, while discounts on debt issuances are reported as other financing uses. Issuance costs, whether or not withheld from the actual debt proceeds received, are reported as debt service expenditures.

#### Net Position

Equity in the government-wide statement of net position and the proprietary fund is displayed in three categories: 1) net investment in capital assets, 2) restricted, and 3) unrestricted. Invested in capital assets, net of related debt consists of capital assets reduced by accumulated depreciation and by any outstanding debt incurred to acquire, construct, or improve those assets. Restricted net position is reported when there are legal limitations imposed on their use by Village legislation or external restrictions by other governments, creditors, or grantors. Unrestricted net position consists of all net position that does not meet the definition of either of the other two components.

## Fund Equity

In the fund financial statements, governmental funds report fund balance classifications that comprise a hierarchy based primarily on the extent to which the Village is bound to honor constraints on the specific purposes for which amounts in those funds can be spent. Fund balance is reported under the following categories:

- · Nonspendable fund balance represents amounts that are not in spendable form or are legally or contractually required to be maintained intact.
- Restricted fund balance represents amounts that can be spent only for specific purposes stipulated by external providers (e.g. creditors, grantors, contributor, or laws or regulations of other governments) or imposed by law through constitutional provisions or enabling legislation.

Notes to the Basic Financial Statements September 30, 2022

# NOTE 1 – SUMMARY OF SIGNIFICANT ACCOUNTING POLICIES (Continued)

D. Assets, Liabilities, and Net Position or Equity (Continued)

#### Fund Equity (Continued)

- Committed fund balance represents amounts that can be used only for the specific purposes pursuant to constraints imposed by Village Commission by the adoption of an ordinance, the Village's highest level of decision making authority. Those committed amounts cannot be used for any other purpose unless the Village removes or changes the specified use by the adoption of an ordinance.
- Assigned fund balance includes spendable fund balance amounts that are intended to be
  used for specific purposes, as expressed by the Village Commission or Village Manager, in
  accordance with the Villages fund balance policy, that are neither considered restricted nor
  committed. The Small Business Grants is a program the Village Council approved in the
  prior fiscal year to provide matching grants of up to \$7,500 for improvements to small
  business properties.
- Unassigned fund balance is the residual fund balance classification for the general fund. It is also used to report negative fund balances in other governmental funds.

When both restricted and unrestricted resources are available for use, it is the Village's policy to use restricted resources first, then unrestricted resources as they are needed. The Village will first use committed fund balance, then assigned fund balance, and then unassigned fund balance when expenditures are incurred for purposes for which any of the unrestricted fund balance classifications could be used.

#### *Use of Estimates*

The financial statements and related disclosures are prepared in conformity with accounting principles generally accepted in the United States. Management is required to make estimates and assumptions that affect the reported amounts of assets, deferred inflows and outflows, and liabilities, the disclosure of contingent assets and liabilities at the date of the financial statements, and revenue and expenses during the period reported. These estimates include the collectability of accounts receivable, the use and recoverability of inventory, the useful lives and impairment of tangible assets, and the realization of net pension assets, among others. Estimates and assumptions are reviewed periodically and the effects of revisions are reflected in the financial statements in the period they are determined to be necessary. Actual results could differ from those estimates.

#### A. Budgetary Data

Formal budgetary integration is employed as a management control device during the year for the General Fund and the Enterprise Fund. The only governmental fund with a legally adopted annual budget is the General Fund. This budget is adopted on a basis consistent with generally accepted accounting principles.

Notes to the Basic Financial Statements September 30, 2022

# NOTE 2 – STEWARDSHIP, COMPLIANCE, AND ACCOUNTABILITY

# A. Budgetary Data

Except for budgeting capital expenditures and not budgeting for depreciation, the annual appropriated budgets for the Enterprise Funds are adopted on a basis consistent with generally accepted accounting principles. For budgeting purposes, current year encumbrances are not treated as expenditures.

The procedures for establishing budgetary data are as follows:

- In July of each year, the Village Manager submits a proposed operating budget to the Council for the next fiscal year commencing the following October 1<sup>st</sup>. The proposed budget includes expenditures and the means of financing them.
- During the months of July, August and September, the Council holds public meetings to obtain taxpayer comments.
- Upon completion of the public hearings and prior to October 1<sup>st</sup>, a final operating budget is legally enacted through the passage of an ordinance. Estimated beginning fund balances are considered in the budgetary process.
- · Any change to the total fund expenses must be approved by the Village Council.
- Appropriations along with encumbrances lapse on September 30<sup>th</sup>.

Budgeted amounts are as originally adopted, or as amended by appropriate action. During the year, several supplementary appropriations were necessary.

Encumbrance accounting is employed in governmental funds. Encumbrances (e.g. purchase orders or contracts) outstanding at year end are reported assigned fund balance and do not constitute expenditures or liabilities because the commitments will be reappropriated and honored during the subsequent year. The General Fund had \$353,218 the Infrastructure Surtax Fund had \$2,748 and the Capital Projects Fund had \$474,483 in outstanding encumbrances at year-end.

#### B. Property Taxes

Under Florida law, the assessment of all properties and the collection of all county, municipal, and school board property taxes are consolidated in the offices of the County Property Appraiser and the County Tax Collector. All property is reassessed according to its fair market value on January 1 of each year and each assessment roll is submitted to the State Department of Revenue for review to determine if the assessment rolls meet all of the appropriate requirements of State law.

The laws of the State regulating tax assessment are also designed to assure a consistent property valuation method statewide. State Statutes permit municipalities to levy property taxes at a rate of up to 10 mills. The tax levy of the Village is established by the Council prior to October 1<sup>st</sup> of each year during the budget process.

Notes to the Basic Financial Statements September 30, 2022

# NOTE 2 – STEWARDSHIP, COMPLIANCE, AND ACCOUNTABILITY (Continued)

#### B. Property Taxes (Continued)

The Palm Beach County Property Appraiser incorporates the Village's millage into the total tax levy, which includes the County, County School Board, and special district tax requirements. The millage rate assessed by the Village for the year ended September 30, 2022, was 7.0500 (\$7.0500 for each \$1,000 of assessed valuation).

Taxes may be paid less a 4% discount in November or at declining discounts each month through the month of February. All unpaid taxes become delinquent on April 1 following the year in which they are assessed. Delinquent taxes on real property bear interest at 18% per year. On or prior to June 1<sup>st</sup> following the tax year, certificates are offered for sale for all delinquent taxes on real property.

After sale, tax certificates bear interest at 18% per year or at any lower rate bid by the buyer. The certificate holder may make application for a tax deed on any unredeemed tax certificate after a period of two years. The County holds unsold certificates. Delinquent taxes on personal property bear interest at 18% per year until the tax is satisfied either by seizure and sale of the property or by the five-year statute of limitations. At September 30, 2022, unpaid delinquent taxes are not material and have not been recorded by the Village.

## **NOTE 3 – DEPOSITS AND INVESTMENTS**

#### **Deposits**

As of September 30, 2022, the carrying amount of the Village's deposits (including fiduciary funds) was \$3,593,470 and the bank balances totaled \$3,658,390. In addition to insurance provided by the Federal Depository Insurance Corporation, deposits are held in banking institutions approved by the State Treasurer of the State of Florida to hold public funds. Under Florida Statutes Chapter 280, *Florida Security for Public Deposits Act*, the State Treasurer requires all Florida qualified public depositories to deposit with the Treasurer or other banking institution eligible collateral. In the event of failure of a qualified public depository, the remaining public depositories would be responsible for covering any resulting losses. The Village's deposits at year end are considered insured for custodial credit risk purposes.

# Notes to the Basic Financial Statements September 30, 2022

# NOTE 3 – DEPOSITS AND INVESTMENTS (Continued)

A reconciliation of deposit and investments as shown on the statement of net position and statement of fiduciary net position for the Village is as follows:

By Category:	
Deposits	\$ 3,593,470
Petty cash	4,156
Investments	69,595,260
Total deposits and investments	\$73,192,886
Presented in the statement of net position	
Governmental activities	
Cash and cash equivalents	\$10,219,710
Investments	14,544,757
Business-type activities	
Cash and cash equivalents	1,806,360
Total statements of net position	26,570,827
Presented in the statement of fiduciary net position	
Pension trust funds	
Cash and cash equivalents	470,965
Investments	45,824,551
Custodial funds	
Cash and cash equivalents	326,543
Total fiduciary funds	46,622,059
Total deposits and investments	\$73,192,886

#### *Investments*

The Village categorizes its investments according to the fair value hierarchy established GASB *Statement No. 72, Fair Value Measurement and Application*. The hierarchy is based on valuation inputs used to measure the fair value of the asset as follows: Level 1 inputs are quoted prices in active markets for identical assets; Level 2 inputs are significant other observable inputs to include quoted prices for similar assets in active and non-active markets; Level 3 inputs are significant unobservable inputs.

Notes to the Basic Financial Statements September 30, 2022

## NOTE 3 – DEPOSITS AND INVESTMENTS (Continued)

*Investments* (Continued)

The money market mutual funds consist of investments with financial institutions in open end, institutional, money market funds complying with Securities and Exchange Commission (SEC) Rule 2a7. Rule 2a7 allows SEC registered mutual funds to use amortized cost rather than fair value to report net assets used to compute share prices if certain conditions are met. Those conditions include restrictions on the types of investments held, restrictions on the term-to-maturity of individual investments and the dollar-weighted average of the portfolio, requirements for portfolio diversification, and requirements for divestiture considerations in the event of security downgrades and defaults, and required actions if the fair value of the portfolio deviates from amortized cost by a specified amount.

The Florida Public Assets for Liquidity Management (FL Palm) and Florida PRIME are external investment pools which meet the requirements with GASB Statement No. 79, *Certain External Investment Pools and Pool Participants*, which allows reporting the investments at amortized cost. For both funds as of September 30, 2022, there were no redemption fees or maximum transaction amounts, or any other requirements that serve to limit a participant's daily access to 100 percent of their account value. However, the Trustees of the funds can suspend the right of withdrawal or postpone the date of payment if the Trustees determine that there is an emergency that makes the sale of a Portfolio's securities or determination of its net asset value not reasonably practical.

Money market mutual funds, FL Palm and Florida Prime are exempt from the GASB 72 fair value hierarchy disclosures.

Equity securities, exchange traded funds, and mutual funds classified in Level 1 of the fair value hierarchy are valued based on prices quoted in active markets for those securities. Debt securities classified in level 2 of the fair value hierarchy are valued using a matrix pricing technique. Matrix pricing values securities based on the securities relationship to benchmark quoted prices.

The American Core Realty Fund, LLC is a diversified open-end commingled fund that invests primarily in high quality core income-producing office, industrial, retail, and multi-family properties. This fund is an alternative investment vehicle valued using the net asset value (NAV) provided by the investment manager of this fund. The NAV is based on the value of the underlying assets owned by the fund minus its liabilities and then divided by the number of shares or percentage of ownership outstanding. The NAV's unit price is quoted on a private market that is not active. Investments valued at NAV are excluded from the fair value hierarchy because the valuation is not based on actual market inputs but rather is quantified using the fund's reported NAV.

Notes to the Basic Financial Statements September 30, 2022

## NOTE 3 – DEPOSITS AND INVESTMENTS (Continued)

#### *Investments* (Continued)

Redemptions from the fund may be made quarterly upon ten days' notice. The units that are subject to a redemption notice may be redeemed in full or in installments on a pro-rata basis as funds become available for such redemptions and are subject to the availability of cash flow arising from investment transactions, sales and other fund operations occurring in the normal course of business. The fund is not required to liquidate or encumber assets or defer investments in order to satisfy redemption requests.

The value of this alternative investment is not necessarily indicative of the amount that could be realized in a current transaction. The fair value may differ significantly from the value that would have been used had a ready market for the underlying fund existed, and the differences could be material. Future confirming events will also affect the estimates of fair value and the effect of such events on the estimated fair value could be material.

The Florida Public Assets for Liquidity Management FL Palm-Term Series invests in highly rated securities including U.S. Treasury securities, U.S. government agency securities, deposits including certificates of deposit and commercial paper Securities are rated at least 'A/F1' by Fitch Ratings or equivalent. The term portfolio is a fixed-rate, fixed-term portfolio with a maximum term of one year. The maturity profile of the term portfolio is managed to meet preset redemptions of the portfolio's participants. Upon investing in the program, a participant selects a planned maturity date on which the portfolio seeks to produce a share price of at least \$1.00 for the participant that redeems on said date. Participants may request premature redemption, but the portfolio may charge significant penalties for any redemption prior to the agreed-upon redemption date and net asset value may be more or less than \$1.00 per share. Redemptions will be made seven days after the request is received.

The Village's investments in FL Palm-Term are as follows:

<b>Maturity</b>	Interest Rate	Amount_
12/06/2022	2.90%	\$ 2,007,238
10/05/2022	1.36%	1,000,000
01/05/2022	1.81%	1,000,000
04/03/2023	2.20%	1,000,000

This fund is an alternative investment vehicle valued using the net asset value (NAV) provided by the investment manager of this fund. The NAV is based on the value of the underlying assets owned by the fund minus its liabilities and then divided by the number of shares or percentage of ownership outstanding. The NAV's unit price is quoted on a private market that is not active. Investments valued at NAV are excluded from the fair value hierarchy because the valuation is not based on actual market inputs but rather is quantified using the fund's reported NAV.

Notes to the Basic Financial Statements September 30, 2022

# NOTE 3 – DEPOSITS AND INVESTMENTS (Continued)

<u>Investments</u> (Continued)

As of September 30, 2022, the Village held the following investments:

	Weighted		Fair Value Measuremen	
	Average Maturity	Fair Value	Level 1	Level 2
<u>Governmental Funds</u>				
U.S. Government and Agency	1.94 Years	\$ 3,605,197	\$	\$ 3,605,197
MBS & ABS	2.92 Years	3,286,671		3,286,671
Municipal Bonds	1.63 Years	108,467		108,467
Domestic Corporate Bonds	2.18 Years	1,579,071		1,579,071
International Corporate Bonds	1.39 Years	918,807		918,807
<u>Fiduciary Funds</u>				
U.S. Government and Agency	14.29 Years	2,327,656		2,327,656
MBS & ABS	16.23 Years	4,066,199		4,066,199
Municipal Bonds	6.98 Years	1,334,520		1,334,520
Domestic Corporate Bonds	10.11 Years	4,015,202		4,015,202
International Corporate Bonds	7.87 Years	464,599		464,599
Domestic Common Equity Securities International Common Equity	N/A	16,874,809	16,874,809	
Securities Securities	N/A	4,177,100	4,177,100	
Domestic Equity ETF	N/A	2,602,239	2,602,239	
International Equity ETF	N/A	671,219	671,219	
Fixed Income Mutual Funds	N/A	1,699,649	1,699,649	
Domestic Equity Mutual Funds	N/A	2,329,589	2,329,589	
International Equity Mutual				
Funds	N/A	787,810	787,810	
		50,848,804	\$ 29,142,415	\$ 21,706,389
Investments Reported at NAV				
Governmental Funds FL Palm-Term Fiduciary Funds	N/A	5,007,238		
American Core Realty Fund	N/A	3,797,505		
Investments Reported at Amortized Cost:  Governmental Funds				
Money Market Mutual Funds	N/A	39,306		
Florida Prime	21 Days	1,641,112		
FL Palm	25 Days	7,313,856		
<u>Fiduciary Funds</u>				
Money Market Mutual Funds	N/A	947,439		
Total Investments		\$ 69,595,260		

Notes to the Basic Financial Statements September 30, 2022

## NOTE 3 – DEPOSITS AND INVESTMENTS (Continued)

#### *Investments* (Continued)

Credit risk – Credit risk is the risk that an issuer or other counter party to an investment will not fulfill its obligations. The Village's investment policies limit its investments to high quality investments to control credit risk. The table below outlines the Village's credit ratings for investments that have credit ratings by S&P or Moody's.

Investments:	S&P Rating	Moody's Rating	Fair Value
Governmental Funds		Kuting	- value
U.S. Government and Agency	AA+	AAA	\$ 3,605,197
MBS &ABS	AAA, AA+ & NR	AAA & NR	3,286,671
Municipal Bonds	AA+, AA & AA-	Aa3 & A1	108,467
Domestic Corporate Bonds	AA+ to BBB+	AA2 to A3	1,579,071
International Corporate			, ,
Bonds	AAA to A-	Aaa to A2	918,807
Florida Prime	AAAm	NR	1,641,112
FL Palm Portfolio	AAAm	NR	7,313,856
FL Palm Term	NR*	NR	5,007,238
Fiduciary Funds			
U.S. Government and Agency	AA+	AAA to Aaa	2,237,658
MBS &ABS	AAA to NR	Aaa to NR	4,066,199
Municipal Bonds	AAA to NR-	Aaa to A1	1,334,520
Domestic Corporate Bonds	AAA to BBB-	Aaa to Baa3	4,015,202
International Corporate	A+ to BBB-	Aaa to Baa3	, , , -
Bonds			464,599

<sup>\*</sup> Rated AAAf by Fitch.

*Interest rate risk* – Interest rate risk is the risk that changes in interest rates will adversely affect the fair value of an investment. Generally, the longer the time to maturity, the greater the exposure to interest rate risks.

The Village limits its exposure to fair value losses resulting from rising interest rates by structuring the investment portfolio so that the securities mature to meet cash requirements for ongoing operations, thereby avoiding the need to sell securities on the open market prior to maturity; and investing operating funds primarily in short-term securities, money market mutual funds, or similar investment pools unless it is anticipated that long-term securities can be held to maturity without jeopardizing the liquidity requirements.

Notes to the Basic Financial Statements September 30, 2022

## NOTE 3 – DEPOSITS AND INVESTMENTS (Continued)

*Investments* (Continued)

The Retirement Funds do not have a formal investment policy that limits investment maturities as a means of managing exposure to fair value losses arising from increasing interest rates.

Custodial credit risk – Custodial credit risk is the risk that, in the event of the failure of the counterparty, the Village will not be able to recover the value of its investments or collateral securities that are in the possession of an outside party. The Village's investments are held by a third-party custodian, not in the name of the Village. Investments are held in book entry form at the Federal Reserve by Depository Trust Company (DTC) via the custodian. The custodian further segregates the Village's investments in their trust accounting system. The investments in mutual funds and investment partnerships are considered unclassified pursuant to the custodial credit risk categories of GASB Statement No. 3, because they are not evidenced by securities that exist in physical or book-entry form.

Concentrations of credit risk – Concentration of credit risk is defined as the risk of loss attributed to the magnitude of an investment in a single user. The Village places no limit on the amount it may invest in any one issuer, except those in the Fire and Police Retirement Fund. Not more than five (5) percent of the Fund's assets shall be invested in the common stock or capital stock of any one issuing company.

Investing in Foreign Markets – Investing in foreign markets may involve special risks and considerations not typically associated with investing in companies in the United States of America. These risks include revaluation of currencies, high rates of inflation, repatriation restrictions on income and capital, and future adverse political, social, and economic developments. Moreover, securities of foreign governments may be less liquid, subject to delayed settlements, taxation on realized or unrealized gains, and their prices are more volatile than those of comparable securities in U.S. companies.

Investing in Real Estate. – The Village is subject to the risks inherent in the ownership and operation of real estate. These risks include, among others, those normally associated with changes in the general economic climate, trends in the industry including creditworthiness of tenants, competition for tenants, changes in tax laws, interest rate levels, the availability of financing and potential liability under environmental and other laws.

Authorized Investments –The Village has adopted an investment policy that applies to all the investment activity except the Employees' Pension Funds, which are organized and administered separately, as listed below, or for funds related to the issuance of debt where there are other existing policies or indentures in effect for such funds.

# Notes to the Basic Financial Statements September 30, 2022

## NOTE 3 – DEPOSITS AND INVESTMENTS (Continued)

*Investments* (Continued)

Authorized Investments (Continued)

The Village is authorized to invest its funds as follows:

- 1. Banks, Qualified Public Depositories with a collateral pledge level of twenty-five percent or fifty percent;
- 2. U.S Treasury obligations and obligations the principal and interest of which are backed or guaranteed by the full faith and credit of the U.S Government;
- 3. Debt obligations, participations or other instruments issued or fully guaranteed by any U.S. Federal agency, instrumentality or government sponsored enterprise,
- 4. Supra-Nationals, U.S. dollar denominated debt obligations of a multilateral organization of governments where the U.S. is a shareholder and voting member with a minimum credit quality rating of A-1/P-1, AA-/Aa3 or equivalent,
- 5. U.S. dollar denominated corporate notes, bonds or other debt obligations issued or guaranteed by a domestic or foreign corporation, financial institution, non-profit or other entity with a minimum credit quality rating of A-1/P-1, A-/A3 or equivalent,
- 6. Obligations, including both taxable and tax-exempt, issued or guaranteed by any State, territory or possession of the United States, political subdivision, public corporation, authority, agency board, instrumentality or other unit of local government of any State or territory with a minimum credit quality rating of SP-1/MIG 1, A-/A3 or equivalent,
- 7. Mortgage-backed securities (MBS), backed by residential, multi-family or commercial mortgages, that are issued or fully guaranteed as to principal and interest by a U.S. Federal agency or government sponsored enterprise, including but not limited to pass-throughs, collateralized mortgage obligations (CMOs) and REMICs,
- 8. Asset-backed securities (ABS) whose underlying collateral consists of loans, leases or receivables, including but not limited to auto loans /leases, credit card receivables, student loans, equipment loans /leases, or home-equity loans with a minimum credit quality rating of A-1/P-1, AAA/Aaa or equivalent,
- 9. U.S. dollar denominated commercial paper issued or guaranteed by a domestic or foreign corporation, company, financial institution, trust or other entity, including both unsecured debt and asset-backed programs with a minimum credit quality rating of A-1/P-1 or equivalent,
- 10. Shares in open-end and no-load money market mutual funds, provided such funds are registered under the Investment Company Act of 1940 and operate in accordance with Rule 2a-7 with a minimum credit quality rating of AAAm/Aaa-mf or equivalent,
- 11. State, local government or privately-sponsored investment pools that are authorized pursuant to state law with a minimum credit quality rating of AAAm/Aaa-mf or equivalent.

# Notes to the Basic Financial Statements September 30, 2022

## NOTE 3 – DEPOSITS AND INVESTMENTS (Continued)

Investments (Continued)

Authorized Investments (Continued)

The Village General Employees' Retirement Fund is authorized to invest its funds as follows:

- 1. Fixed Income Securities
- · Treasury Bills and Money Market Funds
- Commercial Paper and Banker's Acceptances
- Certificates of Deposit
- Obligations of Non-U.S. governments and their subdivisions, agencies and governmentsponsored enterprises
- Yankee Bonds
- Obligations of international agencies or supranational entities
- Obligations issued by the U.S. Government, its agencies and instrumentalities
- Collateralized Mortgage-Backed Securities
- · Asset-Backed Securities
- Corporate Debt Securities, including convertible securities and corporate commercial paper
- Inflation-index bonds issued by corporations
- Structured notes, including hybrid or "indexed" securities, event-linked bonds and loan participations
- Delayed funding loans and revolving credit facilities
- · Bank certificates of deposit, fixed time deposits and bankers acceptances
- Debt securities, issued by states or local governments and their agencies, authorities and other instrumentalities

## 2. Equity Securities

- · Common Stocks
- Convertible Notes and Bonds
- Convertible Preferred Stocks
- · American Depository Receipts (ADRs) of Non-U.S. Companies
- · Stocks of Non-U.S. Companies (Ordinary Shares)
- Real Estate Investment Trusts (REITs)

## 3. Investment Types

- Open-Ended Mutual Funds
- Closed-end Mutual Funds
- Exchange Traded Funds
- Managed Separate Accounts
- Investment Partnerships
- Commingled Funds

# Notes to the Basic Financial Statements September 30, 2022

## NOTE 3 – DEPOSITS AND INVESTMENTS (Continued)

<u>Investments</u> (Continued)

Authorized Investments (Continued)

Investments of the Fire and Police Retirement Fund can consist of the following:

- 1. Time or savings accounts of a national bank, a state bank insured by the Federal Deposit Insurance Corporation, or a savings, building and loan association insured by the Federal Deposit Insurance Corporation;
- 2. Obligations issued by the U.S. Government, or an agency or instrumentality of the U.S. Government, as well as obligations guaranteed by agencies or instrumentalities of the U.S. Government, including mortgage-related or asset-backed securities;
- 3. Bonds, stocks, or any other evidence of indebtedness issued or guaranteed by a corporation organized under the laws of the United States, any state or organized territory of the United States, or the District of Columbia, provided:
  - a. The corporation is listed on any one (1) or more of the recognized national stock exchanges and holds a rating in one of the three (3) highest classifications by a major rating service; and
  - b. The Board shall not invest more than five (5) percent of its assets in the common stock, capital stock, bonds or indebtedness of any one (1) issuing company, nor shall the aggregate investment of in any one (1) issuing company exceed five (5) percent of the outstanding capital stock of that company, nor shall the aggregate of its investments in equities at cost exceed sixty (60) percent of the pension funds' assets;
- 4. Notwithstanding any provision of this section to the contrary, the Board is specifically authorized to invest in foreign securities to the extent authorized by Sections 175.071(1) and 185.06(1)(b), Florida Statutes;
- 5. Fixed income investments defined as preferred issues and fixed income securities provided all issues shall meet or exceed S&P's A or Moody's A credit rating;
- 6. Money market funds, defined as fixed income securities having a maturity of less than one year provided all issues shall meet or exceed S&P's A1 or Moody's P1 credit rating;
- 7. Bonds issued by the State of Israel;
- 8. Purchases in commingled real estate funds.

# Notes to the Basic Financial Statements September 30, 2022

# NOTE 4 – RECEIVABLES

Receivables at September 30, 2022, were as follows:

	General Fund	Country Club
Utility franchise fees & taxes	\$ 387,115	\$
Conroy Drive assessment	621	
Other accounts receivable	17,708	72,513
Total accounts receivable	\$ 405,444	\$ 72,513

## **NOTE 5 – CAPITAL ASSETS**

Capital Assets activity for the year ended September 30, 2022, was as follows:

# **Primary Government**

	Beginning			Ending
Governmental Activities:	Balance	Additions	Deletions	Balance
Capital assets not being depreciated:				
Land	\$ 2,055,889	\$	\$	\$ 2,055,889
Construction in progress	1,533,134	1,382,392	(36,578)	2,878,948
Capital assets being depreciated:				
Buildings	25,302,473	99,499	(49,990)	25,351,982
Improvements	17,463,070	1,508,203	(5,287,924)	13,683,349
Machinery and equipment	3,862,622	148,916	(121,275)	3,890,263
Vehicles	6,103,077	1,033,233	(467,816)	6,668,494
Total:	56,320,265	4,172,243	(5,963,583)	54,528,925
Less accumulated depreciation:				
Buildings	(7,398,827)	(702,727)	48,324	(8,053,230)
Improvements	(10,334,862)	(600,500)	4,928,270	(6,007,092)
Machinery and equipment	(1,964,882)	(402,439)	121,275	(2,246,046)
Vehicles	(3,280,157)	(672,683)	329,734	(3,623,106)
Total accumulated				
depreciation	(22,978,728)	(2,378,349)	5,427,603	(19,929,474)
Governmental activities	¢ 22 241 527	¢ 1.702.904	φ <i>(525</i> ,090)	¢ 24.500.451
capital assets, net	\$ 33,341,537	\$ 1,793,894	\$ (535,980)	\$ 34,599,451

The Governmental Activities transferred stormwater improvements with a net book value of \$359,654 to the Stormwater Utility Fund and a vehicle with a net book value of \$22,607 to the Country Club Fund.

# Notes to the Basic Financial Statements September 30, 2022

# NOTE 5 - CAPITAL ASSETS (Continued)

Depreciation expense was charged to functions/programs of the primary government as follows:

Governmental	antivition.
Governmentar	activities:

Lease - Vehicles

Total accumulated

depreciation/amortization

Business-type activities capital assets, net

General government			\$ 95,401	
Public safety	653,430			
Public works			507,183	
			·	
Community development			32,559	
Leisure services			1,089,776	
Total depreciation expense, gover	rnmental activities		\$ 2,378,349	
Business-type activities:	Beginning Balance	Additions	Deletions	Ending Balance
Capital assets not being	Bulunee	7 Idditions	Defetions	Вишнес
depreciated:				
Land	\$ 1,051,311	\$	\$	\$ 1,051,311
Construction in progress	51,766	191,646	(51,766)	191,646
Capital assets being depreciated:				
Buildings	1,142,411			1,142,411
Improvements	10,337,544	594,041		10,931,585
Machinery and equipment	374,544	97,057	(23,843)	447,758
Vehicles	23,619 22,607			
Intangible Right to Use				

Total:	12,981,195	1,391,010	(75,609)	14,296,596
Less accumulated depreciation/amortization:				
Buildings	(185,076)	(40,028)		(225,104)
Improvements	(5,830,939)	(993,423)		(6,824,362)
Machinery and equipment	(130,499)	(69,103)	19,602	(180,000)
Vehicles Intangible Right to Use	(23,619)	(5,319)		(28,938)
Lease - Vehicles		(121,415)		(121,415)

485,659

(7,379,819)

\$ 6,916,777

Depreciation expense of \$884,527 and \$22,984 was charged to the Country Club and Stormwater Utility Funds respectively. Amortization expense of \$121,415 was charged to the Country Club Fund.

\$ 6,811,062

(6,170,133) (1,229,288) 19,602

\$ 161,722 \$ (56,007)

Notes to the Basic Financial Statements September 30, 2022

# **NOTE 5 – CAPITAL ASSETS** (Continued)

Restatement for the implementation of GASB 87 as of October 1, 2021 related to the intangible right to use assets – vehicles was deemed insignificant

The General Fund is currently maintaining the Country Club building which is also capitalized in the Governmental Activities. The Village believes this building serves the community as a whole in addition to supporting the golf course activities. Once the 2006 promissory note of the country club enterprise fund is paid, rental payments for the use of the building will be started.

## NOTE 6 – LONG TERM LIABILITIES

# **Change in Long-Term Liabilities**

Long-term liability activity for the year ended September 30, 2022, was as follows:

	Beginning Balance	Additions	Reductions	Ending Balance	Amount Due Within One Year
Governmental activities:					
Direct borrowings and direct placements					
Loans payable	\$ 11,815,000	\$	\$ (900,000)	\$ 10,915,000	\$ 935,000
Contracts that transfer ownership	2,616,425	1,215,112	(378,543)	3,452,994	487,411
Total	14,431,425	1,215,112	(1,278,543)	14,367,994	1,422,411
OPEB (see Note 14)	846,364		(267,507)	578,857	
Net pension liability (see Note 9) Compensated absences	4,963,769		(4,963,769)		
payable	1,461,776	1,214,402	(1,209,958)	1,466,220	1,216,630
Total	\$ 21,703,334	\$ 2,429,514	\$(7,719,777)	\$ 16,413,071	\$ 2,639,041

Governmental activities other postemployment benefit obligations, compensated absences and net pension liabilities are expected to be paid out of the general fund.

# Notes to the Basic Financial Statements September 30, 2022

# NOTE 6 – LONG TERM LIABILITIES (Continued)

	Beginning Balance	Additions	Reductions	Ending Balance	Amount Due Within One Year
Business-type activities:					
Direct borrowings and direct placements					
Loans payable	\$ 936,310	\$	\$ (362,977)	\$ 573,333	\$ 378,185
Lease liability(see Note7)		485,659	(118,272)	367,387	160,229
OPEB(see Note 14)	36,185		(12,693)	23,492	
Net pension liability (see Note 9) Compensated absences	11,707		(11,707)		
payable	54,828	38,938	(35,596)	58,170	36,493
Total	\$ 1,039,030	\$ 524,597	\$ (541,245)	\$ 1,022,380	\$ 574,907

Restatement for the implementation of GASB 87 as of October 1, 2021 related to the lease liability was deemed insignificant.

## **Loans Payable from Direct Borrowings and Direct Placements**

# **\$4,893,673** Promissory Note

The Village Council adopted Resolution No. 23-2006 authorizing the issuance of a note in the amount of \$4,893,673 to finance certain capital expenditures relating to the municipal golf course and country club. The revenues of the Country Club are pledged to secure the loan. Principal and interest payments are due semi-annually in the amount of \$199,079, with a final maturity date of April 1, 2024.

# Notes to the Basic Financial Statements September 30, 2022

## NOTE 6 – LONG TERM LIABILITIES (Continued)

## \$4,893,673 Promissory Notes (Continued)

The interest rate on the loan is 4.11% and is subject to adjustment in the event of taxability of the interest on this note. As of September 30, 2022, the principal amount outstanding was \$936,310 and was for the purpose of business-type activities.

Annual debt service requirements to maturity are as follows:

Business-type activities:

Year Ending	Principal	Interest	Total
2023	\$ 378,185	\$ 19,974	\$ 398,159
2024	195,148	4,074	199,295
	\$ 573,333	\$ 24,048	\$ 597,381

The loan agreement requires that pledged revenues cover 100% of the debt service due plus the expenses, other than non-cash expenses, of owning and operating the Country Club.

The loan agreement includes a provision that upon the occurrence of any event of default, the bank may declare all obligations of the Village under the Loan Agreement and the Note to be immediately due and payable without further action of any kind and upon such declaration the Note and the interest accrued thereon shall become immediately due and payable.

## Non-Ad Valorem Revenue Notes, Series 2017

The Village Council adopted Resolution No. 2017-22 authorizing the issuance of Non-Ad Valorem Revenue Notes, Series 2017, in one or more Series in the aggregate Principal amount not to exceed \$15,000,000 to finance the cost of constructing and equipping a new country club clubhouse. The Notes are secured by a covenant to budget and appropriate legally available non-ad valorem revenues of the Village.

## Series 2017A

The Series 2017A is a tax-exempt issuance for \$8,900,000 with an interest rate of 3.19%, which is subject to adjustment in the event of taxability of the interest on this note. Interest is payable on June 1 and December 1 of each year beginning December 1, 2017. Principal payments start June 1, 2025 with the final payment on June 1, 2032.

# Notes to the Basic Financial Statements September 30, 2022

# NOTE 6 – LONG TERM LIABILITIES (Continued)

#### Non-Ad Valorem Revenue Note, Series 2017 (Continued)

This note may be prepaid in whole but not in part at any time after June 1, 2025, at a redemption price equal to 100% of the principal amount outstanding plus accrued interest through the redemption date. As of September 30, 2022, the principal amount outstanding was \$8,900,000 and was for the purpose of governmental-type activities.

#### Series 2017B

The Series 2017B is a taxable issuance for \$6,100,000 with an interest rate of 3.78%. Interest is payable on June 1 and December 1 of each year beginning December 1, 2017. Principal payments start June 1, 2018 with the final payment on June 1, 2025. This note may not be prepaid. As of September 30, 2022, the principal amount outstanding was \$2,915,000 and was for the purpose of governmental-type activities.

Annual debt service requirements to maturity for the Series 2017A and 2017B are as follows:

Year Ending	Principal	Interest	Total
2023	\$ 935,000	\$ 359,981	\$ 1,294,981
2024	970,000	324,734	1,294,734
2025	1,005,000	288,068	1,293,068
2026	1,040,000	255,360	1,295,360
2027	1,070,000	222,184	1,292,184
2028 - 2032	5,895,000	576,115	6,471,115
	\$ 10,915,000	\$ 2,026,442	\$ 12,941,442

The loan agreements include a provision that upon the occurrence of any event of default, the notes shall bear interest at the Default Rate so long as the event of default shall be continuing. The Default rate for the Series 2017A is 6% and the rate for the Series 2017B is 7%.

## **Governmental Activities - Contracts That Transfer Ownership**

The Village entered into contract agreements for the purpose of financing the purchase of vehicles. Principal and interest payments are due either quarterly or annually. As of September 30, 2022, the principal amounts outstanding were \$3,452,994 and the net book value of the equipment was \$3,548,803. Amortization is included with depreciation expense. The interest rates on the leases range from 1.74% to 7.25%.

The lease agreements include a provision that upon the occurrence of any event of default, the lessor may retake possession of the equipment under lease.

# Notes to the Basic Financial Statements September 30, 2022

# **NOTE 6 – LONG TERM LIABILITIES** (Continued)

## **Governmental Activities - Contracts That Transfer Ownership** (Continued)

Annual debt service requirements to maturity are as follows:

Year Ending	<u>Principal</u>	Interest	Total
2023	\$ 487,411	\$ 93,077	\$ 580,488
2024	526,211	73,372	599,583
2025	539,239	60,344	599,583
2026	477,540	47,015	524,555
2027	626,792	35,267	662,059
2028 - 2031	795,801	40,504	836,305
	\$ 3,452,994	\$ 349,579	\$ 3,802,573

## NOTE 7 – LEASES

Effective October 1, 2021, the Village implemented Governmental Accounting Standards Board Statement 87 (GASB 87), *Leases*. Restatement for the implementation of GASB 87 as of October 1, 2021 was deemed insignificant.

## Right to Use Lease

# **Huntington National Bank**

The Village has entered into a lease agreement with Huntington National Bank to lease eighty golf carts and three other vehicles for the Country Club Fund. The lease has a term of 36 months and is paid monthly from January 2022 to December 2024. The discount rate was 3% using the Village's estimated incremental borrowing rate.

Annual requirements to amortize long-term obligations and related interest as of September 30, 2022 are as follows:

Year Ending	Principal	Interest	Total
2023	\$ 160,229	\$ 8,830	\$ 169,059
2024	165,103	3,957	169,060
2025	42,055	210	42,265
	\$ 367,387	\$ 12,997	\$ 380,384

# Notes to the Basic Financial Statements September 30, 2022

## **NOTE 7 – LEASES** (Continued)

#### **Lessor Leases – General Fund**

# AT&T, Inc.

The Village has entered into a lease agreement with AT&T which allows the use of the Village's land for a transmission tower site. The initial term of the lease was for monthly payments over a 5-year period commencing on July 11, 2015, the agreement was subsequently amended for an additional 5-year period with the option to extend for 4 successive terms in 5 year increments with a 15% increase in monthly lease payments at every renewal. This extended the total term with renewals to June 11, 2045. The Village expects AT&T to exercise the renewal options. The discount rate was 3% using the Village's estimated incremental borrowing rate.

# **Sprint Corporation**

The Village has entered into a lease agreement with Sprint which allows the use of the Village's land for a transmission tower site. The initial term of the lease was for monthly payments over a 5-year period commencing on December 1, 1999, with three 5-year renewals. The agreement was subsequently amended for an additional four 5-year renewals. The discount rate was 3% using the Village's estimated incremental borrowing rate. This extended the total term with renewals to November 1, 2039. The Village expects Sprint to exercise the renewal options. The original agreement and subsequent amendment provided for annual increases in rent of 3% and a onetime increase of 10% in 2019. The discount rate was 3% using the Village's estimated incremental borrowing rate.

## Verizon Communications, Inc.

The Village has entered into a lease agreement with Verizon which allows the use of the Village's land for a transmission tower site. The initial term of the lease was for monthly payments over a 5-year period commencing on December 20, 2001, with three 5-year renewals. In July 2020 the agreement was amended for and additional 5-year period with three 5 year renewals. This extended the total term with renewals to November 20, 2041. The Village expects Verizon to exercise the renewal options. The original agreement and subsequent amendment provided for annual increases in rent of 3%. The discount rate was 3% using the Village's estimated incremental borrowing rate.

The General Fund is reporting a lease receivable of \$2,991,755 at September 30, 2022. For the fiscal year ended September 30, 2022, the General Fund reported lease revenue of \$149,509 and interest revenue of \$83,152 related to lease payments received.

# Notes to the Basic Financial Statements September 30, 2022

# **NOTE 7 – LEASES** (Continued)

#### **Lessor Leases – General Fund** (Continued)

The General Fund's amortization of lease payments receivable as of September 30, 2022, are as follows:

Year Ending	Principal	Interest	Total
2023	\$ 68,427	\$ 88,824	\$ 157,251
2024	73,972	86,695	160,667
2025	81,420	84,393	165,813
2026	92,534	81,781	174,315
2027	99,135	78,914	178,049
2028 - 2032	623,522	343,596	967,118
2033 - 2037	887,267	231,420	1,118,687
2038 - 2042	865,602	86,352	951,954
2043 - 2045	199,876	8,610	208,486
	\$ 2,991,755	\$ 1,090,585	\$ 4,082,340

## Lessor Leases -Country Club Fund

The Village is committed under a lease agreement as lessor of the food and beverage operations at the North Palm Beach Country Club. The Village is leasing the restaurant including indoor/outdoor bar, kitchen, snack bar, beverage and server station and designated storage areas as exclusive use premises together with non-exclusive rights to the use of the covered pavilion, covered front entry, pool deck, banquet room, event lawn, restrooms and other public areas in and around the Country Club to Farmer's Table LLC (Lessee). The initial term of the lease is five years and the lease shall automatically renew for additional five year terms unless either party gives the other party written notice of its intent not to renew at least one hundred and eighty days prior to the end of the term. Since the lease is cancelable by either party, the renewal terms are not taken into account when calculating the lease receivable.

During the initial term the base rent shall be \$8,333 per month. Beginning on the first date of any renewal term, the rent shall increase by 3% over the base rent payable for the immediately preceding twelve-month period. In addition to the base rent, the Lessee shall pay to the Village an amount equal to five percent of lessee's annual gross sales for Restaurant and Catering Services over Two Million Dollars. The lessee shall also pay 50% of the electric, water/ sewer, burglar alarm and natural gas of the premises and \$12,000 toward the ad valorem property taxes assessed by the Palm Beach County Property Appraiser and Tax Collector as a result of its operations during the first year and in subsequent years to pay an equivalent percentage of the total amount due.

# Notes to the Basic Financial Statements September 30, 2022

# **NOTE 7 – LEASES** (Continued)

#### **Lessor Leases – Country Club Fund**

The Country Club Fund is reporting a lease receivable of \$248,279 at September 30, 2022. For the fiscal year ended September 30, 2022, the Country Club reported lease revenue of \$94,937 and interest revenue of \$8,087. The Country Club Fund also received \$124,269 in supplemental rent and \$87,032 in utility and property tax reimbursements for the year ended September 30, 2022 under the terms of this lease agreement. Except for the interest revenue, the lease income is recorded in operating revenues as the Village believes restaurant operations are an integral part of running a Country Club.

The Country Club Fund's amortization of lease payments receivable as of September 30, 2022, are as follows:

Year Ending	Principal	Interest	Total
2023	\$ 93,835	\$ 6,165	\$ 100,000
2024	96,689	3,311	100,000
2025	57,755	578	58,333
	\$ 248,279	\$ 10,054	\$ 258,333

## NOTE 8 – RISK MANAGEMENT

The Village is exposed to various risks of loss related to torts: theft of, damage to, and destruction of assets; errors and omissions; and natural disasters.

The Village currently reports all of its risk management activities in the General Fund. Claims expenditures and liabilities are reported when it is probable that a loss has occurred and the amount of the loss can be reasonably estimated. These losses include an estimate of claims that have been incurred but not reported.

The Village is covered by Florida Statutes under the Doctrine of Sovereign Immunity which effectively limits the amount of liability of municipalities to individual claims of \$200,000/\$300,000 for all claims relating to the same incident. However, under certain circumstances, a plaintiff can seek to recover damages in excess of statutory limits by introducing a claims bill to the Florida Legislature. The limits addressed in Florida Statutes do not apply to claims filed in federal courts.

There have been no significant reductions in insurance coverage in the prior year. No settlements exceeded insurance coverage for the past three years.

Notes to the Basic Financial Statements September 30, 2022

## NOTE 9 – EMPLOYEE RETIREMENT PLANS

The Village maintains the following two separate single employer defined benefit plans: Village of North Palm Beach Fire and Police Retirement Fund (F&P), covering firefighters and police officers, and Village of North Palm Beach General Employees Retirement Fund (GERF), covering substantially all other full-time Village employees. Both plans are reported as pension trust funds and included as part of the Village's reporting entity. The Police and Fire Fund issued separate stand-alone financial statements for the year ended September 30, 2022, the report may be obtained from the Village Clerk, at the Village of North Palm Beach, 501 U.S. Highway 1, North Palm Beach, Florida 33408. The General Employees Plan does not issue separate financial statements.

Each plan has its own board that acts as plan administrator and trustee: The Fire and Police Retirement Fund Board of Trustees consists of five members (5); four (4) of whom were elected by a majority of the members of the plan. Two (2) of the elected members are certified firefighters of the Village and two (2) are certified police officers of the Village. The fifth member of the board is a legal resident of the Village and is appointed by the Village council. The General Employees Retirement Board consists of five members (5); two (2) of whom were employees elected by a majority of the members of the plan, two (2) of the members are a legal resident of the Village and appointed by the Village council, the two (2) council appointed members of the Board shall appoint a member of the general public who has never been employed by the Village to serve as the fifth member of the Board. Each plan's assets may only be used for the payment of benefits to the members and beneficiaries of the plan in accordance with the terms of each plan document. The costs of administering each plan are financed in the appropriate pension trust fund.

# SUMMARY OF SIGNIFICANT ACCOUNTING POLICIES

## All Retirement Plans

<u>Basis of Accounting</u>. The retirement plans are reported on the accrual basis of accounting. The plans' fiduciary net position have been determined on the same basis used by the pension plans. Plan member and state contributions are recognized as revenues in the period that the contributions are due. Employer contributions to each plan are recognized when due and the employer has made a formal commitment to provide the contributions. Benefits and refunds are recognized when due and payable in accordance with the terms of each plan.

Method Used to Value Investments. Investments are reported at fair value and are managed by third party money managers.

<u>Investments Concentrations.</u> There were no investments representing concentrations of 5% or more of net plan assets in investments that are not issued or guaranteed by the U.S. government.

Notes to the Basic Financial Statements September 30, 2022

# NOTE 9 – EMPLOYEE RETIREMENT PLANS (Continued)

#### PLAN DESCRIPTION, INVESTMENT AND CONTRIBUTION INFORMATION

The following schedule is provided for general information purposes only and is derived from the respective actuarial reports and Village information for the two retirement plans. Plan participants should refer to the appropriate source documents for more complete information on the plans.

	General Employees'	Fire and Police
Plan Description:		
Authority	Village Ordinance	Village Ordinance/State
Asset Valuation:		
Reporting	Fair Value	Fair Value
Legal Reserves	None	None
Long-Term Receivable	None	None
Internal/Participant Loans	None	None

Membership of each plan consisted of the following at October 1, 2021:

	<b>GERF</b>	<u>F&amp;P</u>
Inactive Plan Members or Beneficiaries		
currently receiving benefits	47	33
Inactive Plan Members entitled to but		
not yet receiving benefits	35	16
Active Plan Members	<u>20</u>	<u>51</u>
Total	<u>102</u>	100
General Employees' Retirement System		

Plan Description. The plan is established under Code of Ordinances for the Village of North Palm Beach, Florida, Part II, Chapter 2, and was most recently amended under Ordinance No. 2010-07. The Plan is also governed by certain provisions of Part VII, Chapter 112, Florida Statutes and the Internal Revenue Code. The Plan provides retirement benefits as well as death benefits. All full time general employees who are not sworn police officers or firefighters shall become members of the system on October 1st following completion of 12 months of employment as a condition of employment. For those employees retired before February 1, 1982, those employees hired after September 30, 2000, or those employees hired before October 1, 2000, who elect to contribute an extra 2%, a 3% Cost of Living increase is paid annually from the Plan. Authority to establish and amend the benefit provisions of the plan rests with the Village Council.

Notes to the Basic Financial Statements September 30, 2022

## NOTE 9 – EMPLOYEE RETIREMENT PLANS (Continued)

General Employees' Retirement System (Continued)

All benefits vest based on the following years of credited service:

Years of	
Credited Service	Vested %
Under 5	0%
5 or 6	50%
7 or 8	75%
9 or more	100%

Employees become eligible for normal retirement benefits after attaining the age of 60 and completing nine years of credited service, or attaining the age of 65 (depending on employee contribution rate). The normal retirement benefit consists of a life annuity, options available, (subject to cost of living increases not to exceed 3% a year), of either 2%, 2.25%, or 2.5% (depending on employee contribution rate) of Average Monthly Earnings (AME) times credited service up to 20 years plus 1% of AME times credited service over 20 years. Early retirement benefits can be received at age 55. The benefit is determined as for normal retirement and payable at normal retirement date or payable immediately after reduction by 5% for each year by which the benefit commencement date precedes the normal retirement date. If an active member dies, his beneficiary receives a refund of member contributions without interest. For a member who is age 55 and has at least five years of service but who dies before commencement of retirement benefits, a monthly benefit is payable to the designated beneficiary; the benefit is calculated as though the member had retired on his date of death and payable according to the option elected by the employee. For an active member who has at least five years of credited service and dies prior to reaching normal retirement date, a benefit equal to his vested accrued benefit will be paid to his beneficiary for ten years.

If an employee terminates his employment, he is entitled to the following:

- With less than five years of credited service, a refund of member contributions without interest and no other benefit.
- With five or more years of credited service, a refund of member contributions, the vested accrued benefit payable at normal retirement date or at any time after age 55 is attained, with the benefit being subject to the same reduction as for early retirement benefits. The vesting schedule is listed above.

"Average Monthly Earnings" is the average during the 5 years within the last 10 years of employment which produces the highest average.

Notes to the Basic Financial Statements September 30, 2022

## NOTE 9 – EMPLOYEE RETIREMENT PLANS (Continued)

<u>General Employees' Retirement System</u> (Continued)

"Credited Service" consists of the total number of years and fractional parts of years of actual service with the Village and shall apply to an employee whose employment is terminated with the Village and who recommences fulltime employment within two years from the date of termination.

<u>Asset Allocation</u>. The plan's adopted asset allocation policy as of September 30, 2022, is as follows:

Asset Class	Target Allocation
Domestic equity	42%
International equity	18
Domestic bonds	40
Total	100%

<u>Rate of Return</u>. For the year ended September 30, 2022, the annual money-weighted rate of return on Pension Plan investments, net of pension plan investment expense, was -17.51 percent. The money-weighted rate of return expresses investment performance, net of investment expense, adjusted for the changing amounts actually invested.

<u>Contributions</u>. General employees may contribute 6%, 4%, 2% or 0% of earnings as elected by the employee, with the retirement benefit received being based on the amount contributed. The Village is required to contribute the amount necessary to fund the Plan properly according to the Plan's actuary. Contribution requirements of plan members and the Village are established and may be amended by the Village Council.

#### Fire and Police Retirement System

Plan Description. The plan is established under Code of Ordinances for the Village of North Palm Beach, Florida, Part II, Chapter 2, and was most recently amended under Ordinance No. 2019-11. The Plan is also governed by certain provisions of Part VII, Chapter 112, Florida Statutes and the Internal Revenue Code. The plan provides retirement benefits as well as death and disability benefits. All benefits vest after ten years of credited service. All fulltime police officers or firefighters are eligible for membership immediately upon hire. Previously, members were not eligible until October 1st following completion of 12 months of employment. Cost of living adjustments (COLA) are provided annually each October 1, to reflect changes in CPI (subject to maximum increases or decreases of 3% per year). Authority to establish and amend the benefit provisions of the plan rests with the Village Council. Employees become eligible for normal retirement benefits after attaining the age of 55, or the date on which the member attains age 52 and 25 credited years of service.

Notes to the Basic Financial Statements September 30, 2022

### NOTE 9 – EMPLOYEE RETIREMENT PLANS (Continued)

Fire and Police Retirement System (Continued)

The normal retirement benefit consists of ten years certain and life thereafter, with other options available, (subject to cost of living adjustments not to exceed 3% a year), of 2.75% of AME times the years of credited services starting 10/1/18; for years prior to 10/1/18 the percentage is 2.5%; with a maximum benefit of 75% of AME. For police officers the benefit accrual rate will increase to 3.0% effective 10/1/22. The maximum benefit will increase to 80% effective 10/1/22. Members are eligible for non-service connected disability, after ten years of credited service and a total and permanent disability. For service connected disability, a total and permanent disability with no service requirement, the disability benefit consists of a ten-year certain and life annuity that can be provided by the single-sum value of the member's accrued pension benefit, but is at least 42% of AME for service connected disability and at least 25% of AME for non-service connected disability. See the description of the General Employees' Retirement System for the remainder of the benefits, except that early retirement and termination benefits for vested members can be received at age 50 and the Deferred Retirement Option Plan (DROP) as describe below.

The Plan contains a DROP whereupon the member could retire from the pension plan but continue employment with the Village for an additional maximum period of up to five years. The retirement benefit is immediately calculated and the monthly benefit is allocated to the DROP account. The actual rate of investment return is credited to the account, but no less than 0.00% or more than 6.4%. Once a participant elects this option, he is no longer eligible for disability or pre-retirement benefits. The Plan's guidelines for the DROP are designed to adhere to IRS regulations. At September 30, 2022, there was \$852,332 in the DROP, this amount is included in both the Total Pension Liability and the Plan Fiduciary Net Position. Additional information about the DROP can be obtained from the ordinance.

<u>Asset Allocation</u>. The plan's adopted asset allocation policy as of September 30, 2022, is as follows:

Asset Class	<u>Target Allocation</u>
Domestic equity	55%
International equity	10
Domestic bonds	25
Real estate	_10_
Total	100%

<u>Rate of Return</u>. For the year ended September 30, 2022, the annual money-weighted rate of return on Pension Plan investments, net of pension plan investment expense, was -14.09 percent. The money-weighted rate of return expresses investment performance, net of investment expense, adjusted for the changing amounts actually invested.

Notes to the Basic Financial Statements September 30, 2022

## NOTE 9 – EMPLOYEE RETIREMENT PLANS (Continued)

*<u>Fire and Police Retirement System</u>* (Continued)

Contributions. Firefighter members are required to contribute 7.00% of their basic compensation to the plan. This will be increased to 7.5% effective 10/1/22, 8% effective 10/1/23 and 8.5% effective 10/1/24. Police Officer members are required to contribute 7.00% of their basic compensation to the plan. This will be increased to 8.5% effective 10/1/22 and 10% effective 10/1/23. Members enrolled in the DROP shall contribute 4% of earnings (3% allocated to the DROP account and 1% remaining in Plan assets). The Village is required to contribute the remaining amount to fund the plan using the Entry Age Actuarial Cost Method. Contribution requirements of plan members and the Village are established and may be amended by the Village Council.

The Florida Constitution requires local governments to make the actuarially determined contribution. The Florida Division of Retirement reviews and approves each local government's actuarial report prior to its being approved for use for funding purposes. Additionally, the State collects locally authorized insurance premium surcharges which can only be distributed after the State has ascertained that the local government has met its actuarial funding requirement for the then most recently completed fiscal year. Contributions to the Plan from the State of Florida totaled \$414,511 during the fiscal year ended September 30, 2022.

#### All Retirement Plans

<u>Net Pension Liability.</u> The components of net pension liability of the Village on September 30, 2022, were as follows:

	General Employees	Fire and Police
Total pension liability	\$ 19,191,970	\$ 38,026,356
Plan fiduciary net position	(16,267,288)	(30,075,729)
Village's net pension liability(asset)	\$ 2,924,682	\$ 7,950,627
Plan fiduciary net position as a percentage of total pension liability	84.76%	79.09%

Notes to the Basic Financial Statements September 30, 2022

## **NOTE 9 – EMPLOYEE RETIREMENT PLANS** (Continued)

All Retirement Plans (Continued)

<u>Actuarial Assumptions.</u> The total pension liability was determined by an actuarial valuation as of October 1, 2021 updated to September 30, 2022 using the following actuarial assumptions applied to the September 30, 2022 measurement period.

	General Employees	Fire and Police
Inflation	2.40%	2.50%
Salary increases	Service based	Service based
Investment rate of return Mortality	6.25%	7.45% PubS.H-2010 for
·	The same version of Pub-2010 Headcount weighted tables as used the FRS in their 7/1/20 Actuarial Valuation	Employees, set forward one year

The long-term expected rate of return on pension plan investments was determined using a building-block method in which best-estimate ranges of expected future real rates of return (expected returns, net of pension plan investment expenses and inflation) are developed for each major asset class. These ranges are combined to produce the long-term expected rate of return by weighting the expected future real rates of return by the target asset allocation percentage and by adding expected inflation. Best estimates of arithmetic real rates of return for each major asset class included the pension plan's target asset allocation as of September 30, 2022, are summarized in the following table:

	Long-Term Expected Real Rate of			
Asset Class	Return			
	General	Fire and		
	Employees	Police		
Domestic equity	9.44%	7.50%		
International equity	10.07%	8.50%		
Domestic bonds	4.20%	2.50%		
Real estate	N/A	4.50%		

Notes to the Basic Financial Statements September 30, 2022

## NOTE 9 – EMPLOYEE RETIREMENT PLANS (Continued)

## All Retirement Plans (Continued)

Discount Rate. The discount rate used to measure the total pension liability was 6.25 percent for the General Employees Retirement Fund and 7.45 percent for the Fire and Police Retirement Fund. The projection of cash flows used to determine the discount rates assumed that plan member contributions will be made at the current contribution rate and that sponsor contributions will be made at rates equal to the difference between actuarially determined contribution rates and the member rate. Based on those assumptions, the pension plans' fiduciary net position was projected to be available to make all projected future benefit payments of current plan members. Therefore, the long-term expected rate of return on pension plan investments was applied to all periods of projected benefit payments to determine the total pension liability.

<u>Sensitivity of the Net Pension Liability to Changes in the Discount Rate.</u> The following presents the net pension liabilities of the Village, calculated using the discount rates above, as well as what the Village's net pension liabilities would be if it were calculated using a discount rate that is one percentage-point lower or one percentage-point higher than the current rate.

## General Employees' Retirement System

		Current Discount	
	1% Decrease	Rate	1% Increase
	5.25%	6.25%	7.25%
Village's net pension liability	\$ 5,317,868	<u>\$ 2,924,682</u>	<u>\$ 931,847</u>
Fire and Police Retirement System			
		Current	
		Discount	
	1% Decrease	Rate	1% Increase
	6.45%	7.45%	8.45%
Village's net pension liability	<u>\$ 13,368,236</u>	<u>\$ 7,950,627</u>	<u>\$ 3,495,254</u>

### All Retirement Plans

The Village's total pension liability, plan fiduciary net position, net pension liability, pension related deferred outflows and inflows, and pension expense for the fiscal year ended September 30, 2022, are reported using a measurement date of September 30, 2021. The above information on the plan required by GASB 67 are reported using a measurement date of September 30, 2022.

Notes to the Basic Financial Statements September 30, 2022

# NOTE 9 – EMPLOYEE RETIREMENT PLANS (Continued)

All Retirement Plans (Continued)

<u>Actuarial Assumptions.</u> The total pension liability was determined by an actuarial valuation as of October 1, 2020 updated to September 30, 2021 using the following actuarial assumptions applied to the September 30, 2021, measurement period.

	General Employees	Fire and Police
Inflation	2.40%	2.50%
Salary increases	Service based	Service based
Investment rate of return Mortality	6.25%	7.45% PubS.H-2010 for
·	The same version of Pub-2010 Headcount weighted tables as used the FRS in their 7/1/19 Actuarial Valuation	Employees, set forward one year

The long-term expected rate of return on pension plan investments was determined using a building-block method in which best-estimate ranges of expected future real rates of return (expected returns, net of pension plan investment expenses and inflation) are developed for each major asset class. These ranges are combined to produce the long-term expected rate of return by weighting the expected future real rates of return by the target asset allocation percentage and by adding expected inflation. Best estimates of arithmetic real rates of return for each major asset class included the pension plan's target asset allocation as of September 30, 2021, are summarized in the following table:

	Target		Long-Term Expected Real	
Asset Class	Allocation		Rate of I	Return
	General	Fire and	General	Fire and
	Employees	Police	Employees	Police
Domestic equity	45%	55%	6.75%	7.50%
International equity	15	10	6.50%	8.50%
Domestic bonds	40	25	2.50%	2.50%
Real estate	N/A	10	N/A	4.50%
Total	<u>100%</u>	<u>100%</u>		

Notes to the Basic Financial Statements September 30, 2022

## NOTE 9 – EMPLOYEE RETIREMENT PLANS (Continued)

## All Retirement Plans (Continued)

<u>Discount Rate.</u> The discount rate used to measure the total pension liability was 6.25 percent for the General Employees Retirement Fund and 7.45 percent for the Fire and Police Retirement Fund. The projection of cash flows used to determine the discount rates assumed that plan member contributions will be made at the current contribution rate and that sponsor contributions will be made at rates equal to the difference between actuarially determined contribution rates and the member rate. Based on those assumptions, the pension plans' fiduciary net position was projected to be available to make all projected future benefit payments of current plan members. Therefore, the long-term expected rate of return on pension plan investments was applied to all periods of projected benefit payments to determine the total pension liability.

## General Employees' Retirement System

### Changes in Net Pension Liability

Using a measurement date of September 30, 2021, the components of the net pension liability reported by the Village at September 30, 2022, were as follows:

	Total Pension Liability	Fiduciary Net Position	Net Pension Liability(asset)
Description	(a)	(b)	(a)-(b)
Balances at September 30, 2020	\$ 18,440,365	\$ 17,990,079	\$ 450,286
Changes due to:			
Service cost	211,929		211,929
Interest	1,232,553		1,232,553
Difference between expected			
and actual experience	(29,429)		(29,429)
Changes of Assumptions	(283,447)		(283,447)
Employer contributions		197,770	(197,770)
Employee contributions		76,595	(76,595)
Benefit payments and refunds	(784,490)	(784,490)	
Net investment income		3,135,663	(3,135,663)
Administrative expenses		(74,760)	74,760
Total changes	347,116	2,550,778	(2,203,662)
Balances at September 30, 2021	\$ 18,787,481	\$ 20,540,857	\$ (1,753,376)

## Notes to the Basic Financial Statements September 30, 2022

## **NOTE 9 – EMPLOYEE RETIREMENT PLANS** (Continued)

General Employees' Retirement System (Continued)

The mortality tables, the assumed rates of retirement, withdrawal rate, salary increases, and cost of living adjustments were all updated and the investment return assumption was reduced from 6.75% to 6.25% which decreased the pension liability of the General Employees plan by \$283,447.

Plan fiduciary net position as a	
percentage of total pension liability	109.33%

## Sensitivity of the Net Pension Liability to Changes in the Discount Rate

		Current	
		Discount	
	1% Decrease	Rate	1% Increase
	5.25%	6.25%	7.25%
Village's net pension liability	\$ 683,222	\$ (1,753,376)	\$ (3,776,585)

## Pension expense and deferred outflows and inflows of resources

For the fiscal year ended September 30, 2022, the Village recognized pension expense of \$(608,189). In addition, the Village reported deferred outflows of resources and deferred inflows of resources related to the Plan from the following sources:

Description	O	Deferred Outflows Resources		Deferred Inflows Resources
Net difference between projected and actual earnings on plan investments	\$		\$	1,654,710
Differences between expected and actual	Ψ		Ψ	1,03-7,710
experience				9,810
Assumption changes				94,482
Village plan contributions subsequent				
to the measurement date		165,928		
Total	\$	165,928	\$	1,759,002

Notes to the Basic Financial Statements September 30, 2022

# NOTE 9 – EMPLOYEE RETIREMENT PLANS (Continued)

<u>General Employees' Retirement System</u> (Continued)

Pension expense and deferred outflows and inflows of resources (Continued)

The deferred outflows of resources totaling \$165,928 resulting from Village contributions to the plan subsequent to the measurement date, will be recognized as a reduction of the net pension liability in the subsequent fiscal year. Other amounts reported as deferred outflows of resources and deferred inflows of resources related to the plan will be recognized in pension expense as follows:

Year ended September 30:	_	Amount
2022	\$	(523,255)
2023		(385,753)
2024		(461,781)
2025		(388,213)
2026		
Thereafter		
	\$	(1,759,002)

## Fire and Police Retirement System

Sensitivity of the Net Pension Liability to Changes in the Discount Rate

		Current Discount	
	1% Decrease	Rate	1% Increase
	6.45%	7.45%	8.45%
Village's net pension liability	\$ 4,481,219	\$ (374,601)	\$ (4,372,496)

## Notes to the Basic Financial Statements September 30, 2022

# NOTE 9 – EMPLOYEE RETIREMENT PLANS (Continued)

*Fire and Police Retirement System* (Continued)

## Changes in Net Pension Liability

Using a measurement date of September 30, 2021, the components of the net pension liability reported by the Village at September 30, 2022, were as follows:

	Total Pension Liability	Fiduciary Net Position	Net Pension Liability(asset)
Description	(a)	(b)	(a)-(b)
Balances at September 30, 2020	\$ 32,833,494	\$ 28,308,304	\$ 4,525,190
Changes due to:			
Service cost	1,026,423		1,026,423
Interest	2,574,829		2,574,829
Differences between expected and actual experience	(1,956,361)		(1,956,361)
Change of benefit terms			
Change of assumptions	464,035		464,035
Employer contributions		754,690	(754,690)
Employer contributions-state		350,777	(350,777)
Employee contributions		383,070	(383,070)
Employee contributions buy back	3,498	3,498	
Benefit payments and refunds	(841,165)	(841,165)	
Net investment income		5,607,643	(5,607,643)
Administrative expenses		(87,463)	87,463
Total changes	1,271,259	6,171,050	(4,899,791)
Balances at September 30, 2021	\$ 34,104,753	\$ 34,479,354	\$ (374,601)
Plan fiduciary net position as a percentage of total pension liability	101.10%	-	

The investment return assumption was reduced from 7.70% to 7.45% along with changes to the salary increase rates, normal retirement rates and the assumed rates of withdrawal, which increased the pension liability of the Fire and Police plan by \$464,035.

Notes to the Basic Financial Statements September 30, 2022

# NOTE 9 – EMPLOYEE RETIREMENT PLANS (Continued)

*Fire and Police Retirement System* (Continued)

## Pension expense and deferred outflows and inflows of resources

For the fiscal year ended September 30, 2022, the Village recognized pension expense of \$361,193. In addition, the Village reported deferred outflows of resources and deferred inflows of resources related to the Plan from the following sources:

		Deferred Outflows	Deferred Inflows	
Description	of Resources of Resour		Resources	
Net difference between projected and actual				
earnings on plan investments	\$		\$	1,722,084
Differences between expected and actual				
experience		332,956		1,848,036
Change of assumptions		688,220		1,144,020
Village plan contributions subsequent				
to the measurement date		1,077,197		
Total	\$	2,098,373	\$	4,714,140

The deferred outflows of resources totaling \$1,077,197 resulting from Village contributions to the plan subsequent to the measurement date, will be recognized as a reduction of the net pension liability in the subsequent fiscal year. Other amounts reported as deferred outflows of resources and deferred inflows of resources related to the plan will be recognized in pension expense as follows:

Year ended September 30:	<u> </u>	Amount
2022	\$	(627,995)
2023		(661,308)
2024		(896,559)
2025		(923,566)
2064		(287,571)
Thereafter		(295,965)
	\$	(3,692,964)

Notes to the Basic Financial Statements September 30, 2022

## **NOTE 9 – EMPLOYEE RETIREMENT PLANS** (Continued)

# All Retirement Plans

### Summarized information

The Village's total pension liability, plan fiduciary net position, net pension liability, pension related deferred outflows and inflows, and pension expense for the fiscal year ended September 30, 2022, using a measurement date of September 30, 2021, are as follows:

	General Employees	Fire and Police	Total
	Ф 10 707 401	Φ 24 104 752	Ф. 52.002.224
Total pension liability	\$ 18,787,481	\$ 34,104,753	\$ 52,892,234
Plan fiduciary net position	20,540,857	34,479,354	55,020,211
Net pension liability(asset)	(1,753,376)	(374,601)	(2,127,977)
Deferred outflows of resources	165,928	2,098,373	2,264,301
Deferred inflows of resources	1,759,002	4,714,140	6,473,142
Pension expense	(608,189)	361,193	(246,996)
Accounts Payable	-	-	-

## **NOTE 10 – ON-BEHALF PAYMENTS**

The state makes a contribution to the Fire and Police Officers' Retirement System from the firefighters' and police officers' Insurance Premium Tax. For the fiscal year ended September 30, 2022, \$414,512 was recorded as revenues and expenditures in the On-Behalf Pension Contribution Special Revenue Fund relating to on-behalf payments received from the state.

Notes to the Basic Financial Statements September 30, 2022

# NOTE 11 – PENSION PLAN FINANCIAL INFORMATION

Generally accepted accounting principles (GAAP) requires that financial statements for individual pension plans be presented in the notes to the financial statements of the primary government if separate GAAP financial reports have not been issued. The General Employees' pension fund does not have a separate GAAP report issued, and the financial information as of September 30, 2022, is presented below.

### STATEMENT OF FIDUCIARY NET POSITION

STATEMENT OF I	General Employees' Pension		
Assets			
Cash and cash equivalents	\$ 270,984		
Investments:			
Domestic equity securities	2,041,905		
International equity securities	1,427,839		
U.S. Government and agencies	1,370,777		
Municipal bonds	932,212		
Domestic corporate bonds	1,859,564		
International corporate bonds	245,421		
Domestic equity income ETF	2,602,239		
International equity ETF	671,219		
Fixed income mutual funds	1,699,649		
Domestic equity mutual funds	2,329,589		
International equity mutual funds	787,810		
Accrued dividends and interest	50,723		
Prepaids	3,617		
Total assets	16,293,548		
Liabilities			
Accounts payable	26,260		
Total liabilities	26,260		
Net position			
Held in trust for pension benefits and			
other purposes	\$ 16,267,288		

Notes to the Basic Financial Statements September 30, 2022

General

## NOTE 11 – PENSION PLAN FINANCIAL INFORMATION (Continued)

#### STATEMENT OF CHANGES IN FIDUCIARY NET POSITION

	Employees' Pension		
Additions			
Contributions			
Employer	\$	165,928	
Plan members	-	68,012	
Total contributions		233,940	
Investment earnings			
Dividends and interest	352,113		
Change in the fair value			
of investments	(3,853,763)		
Less investment expense	84,680		
Total investment earnings	(3,586,330)		
Total additions	(3,352,390)		
Deductions			
Administration		66,486	
Refund of member contributions			
Benefits	854,693		
Total deductions	921,179		
Change in net position	(4,273,569)		
Net position - beginning		20,540,857	
Net position - ending	\$ 16,267,288		

#### **NOTE 12 – DEFINED CONTRIBUTION PLAN**

Effective October 1, 2006, all employees of the Village may participate in one of four Money Purchase Plans that are qualified Defined Contribution Plans adopted under the provisions of Internal Revenue Code Section 401(a). The four pension plans include Village Manger, Directors, General Employees, and Municipal Employees. The defined contribution plans are administered by International City/County Management Association and Retirement Corporation (ICMA-RC). The ICMA-RC is a nonprofit corporation organized and existing under the laws of the State of Delaware. Contribution requirements of employees' and the Village are established and may be amended by the Village Council.

The vesting period for each defined contribution plan is five years, with a vesting of zero percent in the first year, and a vesting of twenty-five percent for each year thereafter. While the plans will not provide for retroactive funding, the vesting period shall run from each employee's original date of hire. If an employee terminates before becoming fully vested, forfeited amounts will be used to reduce future Village contributions. No loans are permitted by the plan.

Notes to the Basic Financial Statements September 30, 2022

## NOTE 12 – DEFINED CONTRIBUTION PLAN (Continued)

The normal retirement age for the plan shall be age sixty. There is no waiting period for participation in the plan. The minimum age for participation is eighteen. The Village contributes 15% of participant earnings for the plan year. Earnings include regular and bonus compensation, but do not include overtime or commissions. Employee contributions are voluntary, after-tax contributions that are not matched by the Village. Employees may contribute 3%, 5%, 10%, or 15% of earnings to the plan. Contributions are remitted to the trusts every payroll period.

The Village's activities do not meet the criteria for inclusion in the fiduciary funds of a government.

Plan detail for participating employees at September 30, 2022, is listed below:

	Village		General	Municipal
	Manager	Directors	Employees	Employees
Employee contributions	\$ 4,883	\$ 70,034	\$ 93,164	\$ 72,965
Village pension expense	24,413	138,067	238,979	192,814
Forfeitures	-	-	11,113	22,877
Payable as of fiscal year end	-	-	-	-

## NOTE 13 – DEFERRED COMPENSATION PLAN ASSETS

Employees of the Village may participate in a deferred compensation plan adopted under the provisions of Internal Revenue Code Section 457 (Deferred Compensation Plans with Respect to Service for State and Local Governments).

The deferred compensation plan is available to all employees of the Village. Under the plan, employees may elect to defer a portion of their salaries and avoid paying taxes on the deferred portion until the withdrawal date. The deferred compensation amount is not available for withdrawal by employees until termination, retirement, death, or unforeseeable emergency. A third party administers the deferred compensation plan.

The Village's activities do not meet the criteria for inclusion in the fiduciary funds of a government.

Notes to the Basic Financial Statements September 30, 2022

### NOTE 14 – OTHER POSTEMPLOYMENT BENEFITS

#### General Information about the OPEB Plan

Effective October 1, 2016, the Village implemented Governmental Accounting Standards Board Statement 75 (GASB 75), Accounting and Financial Reporting for Postemployment Benefits Other Than Pensions. Retirees of the Village pay an amount equal to the actual premium for health insurance charged by the carrier. The premium charged includes an implied subsidy, as the amount charged for all participants (active employee or retiree) is the same, regardless of age. Under GASB 75, an implied subsidy is considered other post-employment benefits (OPEB).

The following describes the Village's OPEB Provisions:

## Plan Description

The Village provides a single employer defined benefit health care plan to all of its employees and the plan is administered by the Village. The plan has no assets and does not issue a separate financial report.

## **Benefits Provided**

The plan allows its employees and their beneficiaries, to continue to obtain health and dental benefits upon retirement. The normal retirement age for police and firefighters is 55 or 52, depending on the option selected by the employee and the normal retirement age for all other Village employees is either age 60 or 65, depending on the option selected by the employee. The benefits of the plan are in accordance with Florida Statutes, which are the legal authority for the plan. The plan has no assets and does not issue a separate financial report.

#### **Employees Covered by Benefit Terms**

At September 30, 2022, the date of the last actuarial valuation, the following employees were covered by benefit terms:

Participants	
Active employees	123
Inactive employees currently receiving benefits	3
Inactive employees entitled to but not receiving benefits	-
Total	126

## Notes to the Basic Financial Statements September 30, 2022

## **NOTE 14 – OTHER POSTEMPLOYMENT BENEFITS** (Continued)

<u>Contribution Requirements</u>: The Village does not make direct contributions to the plan on behalf of retirees. Retirees and their beneficiaries pay the same group health rates as active employees. However, the Village's actuaries, in their actuarial valuation, calculate an offset to the cost of these benefits as an employer contribution, based upon an implicit rate subsidy. This offset equals the total annual age-adjusted costs paid by the Village, or its active employees, for coverage of the retirees and their dependents net of the retiree's own payments for the year.

## **Total OPEB Liability**

The Village's total OPEB liability of \$602,349 was measured as of September 30, 2022 and was determined by the actuarial valuation as September 30, 2022.

## Actuarial Assumptions and Methods

The total OPEB liability was determined using the following actuarial assumptions and other methods:

Valuation Date: September 30, 2022

Measurement Date: September 30, 2022

Discount Rate: 4.40% per annum

Source Bond Buyer GO 20-Bond Municipal Index

Salary Increase Rate: Service based between 2.4% to 8% per annum

Health Care Trend Rate: An initial rate of 5.75% decreasing to an ultimate

rate of 3.99%.

Inflation Rate: 2.25%

Marriage Rate/Participation: The assumed number of eligible dependents is

based on the current portions of single and family contracts in the census provided. The spousal

participation assumed at retirement is 75%.

Actuarial Cost Method: Entry Age Normal based on level percentage of

projected salary.

Amortization Method: Experience/Assumptions gains and losses are

amortized over the closed period of 9 years starting on October 1, 2017, equal to the average remaining service of active and inactive plan

members (who have no future service).

## Notes to the Basic Financial Statements September 30, 2022

## NOTE 14 – OTHER POSTEMPLOYMENT BENEFITS (Continued)

Actuarial Assumptions and Methods (Continued)

Plan Participation Percentage: The participation percentage is the assumed rate

of future eligible retirees who elect to continue health coverage at retirement. It is assumed that 20% of employees elect coverage. This assumes that a one-time irrevocable election to participate

is made at retirement.

Mortality Rates: The PUB-2010 Generational tables used are

projected by Scale MP-2018. Adjustments to the referenced table are based on the results of a

statewide experience study from 2013-2018.

## **Discount Rate**

The Village does not have a dedicated Trust to pay retiree healthcare benefits. Per GASB 75, the discount rate is a yield or index rate for 20-year, tax-exempt municipal bonds. As a result, the calculation used a rate of 4.40%.

### Changes in the Total OPEB Liability

	Total OPEB Liability		
Balance at September 30, 2021	\$	882,549	
Changes for the Year:			
Service Cost		77,845	
Interest Cost		20,623	
Difference between expected and actual			
experience		(102,114)	
Changes of Assumptions and Other Inputs		(239,114)	
Benefit Payments		(37,440)	
Net Change in Total OPEB Liability		(280,200)	
Balance at September 30, 2022	\$	602,349	

Notes to the Basic Financial Statements September 30, 2022

## **NOTE 14 – OTHER POSTEMPLOYMENT BENEFITS** (Continued)

## Changes in Assumptions

The discount rate was 2.19% at 10/1/21 and 4.40% at 9/30/22. The coverage acceptance rate was lowered from 25% to 20%.

### Sensitivity of the Total OPEB Liability to Changes in the Discount Rate

The following presents the total OPEB liability of the Village, as well as what the Village's total OPEB liability would be if it were calculated using a discount rate that is 1-percentage-point lower or 1-percentage-point higher then the current discount rate:

	1.09	% Decrease	Discount Rate		1.09	% Increase
	(	(3.40%)		(4.40%)		(5.40%)
Total OPEB Liability	\$	650,238	\$	602,349	\$	558,373

### Sensitivity of the Total OPEB Liability to Changes in the Healthcare Trend Rates

The following presents the total OPEB liability of the Village, as well as what the Village's total OPEB liability would be if it were calculated using healthcare cost trends that are 1-percentage-point lower or 1-percentage-point higher (then the current healthcare cost trend rates:

	Healthcare cost					
	1.0% Decrease		Trend Rates		1.0% Increase	
Total OPEB Liability	\$	541,843	\$	602,349	\$	673,215

## OPEB Expense and Deferred Outflows and Inflows of Resources Related to OPEB

For the year ended September 30, 2022, the Village recognized OPEB expense of \$(291,620). At September 30, 2022, the Village reported deferred outflows of resources and deferred inflows of resources related to OPEB from the following sources:

	De	ferred	L	Deferred
	Ou	tflows	]	Inflows
	of Re	esources	of l	Resources
Changes of Assumptions/Inputs	\$	50,241	\$	1,099,471
Differences Between Expected and Actual Experience				598,536
Total	\$	50,241	\$	1,698,007

Notes to the Basic Financial Statements September 30, 2022

## **NOTE 14 – OTHER POSTEMPLOYMENT BENEFITS** (Continued)

OPEB Expense and Deferred Outflows and Inflows of Resources Related to OPEB (Continued)

Amounts reported as deferred outflows of resources and deferred inflows of resources will be recognized in OPEB expense as follows:

Fiscal Year Ending:	
September 30, 2023	\$ (390,088)
September 30, 2024	(390,088)
September 30, 2025	(390,086)
September 30, 2026	(136,102)
September 30, 2027	(145,853)
Thereafter	(195,549)
	\$ (1,647,766)

### NOTE 15 – JOINTLY GOVERNED ORGANIZATION

The Village, through an interlocal agreement with certain other municipalities and Palm Beach County, created the Seacoast Utility Authority ("Seacoast") which provides water and sewer service to the citizens of each of the participating municipalities and a portion of Palm Beach County. Seacoast's governing board consists of one member from each participating entity. Seacoast is an Independent Authority organized under the laws of the State of Florida, and the Village has no participating equity ownership in Seacoast. The Village paid \$229,484 to Seacoast during the fiscal year for water and sewer service.

### NOTE 16 -INTERFUND ACTIVITY

### Due from/to other funds

The due to Capital Projects Fund of \$72,091 from the Country Club Fund are for capital projects that have not been fully expended.

### Advances to/from other funds

The advance from the General Fund to the Country Club Fund was to provide \$1,700,000 for the renovation of the Golf Course. The Country Club Fund will start paying back the advance \$1,700,000 in the fiscal year ending September 30, 2025, which is after the Bank of America loan is paid off.

Notes to the Basic Financial Statements September 30, 2022

## NOTE 16 –INTERFUND ACTIVITY (Continued)

#### **Transfers**

Interfund transfers during the year ended September 30, 2022, are as follows:

The \$2,660,000 from the General Fund to the Capital Projects Fund were to fund capital projects according to the original budget and subsequent budget amendments. The \$378,500 from the General Fund to the Country Club Enterprise Fund were to help fund the operations of the Tennis and Pool activities.

## NOTE 17 – CONTRACTS, COMMITMENTS AND CONTINGENCIES

#### Contract Commitments

On September 17, 2014, the Village entered into an agreement with the City of Palm Beach Gardens whereby the City of Palm Beach Gardens will provide the Village public safety dispatch services. The term of the agreement was for two years beginning on October 1, 2014, and extending through September 30, 2016. In 2016 the agreement was renewed for an additional five years extending through September 30, 2021. On August 11, 2021 a new five year agreement was approved expiring September 30, 2026. The fee for each year under the contract will be based upon the budget of the North County Dispatch (NCDC) center prorated to each contracting municipality based on that municipalities cost share. If at the end any contract year a budget shortfall exists, each contracting municipality shall pay its share of the shortfall. Conversely, if at the end of any contract year a budget surplus exists, such surplus shall represent a committed fund balance to be utilized specifically for NCDC budgetary purposes. The Village's estimated cost for fiscal year ending September 30, 2023 is \$499,420. On August 11, 2021, a second interlocal agreement was signed for five years expiring on September 30, 2026.

#### **Contingencies**

The Village is involved in various litigations and claims arising in the course of operations. It is the opinion of legal counsel that the likelihood of unfavorable outcome and the amounts of potential losses cannot be reasonably determined for all claims at this time.

Notes to the Basic Financial Statements September 30, 2022

### NOTE 18 – NEW ACCOUNTING STANDARDS

<u>Implementation of Governmental Accounting Standards Board Statements</u>

The Village implemented the following Governmental Accounting Standards Board (GASB) Statements during the fiscal year ended September 30, 2022:

- GASB Statement No. 87, *Leases*. This Statement will increase the usefulness of governments' financial statements by requiring recognition of certain lease assets and liabilities for leases that previously were classified as operating leases and recognized as inflows of resources or outflows of resources based on the payment provisions of the contract. It establishes a single model for lease accounting that is based on the foundational principle that leases are financings of the right to use an underlying asset. This Statement is effective for the fiscal year ending September 30, 2022.
- GASB Statement No. 97, Certain Component Unit Criteria, and Accounting and Financial Reporting for Internal Revenue Code Section 457 Deferred Compensation Plans—an amendment of GASB Statements No. 14 and No. 84, and a supersession of GASB Statement No. 32. The requirements of this Statement will result in more consistent financial reporting of defined contribution pension plans, defined contribution OPEB plans, and other employee benefit plans, while mitigating the costs associated with reporting those plans. The sections of the statement related to Section 457 deferred compensation plans is effective for the fiscal year ending September 30, 2022.

### Recently Issued Accounting Pronouncements

Below is a brief description and effective date of new accounting standards that could have a significant impact on the Village.

GASB Statement No. 96, Subscription-Based Information Technology Arrangements. This Statement provides guidance on the accounting and financial reporting for subscription-based information technology arrangements (SBITAs) for government end users (governments). This Statement is effective for the fiscal year ending September 30, 2023.

Notes to the Basic Financial Statements September 30, 2022

## **NOTE 18 – NEW ACCOUNTING STANDARDS** (Continued)

Recently Issued Accounting Pronouncements (Continued)

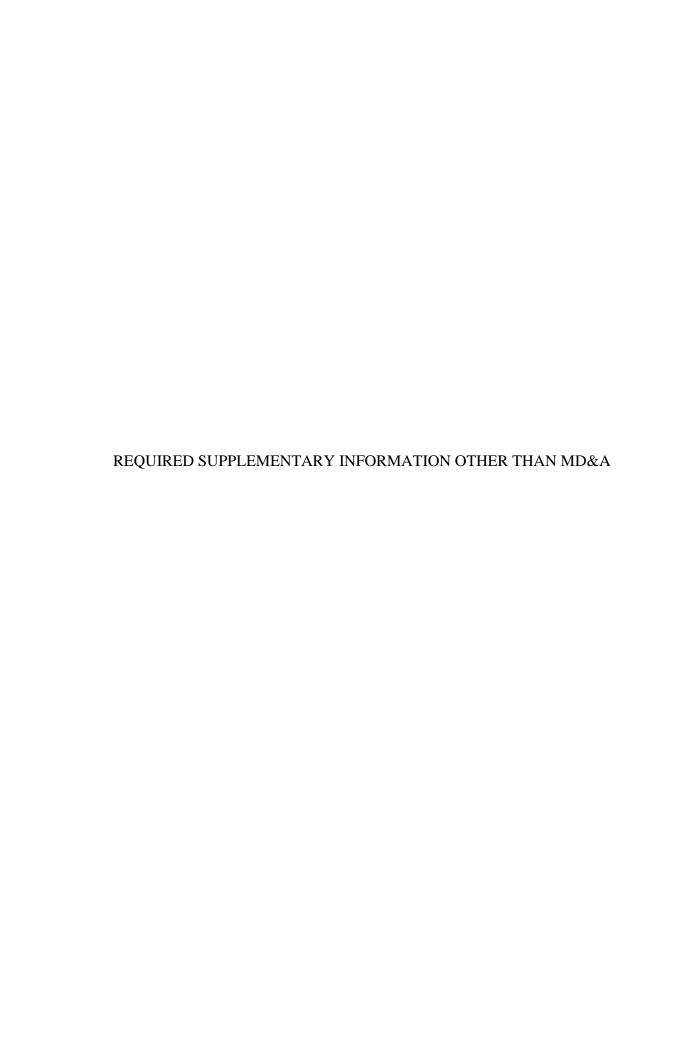
In June 2022, the GASB issued Statement No. 100, Accounting Changes and Error Corrections. The requirements of this Statement will improve the clarity of the accounting and financial reporting requirements for accounting changes and error corrections, which will result in greater consistency in application in practice. In turn, more understandable, reliable, relevant, consistent, and comparable information will be provided to financial statement users for making decisions or assessing accountability. In addition, the display and note disclosure requirements will result in more consistent, decision useful, understandable, and comprehensive information for users about accounting changes and error corrections. The requirements of this Statement are effective for accounting changes and error corrections made in fiscal years ending September 30, 2024, and all reporting periods thereafter. Earlier application is encouraged

In June 2022, the GASB issued Statement No. 101, Compensated Absences. The unified recognition and measurement model in this Statement will result in a liability for compensated absences that more appropriately reflects when a government incurs an obligation. In addition, the model can be applied consistently to any type of compensated absence and will eliminate potential comparability issues between governments that offer different types of leave. The model also will result in a more robust estimate of the amount of compensated absences that a government will pay or settle, which will enhance the relevance and reliability of information about the liability for compensated absences. The requirements of this Statement are effective for fiscal years ending September 30, 2025, and all reporting periods thereafter. Earlier application is encouraged.

Management is currently evaluating the impact of the adoption of these statements on the Village's financial statements.

# THIS PAGE INTENTIONALLY LEFT BLANK





PENSION AND OTHER POSTEMPLOYMENT BE	ENEFIT TREND INFORMATION

# Required Supplemental Information September 30, 2022

# Schedule of Changes in Total OPEB Liability Last Ten Fiscal Years

		2018	2019		2020		2021		2022	
Total OPEB liability										
Service cost	\$	274,702	\$	113,906	\$	119,601	\$	72,316	\$	77,845
Interest cost		124,097		63,447		61,990		20,766		20,623
Change in benefit terms						655				
Difference between expected and actual experience	(	1,354,390)								(102,114)
Changes of assumptions and other inputs	,	(677,494)		78,007		(960,663)		14,544		(102,114) $(239,114)$
Benefit payments		(077,494) $(134,593)$		(56,645)		(59,477)		(28,872)		(37,440)
Beliefit payments		(13-1,373)		(50,015)		(3),177)		(20,072)		(37,110)
Net change in total OPEB liability	(	1,767,678)		198,715		(837,894)		78,754		(280,200)
The LODED HARM A CONTRACT OF		2 210 652		1 442 074		1 (41 (00		002.505		002.540
Total OPEB liability, beginning of year		3,210,652		1,442,974		1,641,689		803,795		882,549
Total OPEB liability, end of year	\$	1,442,974	\$	1,641,689	\$	803,795	\$	882,549	\$	602,349
3,										
Covered employee payroll	\$ 10	0,148,392	<b>\$</b> 1	0,566,520	\$	9,347,911	<b>\$</b> 1	1,834,425	\$	8,871,817
covered employee payron	ΨΙ	0,140,372	Ψ 1	0,300,320	Ψ	7,547,711	Ψ1	1,054,425	Ψ	0,071,017
Net OPEB liability as a percentage of										
covered employee payroll		14.22%		15.54%		8.60%		7.46%		6.79%
Changes of Assumptions										
Discount rate (3.36% at 10/1/17)		4.15%		3.58%		2.41%		2.19%		4.40%
Coverage acceptance rate		40.00%		40.00%		25.00%		25.00%		20.00%

NOTE: The Village implemented GASB Statement 75 in 2018; information is presented for those years in which information is available.

## Required Supplemental Information September 30, 2022

## General Employees Retirement Fund Schedule of Changes in Net Pension Liability and Related Ratios Last Ten Fiscal Years

Reporting Year	2015	2016	2017	2018	2019
Measurement Year Total pension liability:	2014	2015	2016	2017	2018
Service cost Interest Differences between Expected and	\$ 374,926 972,865	\$ 317,676 1,048,746	\$ 357,344 1,106,085	\$ 275,504 1,116,142	\$ 250,072 1,162,025
Actual Experience Assumption changes Benefit payments, including		(329,040)	(129,381) 928,295	(246,222) 23,053	(307,977)
refunds of employee contributions	(263,674)	(293,890)	(331,174)	(454,571)	(472,027)
Net change in total pension liability	1,084,117	743,492	1,931,169	713,906	632,093
Total pension liability - beginning	12,728,438	13,812,555	14,556,047	16,487,216	17,201,122
Total pension liability - ending (a)	\$ 13,812,555	\$ 14,556,047	\$ 16,487,216	\$ 17,201,122	\$ 17,833,215
Plan fiduciary net position Contributions - employer Contributions - Employees Net investment income Benefit payments, including refunds of employee contributions Administrative expenses	\$ 562,953 142,609 1,072,009 (263,674) (17,171)	\$ 464,189 125,738 (96,116) (293,890) (20,655)	\$ 458,615 126,947 1,161,530 (331,174) (24,794)	\$ 527,617 110,417 1,487,313 (454,571) (22,361)	\$ 451,560 101,858 1,190,603 (472,027) (21,489)
Net change in plan fiduciary net position	1,496,726	179,266	1,391,124	1,648,415	1,250,505
Plan fiduciary net position - beginning	10,433,153	11,929,879	12,109,145	13,500,269	15,148,684
Plan fiduciary net position - ending (b)	\$ 11,929,879	\$ 12,109,145	\$ 13,500,269	\$ 15,148,684	\$ 16,399,189
Net pension liability(asset) (a) - (b)	\$ 1,882,676	\$ 2,446,902	\$ 2,986,947	\$ 2,052,438	\$ 1,434,026
Plan fiduciary net position as a percentage of the total pension liability	86.37%	83.19%	81.88%	88.07%	91.96%
Covered payroll	\$ 2,701,771	\$ 2,375,585	\$ 2,376,069	\$ 2,072,121	\$ 1,966,566
Net pension liability as a percentage of covered payroll	69.68%	103.00%	125.71%	99.05%	72.92%

#### Changes of Assumptions (By Measurement Year)

For the 2016 fiscal year the discount rate, investment rate of return, inflation rate, salary scale, and the withdrawal and mortality rates changed.

For the 2017 fiscal year the mortality rate changed.

NOTE: The Village implemented GASB Statement 67 in 2014; information is presented for those years in which information is available.

2020	2021	2022	2023
2019	2020	2021	2022
\$ 251,678 1,201,578	\$ 216,125 1,211,026	\$ 211,929 1,232,553	\$ 164,218 1,157,772
(625,948)	(343,736)	(29,429) (283,447)	(62,808)
(567,472)	(736,101)	(784,490)	(854,693)
259,836	347,314	347,116	404,489
17,833,215	18,093,051	18,440,365	18,787,481
\$ 18,093,051	\$ 18,440,365	\$ 18,787,481	\$ 19,191,970
\$ 358,152	\$ 232,738	\$ 197,770	\$ 165,928
97,522	85,829	76,595	68,012
721,786	1,497,222	3,135,663	(3,586,330)
(567,472)	(736,101)	(784,490)	(854,693)
(38,690)	(60,096)	(74,760)	(66,486)
571,298	1,019,592	2,550,778	(4,273,569)
16,399,189	16,970,487	17,990,079	20,540,857
\$ 16,970,487	\$ 17,990,079	\$ 20,540,857	\$ 16,267,288
\$ 1,122,564	\$ 450,286	\$ (1,753,376)	\$ 2,924,682
93.80%	97.56%	109.33%	84.76%
\$ 1,834,767	\$ 1,612,777	\$ 1,472,661	\$ 1,316,077
61.18%	27.92%	-119.06%	222.23%

For the 2021 fiscal year the morality tables, assumed rates of retirement, withdrawal rate, salary increases, and cost of living adjustments were all updated and the investment return assumption was reduce from 6.75% to 6.25%.

For the 2022 fiscal year the investment rate of return changed from 6.75% to 6.25% and inflation changed from 2.5% to 2.4%.

## Required Supplemental Information September 30, 2022

## Fire and Police Retirement Fund Schedule of Changes in Net Pension Liability and Related Ratios Last Ten Fiscal Years

Reporting Year	2015	2016	2017	2017	2019	
Measurement Year	2014	2015	2016	2017	2018	
Total pension liability: Service cost Interest Changes in excess state money Changes of benefit terms Differences between Expected and	\$ 699,244 1,419,425 90,535	\$ 810,654 1,555,518 67,645 1,682	\$ 833,909 1,738,069 79,505	\$ 851,932 1,779,947 83,231	\$ 897,280 1,922,314 77,905	
Actual Experience Changes of assumptions Contributions - Buy Back Benefit payments, including	246,146	483,189 65,446	(31,422) (1,223,780) 7,609	(197,249) 198,680 7,902	187,041 174,565 4,746	
refunds of employee contributions	(451,574)	(611,678)	(653,993)	(680,673)	(751,317)	
Net change in total pension liability	2,003,776	2,372,456	749,897	2,043,770	2,512,534	
Total pension liability - beginning	17,476,586	19,480,362	21,852,818	22,602,715	24,646,485	
Total pension liability - ending (a)	\$ 19,480,362	\$ 21,852,818	\$ 22,602,715	\$ 24,646,485	\$ 27,159,019	
Plan fiduciary net position Contributions - employer Contributions - State Contributions - Employees Contributions - Buy Back Net investment income Benefit payments, including refunds of employee contributions Administrative expenses  Net change in plan fiduciary net position  Plan fiduciary net position - beginning  Plan fiduciary net position - ending (b)	\$ 943,634 321,230 87,010 1,468,473 (451,574) (66,748) 2,302,025 14,499,921 \$ 16,801,946	\$ 975,733 298,340 151,450 65,446 111,884 (611,678) (76,457) 914,718 16,801,946 \$ 17,716,664	\$ 969,836 310,200 190,989 7,609 1,475,735 (653,993) (76,967) 2,223,409 17,716,664 \$ 19,940,073	\$ 945,880 309,138 211,474 7,902 2,198,298 (680,673) (76,293) 2,915,726 19,940,073 \$ 22,855,799	\$ 822,951 308,600 224,469 4,746 1,637,891 (751,317) (78,399) 2,168,941 22,855,799 \$ 25,024,740	
Net pension liability(asset) (a) - (b)	\$ 2,678,416	\$ 4,136,154	\$ 2,662,642	\$ 1,790,686	\$ 2,134,279	
Plan fiduciary net position as a percentage of the total pension liability  Covered payroll	86.25% \$ 4,312,746	81.07% \$ 4,518,020	88.22% \$ 4,601,075	92.73%	92.14%	
	,,	, .,. 10,020	,	,. , =,0,2	,	
Net pension liability as a percentage of covered payroll	62.10%	91.55%	57.87%	37.52%	41.94%	

#### Changes of Assumptions (By Measurement Year)

For the 2014 fiscal year the investment rate of return changed.

For the 2016 fiscal year the salary scale, normal retirement rates, the investment rate of return, discount rate, withdrawal and mortality rates, and the actuarial cost method all changed.

For the 2017 fiscal year the mortality rates and the investment rate of return changed.

For the 2018 fiscal year the investment rate of return changed.

For the 2019 fiscal year the benefit accrual rated changed prospectively from 2.5% to 2.75%.

For the 2019 fiscal year the investment rate of return changed from 7.75% to 7.70%.

NOTE: The Village implemented GASB Statement 67 in 2014; information is presented for those years in which information is available.

2020	2021	2022	2023	
2019	2020	2021	2022	
\$ 1,031,048 2,236,125 (600,965) 1,660,762	\$ 1,102,333 2,423,113	\$ 1,026,423 2,574,829	\$ 1,186,982 2,639,997 617,530	
(138,741) 205,896	319,251 (981,457)	(1,956,361) 464,035	419,712	
6,698	3,498	3,498	3,498	
(793,277)	(799,809)	(841,165)	(946,116)	
3,607,546	2,066,929	1,271,259	3,921,603	
27,159,019	30,766,565	32,833,494	34,104,753	
\$ 30,766,565	\$ 32,833,494	\$ 34,104,753	\$ 38,026,356	
\$ 918,263 328,826 239,271 6,698 787,045	\$ 863,762 339,482 329,454 3,498 1,228,865	\$ 754,690 350,777 383,070 3,498 5,607,643	\$ 662,686 414,511 416,272 3,498 (4,870,319)	
(793,277) (83,413)	(799,809) (85,101)	(841,165) (87,463)	(946,116) (84,157)	
1,403,413	1,880,151	6,171,050	(4,403,625)	
25,024,740	26,428,153	28,308,304	34,479,354	
\$ 26,428,153	\$ 28,308,304	\$ 34,479,354	\$ 30,075,729	
\$ 4,338,412	\$ 4,525,190	\$ (374,601)	\$ 7,950,627	
85.90%	86.22%	101.10%	79.09%	
\$ 5,451,987	\$ 5,134,942	\$ 5,169,073	\$ 5,627,173	
79.57%	88.13%	-7.25%	141.29%	

For the 2020 fiscal year the mortality rates changed. For the 2021 fiscal year the investment return assumption was reduced from 7.7% to 7.45% along with changes to the salary increase rates, normal retirement rates and the assumed rates of withdrawal.

For the 2022 fiscal year the maximum benefit changed from 75% to 80% of average monthly earnings, member contribution rates increased, and the benefit accrual rate changed from 2.75% to 3.00% for police officers.

# Required Supplemental Information September 30, 2022

#### **Last Ten Fiscal Years**

Sched	Aluf	Λf	Con	trib	utions	
ochet	ıuıe	w	w	LI 11 <i>7</i>	uuvus	

Fiscal Year Ending September 30  General Employees	D Co	ectuarially etermined ontribution ment Fund	Co	Actual ontribution	D	entribution eficiency (Excess)	Covered Payroll	Actual Contribution as a Percentage of Covered Payroll
2014 2015 2016 2017 2018 2019 2020 2021	\$	562,509 464,189 449,552 519,821 449,477 355,507 231,604 194,733	\$	562,953 464,189 458,615 527,617 451,560 358,152 232,738 197,770	\$	(444) (9,063) (7,796) (2,083) (2,645) (1,134) (3,037)	\$ 2,701,771 2,375,585 2,376,069 2,072,121 1,966,566 1,834,767 1,612,777 1,472,661	20.84% 19.54% 19.30% 25.46% 22.96% 19.52% 14.43%
2022  Fire and Police Reti	rement \$	162,168	\$	197,770 165,928 1,174,329	\$	(3,760)	1,316,077 \$ 4,312,746	13.43% 12.61% 27.23%
2015 2016 2017 2018 2019 2020 2021 2022		1,205,408 1,193,059 1,175,844 1,038,576 1,135,649 1,190,793 1,233,858 1,074,227		1,206,428 1,200,531 1,171,787 1,053,646 1,247,089 1,203,271 1,105,440 1,077,197		(1,020) (7,472) 4,057 (15,070) (111,440) (12,478) 128,418 * (2,970)	4,518,020 4,601,075 4,772,092 5,088,564 5,451,987 5,134,942 5,169,073 5,627,173	26.70% 26.09% 24.55% 20.71% 22.87% 23.43% 21.39% 19.14%

<sup>\*</sup> Prior year excess contributions were used.

#### **Schedule of Investment Returns**

	Annual money we	ighted rate of return					
Fiscal Year	net of investment expense						
Ending	General	Fire and Police					
September 30	Employees	Employees					
2014	10.50%	10.00%					
2015	-0.39%	0.66%					
2016	9.72%	8.25%					
2017	11.32%	10.92%					
2018	8.26%	7.14%					
2019	4.63%	3.13%					
2020	9.28%	4.62%					
2021	17.85%	19.69%					
2022	-17.51%	-14.09%					

NOTE: The Village implemented GASB Statement 67 in 2014; information is presented for those years in which information is available.

# Notes to the Schedule of Contributions September 30, 2022

### Methods and assumptions used in calculations of determined contributions.

The actuarially determined contribution rates are calculated as of October 1, two years prior to the end of the fiscal year in which contributions are reported.

	General Employees Retirement Fund	Police and Fire Retirement Fund
Valuation Date	October 1, 2020	October 1, 2020
Actuarial Cost Method	Frozen Entry-Age	Entry Age Normal
Amortization Method	Level Dollar, closed	Level Percentage of Compensation
Remaining Amortization Period	30	19
Asset Valuation Method	Five year smoothed market	Five year smoothed market
Inflation	2.50%	2.50%
Salary increases	Service based Between 4% and 10%	Service based Between 4.5% and 10%
Cost of living adjustments	2.5% for those retired before 2/1/82 or who contribute an extra 2%.	2.50%
Investment Rate of Return	6.75%	7.45%
Mortality	RP2000 Combined Healthy Participant, Scale BB. Female: 100% Annuitant White Collar, Male Annuitant White Collar/50% Annuitant Blue Collar	PubS.H-2010 for Employees, set forward one year



# Schedule of Revenues, Expenditures, and Changes in Fund Balance - Budget and Actual General Fund

# For the Year Ended September 30, 2022

	Budgeted Amounts		Actual	Variance with Final Budget Positive
	Original	Final	Amounts	(Negative)
Revenues				
Taxes	\$ 21,799,413	\$ 21,799,413	\$ 22,349,999	\$ 550,586
Licenses and permits	1,310,200	1,310,200	1,764,430	454,230
Intergovernmental	1,477,720	1,477,720	1,937,865	460,145
Charges for services	1,778,280	1,778,280	1,968,268	189,988
Fines and forfeitures	121,212	121,212	169,045	47,833
Investment	129,902	129,902	(272,252)	(402,154)
Miscellaneous	11,680	11,680	364,911	353,231
Total revenues	26,628,407	26,628,407	28,282,266	1,653,859
Expenditures				
Current				
General government	3,431,083	3,432,083	3,612,174	(180,091)
Public safety	10,517,083	10,519,467	11,183,895	(664,428)
Public works	5,511,446	5,543,500	4,988,651	554,849
Community development and planning	1,743,989	1,929,900	1,437,597	492,303
Leisure services	2,341,797	2,433,611	2,431,335	2,276
Other government	185,412	185,412		185,412
Capital outlay	10,000	1,389,682	1,583,473	(193,791)
Debt service				
Principal payments	1,278,543	1,278,543	1,278,543	
Interest paid on debt	570,504	570,504	476,504	94,000
Total expenditures	25,589,857	27,282,702	26,992,172	290,530
Excess of revenues over				
expenditures	1,038,550	(654,295)	1,290,094	1,944,389
Other financing sources (uses)				
Appropriated fund balance		2,477,732		(2,477,732)
Capital lease proceeds		1,215,113	1,215,112	(1)
Transfer out	(1,038,550)	(3,038,550)	(3,038,550)	
Total other financing uses	(1,038,550)	654,295	(1,823,438)	(2,477,733)
Net change in fund balances	\$	\$	(533,344)	\$ (533,344)
Fund Balances				
Beginning of year			16,576,720	
End of year			\$ 16,043,376	

# Notes to the Budgetary Required Supplementary Information (RSI) General Fund September 30, 2022


#### **Note 1 - Basis of Accounting**

Generally accepted accounting principles (GAAP) serve as the budgetary basis of accounting.

### **Note 2 - Legal Level of Control**

The legal level of budgetary control is at the fund level.





# Schedule of Departmental Expenditures - Budget and Actual General Fund

## For the Year Ended September 30, 2022

	Original Budget	Final Budget	Actual	Variance with Final Budget Positive (Negative)	Percent Variance
Village Council					
Personnel services	\$ 68,718	\$ 68,718	\$ 71,289	\$ (2,571)	-3.74
Operating expenses	96,100	97,100	101,112	(4,012)	-4.13
Total Village Council	164,818	165,818	172,401	(6,583)	-3.97
<u> </u>	· · · · · · · · · · · · · · · · · · ·		·		
Village Manager					
Personnel services	489,360	489,360	489,575	(215)	-0.04
Operating expenses	59,950	59,950	97,574	(37,624)	-62.76
Total Village Manager	549,310	549,310	587,149	(37,839)	-6.89
Village Finance					
Personnel services	622,589	622,589	624,192	(1,603)	-0.26
Operating expenses	56,400	56,400	71,660	(15,260)	-27.06
Total Village Finance	678,989	678,989	695,852	(16,863)	-2.48
-					
Village Attorney					
Operating expenses	185,000	185,000	244,793	(59,793)	-32.32
Village Clerk					
Personnel services	305,320	305,320	280,590	24,730	8.10
Operating expenses	61,290	61,290	60,274	1,016	1.66
Total Village Clerk	366,610	366,610	340,864	25,746	7.02
Information Technology					
Personnel services	435,236	435,236	435,290	(54)	-0.01
Operating expenses	98,500	98,500	140,346	(41,846)	-42.48
Total Information Technology	533,736	533,736	575,636	(41,900)	-7.85
				( , , , , ,	
Human Resources					
Personnel services	336,890	336,890	310,097	26,793	7.95
Operating expenses	108,050	108,050	169,828	(61,778)	-57.18
Total Human Resources	444,940	444,940	479,925	(34,985)	-7.86
Police					
Personnel services	5,619,607	5,619,607	6,123,970	(504,363)	-8.98
Operating expenses	1,054,187	1,054,187	1,059,737	(5,550)	-0.53
Total Police	6,673,794	6,673,794	7,183,707	(509,913)	-7.64
Fire Rescue	2.264.622	2.264.602	2 525 51 1	(150.005)	
Personnel services	3,364,689	3,364,689	3,537,514	(172,825)	-5.14
Operating expenses	357,760	360,144	325,244	34,900	9.69
Total Fire Rescue	3,722,449	3,724,833	3,862,758	(137,925)	-3.70

(Continued)

# Schedule of Departmental Expenditures - Budget and Actual General Fund

## For the Year Ended September 30, 2022

	Original Budget	Final Budget	Actual	Variance with Final Budget Positive (Negative)	Percent Variance
(Continued)					
Public Works Administration					
Personnel services	\$ 403,239	\$ 403,239	\$ 427,359	\$ (24,120)	-5.98
Operating expenses	92,000	92,000	119,648	(27,648)	-30.05
Total Public Works	495,239	495,239	547,007	(51,768)	-10.45
Sanitation					
Personnel services	1,564,841	1,564,841	1,327,923	236,918	15.14
Operating expenses	304,000		421,314	(117,314)	-38.59
Total Sanitation	1,868,841	1,868,841	1,749,237	119,604	6.40
Facility Services					
Personnel services	192,090	192,090	218,405	(26,315)	-13.70
Operating expenses	642,200		344,891	304,294	46.87
Total Facility Services	834,290		563,296	277,979	33.04
Street Maintenance					
Personnel services	398,456	398,456	324,135	74,321	18.65
Operating expenses	1,374,000		1,247,991	146,259	10.49
Total Street Maintenance	1,772,456		1,572,126	220,580	12.30
Vehicle Maintenance					
Personnel services	282,020	282,020	225,483	56,537	20.05
Operating expenses	258,600		328,173	(69,573)	-26.90
Total Vehicle Maintenance	540,620		553,656	(13,036)	-2.41
Planning and Engineering					
Personnel services	302,008	302,008	201,724	100,284	33.21
Operating expenses	149,400		123,660	197,057	61.44
Total Planning and Engineering	451,408		325,384	297,341	47.75
Building					
Personnel services	809,147	809,147	616,013	193,134	23.87
Operating expenses	239,750		265,212	(10,868)	-4.27
Total Building	1,048,897	1,063,491	881,225	182,266	17.14
Code Enforcement					
Personnel services	219,409	219,409	211,448	7,961	3.63
Operating expenses	27,275	. ,	22,540	4,735	17.36
Total Code Enforcement	246,684		233,988	12,696	5.15
Recreation					
Personnel services	610,206	610,206	529,079	81,127	13.30
Operating expenses	712,700		865,579	(61,065)	-7.59
Total Leisure Services-Recreation	1,322,906		1,394,658	20,062	1.42

(Continued)

# Schedule of Departmental Expenditures - Budget and Actual General Fund

## For the Year Ended September 30, 2022

	Original Budget	Final Budget	Actual	Fii	riance with nal Budget Positive Negative)	Percent Variance
(Continued)	 					
Library						
Personnel services	\$ 733,469	\$ 733,469	\$ 696,092	\$	37,377	5.10
Operating expenses	 187,422	 187,422	 247,573		(60,151)	-32.09
Total Library	 920,891	920,891	 943,665		(22,774)	-2.47
Special Events						
Operating expenses	98,000	98,000	93,012		4,988	5.09
Total Special Events	 98,000	98,000	93,012		4,988	5.09
Debt Service	 1,849,047	 1,849,047	 1,755,047		94,000	5.08
Reserves and contingencies						
Operating expenses		4,819	3,329		1,490	30.92
Contingencies	 185,412	 185,412			185,412	100.00
	 185,412	 190,231	3,329		186,902	98.25
Non-Departmental						
Operating expenses	 625,520	 625,520	 649,984		(24,464)	-3.91
~	 625,520	 625,520	 649,984		(24,464)	-3.91
Capital Outlay Information Technology Village Clerk						
Police			14,897		(14,897)	
Facility Services			6,123		(6,123)	
Vehicle Maintenance			26,392		(26,392)	
Street Maintenance		55,600	100,000		(44,400)	
Sanitation	10.000	10.460.00	107,099		(107,099)	
Leisure Services-Recreation	10,000	19,469.00	8,488		10,981	
Library		1 215 112	5,862		(5,862)	0.00
Capital leases Non-Departmental		1,215,113	1,215,112		1	0.00
1	 10,000	 99,500	 99,500		(102 701)	12.04
Total Capital Outlay	 10,000	 1,389,682	 1,583,473		(193,791)	-13.94
Total expenditures	\$ 25,589,857	\$ 27,282,702	\$ 26,992,172	\$	290,530	1.06%



### NONMAJOR GOVERNMENTAL FUNDS

Special Revenue Funds
Public Safety Fund
Northlake Boulevard Fund
Recreation Fund
On-Behalf Pension Contributions

Capital Projects Fund

## Combining Balance Sheet Nonmajor Governmental Funds September 30, 2022

		S	Special Re	venue	Funds					
	Public	No	orthlake			On-Behalf		Capital	Tot	al Nonmajor
	Safety	Bo	ulevard			Pension		Projects	G	overnmental
	Fund		Fund	Re	creation	Contributions		Fund		Funds
Assets										
Cash and cash equivalents	\$	\$	1,987	\$	321,665	\$	\$	2,561,633	\$	2,885,285
Due from other funds								72,091		72,091
Total assets	\$	\$	1,987	\$	321,665	\$	\$	2,633,724	\$	2,957,376
Liabilities										
Accounts payable	\$	\$		\$	108	\$	\$	52,593	\$	52,701
Due to other funds	2,946									2,946
Total liabilities	2,946				108		_	52,593		55,647
Fund balances										
Assigned	(2,946)		1,987		321,557			2,581,131		2,901,729
Total fund balances	(2,946)		1,987		321,557			2,581,131		2,901,729
Total liabilities, deferred inflows of										
resources, and fund balances	\$	\$	1,987	\$	321,665	\$	\$	2,633,724	\$	2,957,376

# Combining Statement of Revenues, Expenditures, and Changes in Fund Balances Nonmajor Governmental Funds For the Year Ended September 30, 2022

	Special Revenue Funds									
	S	ublic afety <sup>7</sup> und	Во	orthlake ulevard Fund	R	ecreation	On-Behalf Pension Contributions	Capital Projects Fund		al Nonmajor overnmental Funds
Revenues										
Intergovernmental	\$		\$		\$		\$ 414,512	\$		\$ 414,512
Total revenues							414,512			 414,512
Expenditures										
Current		2.502					44.4.540			440.24.5
Public safety		3,703				150 550	414,512	0260		418,215
Capital outlay		2.702				179,579	414510	836,2		 1,015,814
Total expenditures		3,703				179,579	414,512	836,2	235	 1,434,029
Excess (deficiency) of revenues over										
(under) expenditures		(3,703)				(179,579)		(836,2	235)	 (1,019,517)
Other financing sources (uses)										
Transfers in						253,315		2,660,0		2,913,315
Transfers out								(253,3	315)	 (253,315)
Total other financing sources (uses)						253,315		2,406,6	585	 2,660,000
Net changes in fund balances		(3,703)				73,736		1,570,4	150	1,640,483
Fund balances - Beginning of year		757		1,987		247,821		1,010,6	581	 1,261,246
Fund balances - End of year	\$	(2,946)	\$	1,987	\$	321,557	\$	\$ 2,581,1	.31	\$ 2,901,729

### FIDUCIARY FUNDS

Pension Trust Funds General Employees Pension Trust Fund Fire and Police Officers Pension Trust Fund

# THE VILLAGE OF NORTH PALM BEACH, FLORIDA Combining Statement of Net Position - Pension Trust Funds September 30, 2022

	I	General Employees Pension	Fire and Police Officers Pension	Total Employee Retirement Funds		
Assets						
Cash and cash equivalents	\$	270,984	\$ 199,981	\$	470,965	
Investments:						
Domestic common equity securities		2,041,905	14,832,904		16,874,809	
International common equity securities		1,427,839	2,749,261		4,177,100	
U.S. Government and agencies		1,370,777	5,023,078		6,393,855	
Municipal bonds		932,212	402,308		1,334,520	
Domestic corporate bonds		1,859,564	2,155,638		4,015,202	
International corporate bonds		245,421	219,178		464,599	
Domestic equity exchange traded funds		2,602,239			2,602,239	
International equity exchange traded		671,219			671,219	
Fixed income mutual funds		1,699,649			1,699,649	
Domestic equity mutual funds		2,329,589			2,329,589	
International equity mutual funds		787,810			787,810	
Real estate investment fund			3,797,505		3,797,505	
Money market mutual funds			676,455		676,455	
Accrued interest and dividends		50,723	41,770		92,493	
Prepaids		3,617	4,251		7,868	
Total assets		16,293,548	30,102,329		46,395,877	
Liabilities						
Accounts payable		26,260	26,600		52,860	
Total liabilities		26,260	26,600		52,860	
Net Position restricted for pensions	\$	16,267,288	\$ 30,075,729	\$	46,343,017	

## THE VILLAGE OF NORTH PALM BEACH, FLORIDA Combining Statement of Changes in Fiduciary Net Position Pension Trust Funds For the Year Ended September 30, 2022

	General Employees Pension	Total Employee Retirement Funds		
Additions				
Contributions				
Employer	\$ 165,928	\$ 662,686	\$ 828,614	
Plan members	68,012	397,400	465,412	
DROP contributions		22,370	22,370	
State on-behalf payments		414,511	414,511	
Total contributions	233,940	1,496,967	1,730,907	
Investment earnings				
Dividends and interest	352,113	724,430	1,076,543	
Change in fair value of investments	(3,853,763)	(5,441,619)	(9,295,382)	
Total investment earnings	(3,501,650)	(4,717,189)	(8,218,839)	
Total investment earnings	(3,301,030)	(4,717,107)	(0,210,037)	
Less: investment expenses	84,680	153,130	237,810	
Total investment earnings	(3,586,330)	(4,870,319)	(8,456,649)	
Total additions	(3,352,390)	(3,373,352)	(6,725,742)	
Deductions				
Administration	66,486	84,157	150,643	
Refund of member contributions	·	16,692	16,692	
Benefits	854,693	929,424	1,784,117	
Total deductions	921,179	1,030,273	1,951,452	
Change in net position	(4,273,569)	(4,403,625)	(8,677,194)	
Net position - beginning	20,540,857	34,479,354	55,020,211	
Net position - ending	\$ 16,267,288	\$ 30,075,729	\$ 46,343,017	

# PROPRIETARY FUND (ENTERPRISE FUND)

Country Club Fund

# THE VILLAGE OF NORTH PALM BEACH, FLORIDA Schedule of Revenues and Departmental Expenses - Budget and Actual Country Club Fund - Budgetary Basis For the Year Ended September 30, 2022

	Original Budget	Final Budget	Actual	Variance with Final Budget Positive (Negative)	Percent Variance
Revenue	Duuget	Duuget	Actual	(Negative)	v at talice
Greens fee/cart rentals/membership fees	\$ 3,397,900	\$ 3,397,900	\$ 4,283,032	\$ 885,132	26.05
Golf shop revenues	462,500	462,500	680,550	218,050	47.15
Driving range revenues	375,000	375,000	501,491	126,491	33.73
Restaurant revenues	328,000	328,000	315,699	(12,301)	-3.75
Tennis revenues	726,300	726,300	804,829	78,529	10.81
Pool revenues	172,500	172,500	210,920	38,420	22.27
Interest revenues	10,000	10,000	6,669	(3,331)	
Miscellaneous	18,000	18,000	42,211	24,211	134.51
Capital grants	,	,	50,000	50,000	
Operating transfers	378,550	378,550	378,550		
Appropriated net position	227,319	331,073		(331,073)	-100.00
Total revenues	6,096,069	6,199,823	7,273,951	1,074,128	17.33
Golf Maintenance					
Operating expenses	1,781,900	1,835,530	1,936,631	(101,101)	-5.51
Capital outlay	200,000	222,890	246,121	(23,231)	
Total Golf Maintenance	1,981,900	2,058,420	2,182,752	(124,332)	-6.04
Clubhouse and Grounds					
Personnel services	78,452	78,452	63,026	15,426	19.66
Operating expenses	434,615	434,615	460,208	(25,593)	(5.89)
Total Clubhouse and Grounds	513,067	513,067	523,234	(10,167)	(1.98)
Golf Pro Shop and Range					
Personnel services	862,129	862,129	864,512	(2,383)	-0.28
Operating expenses	665,100	665,100	890,430	(225,330)	-33.88
Capital outlay			19,812	(19,812)	
Total Golf Pro Shop and Range	1,527,229	1,527,229	1,774,754	(247,525)	-16.21
Food and Beverage					
Operating expenses	15,000	15,000	19,748	(4,748)	-31.65
Tennis					
Personnel services	638,389	638,389	568,079	70,310	
Operating expenses	176,150	181,873	155,440	26,433	14.53
Capital outlay		10,126	10,126		
Total Tennis	814,539	830,388	733,645	96,743	11.65
Pool			122.017	~	
Personnel services	176,347	176,347	122,015	54,332	2.24
Operating expenses	182,695	182,695	178,415	4,280	2.34
Capital outlay Total Pool	250.042	11,385 370,427	11,385	58,612	15.00
1 otal Fool	359,042	3/0,42/	311,815		(Continued)

(Continued)

# Schedule of Revenues and Departmental Expenses - Budget and Actual Country Club Fund - Budgetary Basis For the Year Ended September 30, 2022

	Original Budget	Final Budget	Actual	Fir	riance with nal Budget Positive Negative)	Percent Variance
(Continued)						
Administration						
Personnel services	\$ 288,103	\$ 288,103	\$ 257,844	\$	30,259	10.50
Operating expenses	 28,500	 28,500	 58,490		(29,990)	-105.23
Total Administration	316,603	 316,603	 316,334		269	0.08
Insurance and General Liability						
Operating expenses	25,000	 25,000	 23,293		1,707	6.83
Reserves						
Operating	10,000	10,000	6,960		3,040	30.40
Capital	 100,000	100,000	100,000			0.00
Total Reserves	 110,000	 110,000	 106,960		3,040	2.76
Debt service						
Debt service	 433,689	 433,689	433,689			
Total expenses on the budgetary basis	 6,096,069	 6,199,823	 6,426,224		(226,401)	(3.65)
Revenues under expenses	\$ 	\$	\$ 847,727	\$	847,727	
Adjustments to reconcile to the GAAP Basis						
Total expenses on the budgetary basis			\$ 6,426,224			
Pension and OPEB adjustments			(17,992)			
Less: capital reserve			(100,000)			
Less: capital outlay costs capitalized			(270,962)			
Less: debt service			(433,689)			
Less: lease adjustment			(5,380)			
Add: depreciation expense			884,527			
Total operating expenses			\$ 6,482,728			

## THIS PAGE INTENTIONALLY LEFT BLANK





#### STATISTICAL SECTION

This part of the Village of North Palm Beach's comprehensive annual financial report presents detailed unaudited information as a context for understanding what the information in the financial statement, note disclosures, and required supplementary information says about the Village's overall financial health.

<u>Contents</u>	<u>Page</u>
Financial Trends These schedules contain trend information to help the reader understand how the Village's financial performance and well-being have changed over time. These schedules include:	
Net Position by Component Changes in Net Position Fund Balances, Governmental Funds Changes in Fund Balances, Governmental Fund	102 103 105 106
Revenue Capacity  These schedules contain information to help the reader assess the Village's most significant local revenue source, the property tax.	
Net Assessed Value and Estimated Actual Value of Taxable Property Property Tax Rates - Direct and Overlapping Governments Principal Property Taxpayers Property Tax Levies and Collections	108 109 110 111
<b>Debt Capacity</b> These schedules present information to help the reader assess the affordability of the Village's current levels of outstanding debt and the Village's ability to issue additional debt in the future.	
Ratios of Outstanding Debt by Type Direct and Overlapping Governmental Activities Debt Pledged-Revenue Coverage	112 113 114
Demographic and Economic Information  These schedules offer demographic and economic indicators to help the reader understand the environment within which the Village's financial activities take place.	
Demographic and Economic Statistics Principal Employers	115 116
Operating Information These schedules contain service and infrastructure data to help understand how the information in the Village's financial report relates to the services the Village provides and the activities it performs.	
Full-Time Equivalent Village Government Employees by Function Operating Indicators by Function/Program Capital Asset Statistics by Function/Program	117 118 119

Sources: Unless otherwise noted, the information in these schedules is derived from the comprehensive annual financial reports for the relevant year.

# VILLAGE OF NORTH PALM BEACH NET POSITION BY COMPONENT

#### LAST TEN FISCAL YEARS

(ACCRUAL BASIS OF ACCOUNTING) Unaudited

	Fiscal Year							
	<u>2013</u>	<u>2014</u>	2015 (1)	<u>2016</u>	<u>2017</u>			
Governmental Activities:								
Net investment in capital assets	\$ 15,431,966	\$ 14,966,927	\$ 14,711,016	\$ 14,102,547	\$ 13,484,731			
Restricted	317,190	180,755	177,431	398,519	992,538			
Unrestricted	11,973,715	11,314,096	6,168,366	6,677,850	6,536,225			
Total governmental activities net position	27,722,871	26,461,778	21,056,813	21,178,916	21,013,494			
Business-Type Activities:								
Net investment in capital assets	1,998,974	1,907,746	1,833,975	1,880,421	1,991,168			
Unrestricted	668,434	514,167	544,523	418,726	361,461			
Total business-type activities net position	2,667,408	2,421,913	2,378,498	2,299,147	2,352,629			
5.								
Primary government:	17 420 040	16 974 672	16 544 001	15 002 060	15 475 000			
Net investment in capital assets Restricted	17,430,940	16,874,673	16,544,991	15,982,968	15,475,899			
Unrestricted	317,190 12,642,149	180,755 11,828,263	177,431 6,712,889	398,519 7,096,576	992,538 6,897,686			
Total primary government net position	\$ 30,390,279	\$ 28,883,691	\$ 23,435,311	\$ 23,478,063	\$ 23,366,123			
Total primary government het position	\$ 30,390,219	\$ 20,000,091	\$ 23,433,311	\$ 23,476,003	\$ 23,300,123			
	<u>2018</u>	<u>2019</u>	<u>2020</u>	<u>2021</u>	<u>2022</u>			
Governmental Activities:	e 15 400 404	¢ 10.014.116	¢ 22 422 120	¢ 10.010.110	e 20 221 457			
Net investment in capital assets Restricted	\$ 15,429,484	\$ 18,814,116	\$ 22,423,120	\$ 18,910,112	\$ 20,231,457			
Unrestricted	484,568 6,658,744	525,536 7,504,062	986,489 6,689,693	1,418,916 10,078,079	3,331,270 17,346,639			
Total governmental activities net position	22,572,796	26,843,714	30,099,302	30,407,107	40,909,366			
Total governmental activities het position	22,372,770	20,043,714	30,077,302	30,407,107	+0,707,300			
Business-Type Activities:								
Net investment in capital assets	3,056,715	3,422,142	2,947,241	5,874,752	5,976,057			
Unrestricted	(1,324,978)	(3,162,414)	(3,161,738)	(2,599,491)	(1,248,264)			
Total business-type activities net position	1,731,737	259,728	(214,497)	3,275,261	4,727,793			
Primary government:								
Net investment in capital assets	18,486,199	22,236,258	25,370,361	24,784,864	26,207,514			
Restricted	484,568	525,536	986,489	1,418,916	3,331,270			
Unrestricted	5,333,766	4,341,648	3,527,955	7,478,588	16,098,375			
Total primary government net position	\$ 24,304,533	\$ 27,103,442	\$ 29,884,805	\$ 33,682,368	\$ 45,637,159			

<sup>(1)</sup> The Village implemented GASB 68 in 2015 related to pension accounting which significantly reduced unrestricted net position.

Basic Financial Statements and Management's Discussion and Analysis for State and Local Governments.

## VILLAGE OF NORTH PALM BEACH CHANGES IN NET POSITION

#### LAST TEN FISCAL YEARS

(ACCRUAL BASIS OF ACCOUNTING) Unaudited

			Fisca	l Year	
	2013	2014	2015	2016	2017
Expenses					
Governmental activities:	A 400 400	A 2 505 200	A 2 020 714	A 2005 105	Φ 2.205.002
General government	\$ 2,489,488 8,282,062	\$ 2,696,298 9,259,442	\$ 3,028,716 9,311,441	\$ 2,985,185 9,308,778	\$ 3,205,903 9,905,815
Public safety Public works	4,482,973	4,485,246	4,963,704	5,106,651	5,707,570
Community development and planning	966,245	1,046,299	1,308,924	1,382,121	1,255,115
Leisure services	2,974,290	3,114,213	2,973,687	2,904,715	3,114,720
Interest on long-term debt	2,774,270	3,114,213	2,773,007	2,704,713	266,892
Total governmental activities expenses	19,195,058	20,601,498	21,586,472	21,687,450	23,456,015
Business-type activities:	.,,	.,,	,,	,,	-,,-
Country club	3,629,120	3,902,131	3,842,660	3,845,547	2,903,224
Stormwater					
Total business-type activities	3,629,120	3,902,131	3,842,660	3,845,547	2,903,224
Total primary government expenses	\$ 22,824,178	\$ 24,503,629	\$ 25,429,132	\$ 25,532,997	\$ 26,359,239
Program Revenues					
Governmental activities:					
Charges for services:					
General government	\$ 107,976	\$ 110,694	\$ 131,445	\$ 128,459	\$ 134,249
Public safety	522,121	592,644	537,064	628,529	557,265
Public works	403,447	402,814	514,354	565,011	547,596
Community development and planning	993,059	1,621,471	1,163,875	1,213,032	1,222,464
Leisure services	1,087,182	1,096,021	1,006,382	994,918	1,022,175
Other government	04.004		200 545	245.020	255 220
Operating grants and contributions	91,901	90,520	380,567	365,823	377,339
Capital grants and contributions	233,949	16,098	26,548	229,161	102,187
Total governmental activities program revenues	3,439,635	3,930,262	3,760,235	4,124,933	3,963,275
Business-type activities:					
Charges for services:					
Country club	3,577,446	3,645,706	3,788,852	3,720,573	2,946,432
Stormwater					
Operating grants and contributions					
Capital grants and contributions	2.577.446	2 (45 70)	2 700 052	2 720 572	2.046.422
Total business-type activities program revenues	3,577,446 \$ 7,017,081	3,645,706 \$ 7,575,968	3,788,852 \$ 7,549,087	3,720,573 \$ 7,845,506	\$ 6,909,707
Total primary government program revenues	\$ 7,017,081	\$ 7,575,968	\$ 7,549,087	\$ 7,845,506	\$ 6,909,707
Net (Expense)/Revenue					
Governmental activities	\$ (15,755,423)	\$ (16,671,236)	\$ (17,826,237)	\$ (17,562,517)	\$ (19,492,740)
Business-type activities	(51,674)	(256,425)	(53,808)	(124,974)	43,208
Total primary government net expense	\$ (15,807,097)	\$ (16,927,661)	\$ (17,880,045)	\$ (17,687,491)	\$ (19,449,532)
General revenues and other changes in net position:					
Governmental activities:					
Taxes:					
Property taxes	\$ 9,981,391	\$ 10,154,695	\$ 11,364,888	\$ 12,253,917	\$ 13,091,985
Local option gas taxes	261,852	266,147	282,549	288,150	305,700
Local option infrastruture surtax					552,600
Utility service taxes	2,197,760	2,277,366	2,267,118	2,303,294	2,413,679
Franchise taxes	1,160,780	1,232,669	1,253,139	1,263,812	1,306,997
Sales and use taxes	1,187,221	1,260,617	1,332,209	1,363,954	1,371,890
Unrestricted grants and contributions Investment earnings	27.020	16 652	100 704	102 252	126.026
Miscellaneous	37,029 38,219	16,653 146,360	108,794 57,137	103,353 60,026	126,926 150,698
Contributions for Support Our Troops	36,219	140,300	37,137	00,020	130,098
Gain on disposl of equipment		55,636	30,457	48,114	6,843
Transfers		22,030	50,157	.0,111	0,0.5
Total governmental activities	14,864,252	15,410,143	16,696,291	17,684,620	19,327,318
ŭ					
Business-type activities: Investment income	0 555	10.020	10.202	0.220	10.274
Miscellaneous	8,555	10,930	10,393	9,230	10,274
Transfers	69,905			36,393	
Total business-type activities	78,460	10,930	10,393	45,623	10,274
Total primary government	\$ 14,942,712	\$ 15,421,073	\$ 16,706,684	\$ 17,730,243	\$ 19,337,592
. , ,	Ψ 1.,772,712	# 10,121,073	¥ 10,700,00 <del>1</del>	÷ 1,,130,243	+ 17,001,072
Change in net position					
Governmental activities	\$ (891,171)	\$ (1,261,093)	\$ (1,129,946)	\$ 122,103	\$ (165,422)
Business-type activities	26,786	(245,495)	(43,415)	\$ 42,752	53,482
Total primary government	\$ (864,385)	\$ (1,506,588)	\$ (1,173,361)	\$ 42,752	\$ (111,940)

2018	2019	2020	2021	2022
				====
\$ 3,213,886	\$ 3,312,770	\$ 3,541,302	\$ 3,819,733	\$ 3,565,793
10,045,757	10,505,278	12,103,224	11,260,437	10,899,752
5,911,225	5,603,991	5,633,427	5,416,934	5,359,535
, ,				
1,458,523	1,685,525	1,398,876	1,261,701	1,406,266
3,058,410	3,037,981	2,795,698	2,706,225	3,441,248
499,929	489,988	520,755	477,717	470,896
24,187,730	24,635,533	25,993,282	24,942,747	25,143,490
2,912,523	2 970 276	4,242,674	5,942,293	6 566 206
2,912,323	2,879,376	4,242,074	3,942,293	6,566,206
				123,196
2,912,523	2,879,376	4,242,674	5,942,293	6,689,402
\$ 27,100,253	\$ 27,514,909	\$ 30,235,956	\$ 30,885,040	\$ 31,832,892
\$ 140,998	\$ 147,104	\$ 152,779	\$ 217,227	\$ 200,020
548,019	687,905	488,393		597,258
			496,492	
510,732	538,459	511,916	461,166	464,084
1,495,298	1,799,878	1,723,949	1,955,663	2,139,067
876,174	899,164	853,581	375,196	544,283
422.255	205 276	717 002	602 022	7 100 040
422,255	395,376	717,982	602,032	7,109,940
9,591	808,193	850,187	21,775	30,817
4,003,067	5,276,079	5,298,787	4,129,551	11,085,469
4,005,007	3,270,077	3,270,707	7,127,331	11,005,407
2,946,432	1,406,563	3,768,449	5,903,220	6,833,669
2,7 .0, .52	1,100,000	2,700,1.5	2,703,220	
				479,459
				50.000
				50,000
2,254,638	1,406,563	3,768,449	5,903,220	7,363,128
				7,363,128
2,254,638 \$ 6,257,705	1,406,563 \$ 6,682,642	3,768,449 \$ 9,067,236	5,903,220 \$ 10,032,771	
				7,363,128
			\$ 10,032,771	7,363,128
\$ 6,257,705			\$ 10,032,771	7,363,128 \$ 18,448,597
\$ 6,257,705 \$ (20,184,663)	\$ 6,682,642 \$ (19,359,454)	\$ 9,067,236 \$ (20,694,495)	\$ 10,032,771 \$ (20,813,196)	7,363,128 \$ 18,448,597 \$ (14,058,021)
\$ 6,257,705 \$ (20,184,663) (657,885)	\$ 6,682,642 \$ (19,359,454) (1,472,813)	\$ 9,067,236 \$ (20,694,495) (474,225)	\$ 10,032,771 \$ (20,813,196) (39,073)	7,363,128 \$ 18,448,597 \$ (14,058,021) 673,726
\$ 6,257,705 \$ (20,184,663)	\$ 6,682,642 \$ (19,359,454)	\$ 9,067,236 \$ (20,694,495)	\$ 10,032,771 \$ (20,813,196)	7,363,128 \$ 18,448,597 \$ (14,058,021)
\$ 6,257,705 \$ (20,184,663) (657,885)	\$ 6,682,642 \$ (19,359,454) (1,472,813)	\$ 9,067,236 \$ (20,694,495) (474,225)	\$ 10,032,771 \$ (20,813,196) (39,073)	7,363,128 \$ 18,448,597 \$ (14,058,021) 673,726
\$ 6,257,705 \$ (20,184,663) (657,885)	\$ 6,682,642 \$ (19,359,454) (1,472,813)	\$ 9,067,236 \$ (20,694,495) (474,225)	\$ 10,032,771 \$ (20,813,196) (39,073)	7,363,128 \$ 18,448,597 \$ (14,058,021) 673,726
\$ 6,257,705 \$ (20,184,663) (657,885)	\$ 6,682,642 \$ (19,359,454) (1,472,813)	\$ 9,067,236 \$ (20,694,495) (474,225)	\$ 10,032,771 \$ (20,813,196) (39,073)	7,363,128 \$ 18,448,597 \$ (14,058,021) 673,726
\$ 6,257,705 \$ (20,184,663) (657,885)	\$ 6,682,642 \$ (19,359,454) (1,472,813)	\$ 9,067,236 \$ (20,694,495) (474,225)	\$ 10,032,771 \$ (20,813,196) (39,073)	7,363,128 \$ 18,448,597 \$ (14,058,021) 673,726
\$ 6,257,705 \$ (20,184,663) (657,885)	\$ 6,682,642 \$ (19,359,454) (1,472,813)	\$ 9,067,236 \$ (20,694,495) (474,225)	\$ 10,032,771 \$ (20,813,196) (39,073)	7,363,128 \$ 18,448,597 \$ (14,058,021) 673,726
\$ 6,257,705 \$ (20,184,663) (657,885)	\$ 6,682,642 \$ (19,359,454) (1,472,813)	\$ 9,067,236 \$ (20,694,495) (474,225)	\$ 10,032,771 \$ (20,813,196) (39,073)	7,363,128 \$ 18,448,597 \$ (14,058,021) 673,726
\$ 6,257,705 \$ (20,184,663)	\$ 6,682,642 \$ (19,359,454)	\$ 9,067,236 \$ (20,694,495)	\$ 10,032,771 \$ (20,813,196)	7,363,128 \$ 18,448,597 \$ (14,058,021) 673,726 \$ (13,384,295) \$ 17,833,603
\$ 6,257,705 \$ (20,184,663)	\$ 6,682,642 \$ (19,359,454)	\$ 9,067,236 \$ (20,694,495)	\$ 10,032,771 \$ (20,813,196)	7,363,128 \$ 18,448,597 \$ (14,058,021) 673,726 \$ (13,384,295) \$ 17,833,603 297,106
\$ 6,257,705 \$ (20,184,663)	\$ 6,682,642 \$ (19,359,454)	\$ 9,067,236 \$ (20,694,495)	\$ 10,032,771 \$ (20,813,196)	7,363,128 \$ 18,448,597 \$ (14,058,021) 673,726 \$ (13,384,295) \$ 17,833,603
\$ 6,257,705 \$ (20,184,663) (657,885) \$ (20,842,548) \$ 15,003,141 302,208 879,565	\$ 6,682,642 \$ (19,359,454)	\$ 9,067,236 \$ (20,694,495)	\$ 10,032,771 \$ (20,813,196) (39,073) \$ (20,852,269) \$ 17,629,392 283,233 1,011,627	7,363,128 \$ 18,448,597 \$ (14,058,021) 673,726 \$ (13,384,295) \$ 17,833,603 297,106 1,228,691
\$ 6,257,705 \$ (20,184,663) (657,885) \$ (20,842,548) \$ 15,003,141 302,208 879,565 2,511,877	\$ 6,682,642 \$ (19,359,454)	\$ 9,067,236 \$ (20,694,495)	\$ 10,032,771 \$ (20,813,196)	7,363,128 \$ 18,448,597 \$ (14,058,021) 673,726 \$ (13,384,295) \$ 17,833,603 297,106 1,228,691 2,726,954
\$ 6,257,705 \$ (20,184,663)	\$ 6,682,642 \$ (19,359,454)	\$ 9,067,236 \$ (20,694,495)	\$ 10,032,771 \$ (20,813,196)	7,363,128 \$ 18,448,597 \$ (14,058,021) 673,726 \$ (13,384,295) \$ 17,833,603 297,106 1,228,691 2,726,954 1,492,336
\$ 6,257,705 \$ (20,184,663) (657,885) \$ (20,842,548) \$ 15,003,141 302,208 879,565 2,511,877	\$ 6,682,642 \$ (19,359,454)	\$ 9,067,236 \$ (20,694,495)	\$ 10,032,771 \$ (20,813,196)	7,363,128 \$ 18,448,597 \$ (14,058,021) 673,726 \$ (13,384,295) \$ 17,833,603 297,106 1,228,691 2,726,954
\$ 6,257,705 \$ (20,184,663)	\$ 6,682,642 \$ (19,359,454)	\$ 9,067,236 \$ (20,694,495)	\$ 10,032,771 \$ (20,813,196)	7,363,128 \$ 18,448,597 \$ (14,058,021) 673,726 \$ (13,384,295) \$ 17,833,603 297,106 1,228,691 2,726,954 1,492,336
\$ 6,257,705 \$ (20,184,663) (657,885) \$ (20,842,548) \$ 15,003,141 302,208 879,565 2,511,877 1,294,280 1,413,335	\$ 6,682,642 \$ (19,359,454)	\$ 9,067,236 \$ (20,694,495)	\$ 10,032,771 \$ (20,813,196)	7,363,128 \$ 18,448,597 \$ (14,058,021) 673,726 \$ (13,384,295) \$ 17,833,603 297,106 1,228,691 2,726,954 1,492,336 1,868,788
\$ 6,257,705 \$ (20,184,663) (657,885) \$ (20,842,548) \$ 15,003,141 302,208 879,565 2,511,877 1,294,280 1,413,335 376,227	\$ 6,682,642 \$ (19,359,454)	\$ 9,067,236 \$ (20,694,495)	\$ 10,032,771 \$ (20,813,196)	7,363,128 \$ 18,448,597 \$ (14,058,021) 673,726 \$ (13,384,295) \$ 17,833,603 297,106 1,228,691 2,726,954 1,492,336 1,868,788 (248,726)
\$ 6,257,705 \$ (20,184,663) (657,885) \$ (20,842,548) \$ 15,003,141 302,208 879,565 2,511,877 1,294,280 1,413,335	\$ 6,682,642 \$ (19,359,454)	\$ 9,067,236 \$ (20,694,495)	\$ 10,032,771 \$ (20,813,196)	7,363,128 \$ 18,448,597 \$ (14,058,021) 673,726 \$ (13,384,295) \$ 17,833,603 297,106 1,228,691 2,726,954 1,492,336 1,868,788
\$ 6,257,705 \$ (20,184,663) (657,885) \$ (20,842,548) \$ 15,003,141 302,208 879,565 2,511,877 1,294,280 1,413,335 376,227	\$ 6,682,642 \$ (19,359,454)	\$ 9,067,236 \$ (20,694,495)	\$ 10,032,771 \$ (20,813,196)	7,363,128 \$ 18,448,597 \$ (14,058,021) 673,726 \$ (13,384,295) \$ 17,833,603 297,106 1,228,691 2,726,954 1,492,336 1,868,788 (248,726)
\$ 6,257,705 \$ (20,184,663) (657,885) \$ (20,842,548) \$ 15,003,141 302,208 879,565 2,511,877 1,294,280 1,413,335 376,227 268,471	\$ 6,682,642 \$ (19,359,454)	\$ 9,067,236 \$ (20,694,495)	\$ 10,032,771 \$ (20,813,196)	7,363,128 \$ 18,448,597 \$ (14,058,021) 673,726 \$ (13,384,295) \$ 17,833,603 297,106 1,228,691 2,726,954 1,492,336 1,868,788 (248,726) 92,879
\$ 6,257,705 \$ (20,184,663) (657,885) \$ (20,842,548) \$ 15,003,141 302,208 879,565 2,511,877 1,294,280 1,413,335 376,227	\$ 6,682,642 \$ (19,359,454)	\$ 9,067,236 \$ (20,694,495)	\$ 10,032,771 \$ (20,813,196)	7,363,128 \$ 18,448,597 \$ (14,058,021) 673,726 \$ (13,384,295) \$ 17,833,603 297,106 1,228,691 2,726,954 1,492,336 1,868,788 (248,726)
\$ 6,257,705 \$ (20,184,663) (657,885) \$ (20,842,548) \$ 15,003,141 302,208 879,565 2,511,877 1,294,280 1,413,335 376,227 268,471	\$ 6,682,642 \$ (19,359,454)	\$ 9,067,236 \$ (20,694,495)	\$ 10,032,771 \$ (20,813,196)	\$ (14,058,021) 673,726 \$ (13,384,295) \$ 17,833,603 297,106 1,228,691 2,726,954 1,492,336 1,868,788 (248,726) 92,879 29,460
\$ 6,257,705 \$ (20,184,663) (657,885) \$ (20,842,548) \$ 15,003,141 302,208 879,565 2,511,877 1,294,280 1,413,335 376,227 268,471 74,449	\$ 6,682,642 \$ (19,359,454)	\$ 9,067,236 \$ (20,694,495)	\$ 10,032,771 \$ (20,813,196)	7,363,128 \$ 18,448,597 \$ (14,058,021) 673,726 \$ (13,384,295) \$ 17,833,603 297,106 1,228,691 2,726,954 1,492,336 1,868,788 (248,726) 92,879 29,460 (760,811)
\$ 6,257,705 \$ (20,184,663) (657,885) \$ (20,842,548) \$ 15,003,141 302,208 879,565 2,511,877 1,294,280 1,413,335 376,227 268,471	\$ 6,682,642 \$ (19,359,454)	\$ 9,067,236 \$ (20,694,495)	\$ 10,032,771 \$ (20,813,196)	\$ (14,058,021) 673,726 \$ (13,384,295) \$ 17,833,603 297,106 1,228,691 2,726,954 1,492,336 1,868,788 (248,726) 92,879 29,460
\$ 6,257,705 \$ (20,184,663) (657,885) \$ (20,842,548) \$ 15,003,141 302,208 879,565 2,511,877 1,294,280 1,413,335 376,227 268,471 74,449	\$ 6,682,642 \$ (19,359,454)	\$ 9,067,236 \$ (20,694,495)	\$ 10,032,771 \$ (20,813,196)	7,363,128 \$ 18,448,597 \$ (14,058,021) 673,726 \$ (13,384,295) \$ 17,833,603 297,106 1,228,691 2,726,954 1,492,336 1,868,788 (248,726) 92,879 29,460 (760,811)
\$ 6,257,705 \$ (20,184,663) (657,885) \$ (20,842,548) \$ 15,003,141 302,208 879,565 2,511,877 1,294,280 1,413,335 376,227 268,471 74,449 22,123,553	\$ 6,682,642 \$ (19,359,454)	\$ 9,067,236 \$ (20,694,495)	\$ 10,032,771 \$ (20,813,196)	7,363,128 \$ 18,448,597 \$ (14,058,021) 673,726 \$ (13,384,295) \$ 17,833,603 297,106 1,228,691 2,726,954 1,492,336 1,868,788 (248,726) 92,879 29,460 (760,811)
\$ 6,257,705 \$ (20,184,663) (657,885) \$ (20,842,548) \$ 15,003,141 302,208 879,565 2,511,877 1,294,280 1,413,335 376,227 268,471 74,449	\$ 6,682,642 \$ (19,359,454)	\$ 9,067,236 \$ (20,694,495)	\$ 10,032,771 \$ (20,813,196)	7,363,128 \$ 18,448,597 \$ (14,058,021) 673,726 \$ (13,384,295) \$ 17,833,603 297,106 1,228,691 2,726,6954 1,492,336 1,868,788 (248,726) 92,879 29,460 (760,811) 24,560,280
\$ 6,257,705 \$ (20,184,663) (657,885) \$ (20,842,548) \$ 15,003,141 302,208 879,565 2,511,877 1,294,280 1,413,335 376,227 268,471 74,449 22,123,553	\$ 6,682,642 \$ (19,359,454)	\$ 9,067,236 \$ (20,694,495)	\$ 10,032,771 \$ (20,813,196)	7,363,128 \$ 18,448,597 \$ (14,058,021) 673,726 \$ (13,384,295) \$ 17,833,603 297,106 1,228,691 2,726,954 1,492,336 1,868,788 (248,726) 92,879 29,460 (760,811)
\$ 6,257,705 \$ (20,184,663) (657,885) \$ (20,842,548) \$ 15,003,141 302,208 879,565 2,511,877 1,294,280 1,413,335 376,227 268,471 74,449 22,123,553	\$ 6,682,642 \$ (19,359,454)	\$ 9,067,236 \$ (20,694,495)	\$ 10,032,771 \$ (20,813,196)	7,363,128 \$ 18,448,597 \$ (14,058,021) 673,726 \$ (13,384,295) \$ 17,833,603 297,106 1,228,691 2,726,954 1,492,336 1,868,788 (248,726) 92,879 29,460 (760,811) 24,560,280
\$ 6,257,705 \$ (20,184,663) (657,885) \$ (20,842,548) \$ 15,003,141 302,208 879,565 2,511,877 1,294,280 1,413,335 376,227 268,471 74,449 22,123,553	\$ 6,682,642 \$ (19,359,454)	\$ 9,067,236 \$ (20,694,495)	\$ 10,032,771 \$ (20,813,196)	7,363,128 \$ 18,448,597 \$ (14,058,021) 673,726 \$ (13,384,295) \$ 17,833,603 297,106 1,228,691 2,726,6954 1,492,336 1,868,788 (248,726) 92,879 29,460 (760,811) 24,560,280
\$ 6,257,705 \$ (20,184,663) (657,885) \$ (20,842,548) \$ 15,003,141 302,208 879,565 2,511,877 1,294,280 1,413,335 376,227 268,471 74,449 22,123,553	\$ 6,682,642 \$ (19,359,454)	\$ 9,067,236 \$ (20,694,495)	\$ 10,032,771 \$ (20,813,196)	7,363,128 \$ 18,448,597 \$ (14,058,021) 673,726 \$ (13,384,295) \$ 17,833,603 297,106 1,228,691 2,726,954 1,492,336 1,868,788 (248,726) 92,879 29,460 (760,811) 24,560,280 17,995 760,811
\$ 6,257,705 \$ (20,184,663) (657,885) \$ (20,842,548) \$ 15,003,141 302,208 879,565 2,511,877 1,294,280 1,413,335 376,227 268,471 74,449 22,123,553 13,874	\$ 6,682,642 \$ (19,359,454)	\$ 9,067,236 \$ (20,694,495)	\$ 10,032,771 \$ (20,813,196)	7,363,128 \$ 18,448,597 \$ (14,058,021) 673,726 \$ (13,384,295) \$ 17,833,603 297,106 1,228,691 2,726,954 1,492,336 1,868,788 (248,726) 92,879 29,460 (760,811) 24,560,280 17,995 760,811 778,806
\$ 6,257,705 \$ (20,184,663) (657,885) \$ (20,842,548) \$ 15,003,141 302,208 879,565 2,511,877 1,294,280 1,413,335 376,227 268,471 74,449 22,123,553	\$ 6,682,642 \$ (19,359,454)	\$ 9,067,236 \$ (20,694,495)	\$ 10,032,771 \$ (20,813,196)	7,363,128 \$ 18,448,597 \$ (14,058,021) 673,726 \$ (13,384,295) \$ 17,833,603 297,106 1,228,691 2,726,954 1,492,336 1,868,788 (248,726) 92,879 29,460 (760,811) 24,560,280 17,995 760,811
\$ 6,257,705 \$ (20,184,663) (657,885) \$ (20,842,548) \$ 15,003,141 302,208 879,565 2,511,877 1,294,280 1,413,335 376,227 268,471 74,449 22,123,553 13,874	\$ 6,682,642 \$ (19,359,454)	\$ 9,067,236 \$ (20,694,495)	\$ 10,032,771 \$ (20,813,196)	7,363,128 \$ 18,448,597 \$ (14,058,021) 673,726 \$ (13,384,295) \$ 17,833,603 297,106 1,228,691 2,726,954 1,492,336 1,868,788 (248,726) 92,879 29,460 (760,811) 24,560,280 17,995 760,811 778,806
\$ 6,257,705 \$ (20,184,663) (657,885) \$ (20,842,548) \$ 15,003,141 302,208 879,565 2,511,877 1,294,280 1,413,335 376,227 268,471 74,449 22,123,553 13,874	\$ 6,682,642 \$ (19,359,454)	\$ 9,067,236 \$ (20,694,495)	\$ 10,032,771 \$ (20,813,196)	7,363,128 \$ 18,448,597 \$ (14,058,021) 673,726 \$ (13,384,295) \$ 17,833,603 297,106 1,228,691 2,726,954 1,492,336 1,868,788 (248,726) 92,879 29,460 (760,811) 24,560,280 17,995 760,811 778,806
\$ 6,257,705 \$ (20,184,663)	\$ 6,682,642 \$ (19,359,454)	\$ 9,067,236 \$ (20,694,495)	\$ 10,032,771 \$ (20,813,196)	7,363,128 \$ 18,448,597 \$ (14,058,021) 673,726 \$ (13,384,295) \$ 17,833,603 297,106 1,228,691 2,726,954 1,492,336 1,868,788 (248,726) 92,879 29,460 (760,811) 24,560,280 17,995 760,811 778,806 \$ 25,339,086
\$ 6,257,705 \$ (20,184,663) (657,885) \$ (20,842,548) \$ 15,003,141 302,208 879,565 2,511,877 1,294,280 1,413,335 376,227 268,471 74,449 22,123,553 13,874 \$ 22,137,427 \$ 1,938,890	\$ 6,682,642 \$ (19,359,454)	\$ 9,067,236 \$ (20,694,495)	\$ 10,032,771 \$ (20,813,196)	7,363,128 \$ 18,448,597 \$ (14,058,021) 673,726 \$ (13,384,295) \$ 17,833,603 297,106 1,228,691 2,726,954 1,492,336 1,868,788 (248,726) 92,879 29,460 (760,811) 24,560,280 17,995 760,811 778,806 \$ 25,339,086 \$ 10,502,259
\$ 6,257,705 \$ (20,184,663) (657,885) \$ (20,842,548) \$ 15,003,141 302,208 879,565 2,511,877 1,294,280 1,413,335 376,227 268,471 74,449 22,123,553 13,874 \$ 22,137,427 \$ 1,938,890 (644,011)	\$ 6,682,642 \$ (19,359,454)	\$ 9,067,236 \$ (20,694,495)	\$ 10,032,771 \$ (20,813,196)	7,363,128 \$ 18,448,597 \$ (14,058,021) 673,726 \$ (13,384,295) \$ 17,833,603 297,106 1,228,691 2,726,954 1,492,336 1,868,788 (248,726) 92,879 29,460 (760,811) 24,560,280 17,995 760,811 778,806 \$ 25,339,086 \$ 10,502,259 1,452,532
\$ 6,257,705 \$ (20,184,663) (657,885) \$ (20,842,548) \$ 15,003,141 302,208 879,565 2,511,877 1,294,280 1,413,335 376,227 268,471 74,449 22,123,553 13,874 \$ 22,137,427 \$ 1,938,890	\$ 6,682,642 \$ (19,359,454)	\$ 9,067,236 \$ (20,694,495)	\$ 10,032,771 \$ (20,813,196)	7,363,128 \$ 18,448,597 \$ (14,058,021) 673,726 \$ (13,384,295) \$ 17,833,603 297,106 1,228,691 2,726,954 1,492,336 1,868,788 (248,726) 92,879 29,460 (760,811) 24,560,280 17,995 760,811 778,806 \$ 25,339,086

## THIS PAGE INTENTIONALLY LEFT BLANK



# VILLAGE OF NORTH PALM BEACH FUND BALANCES, GOVERNMENTAL FUNDS

#### LAST TEN FISCAL YEARS

(MODIFIED ACCRUAL BASIS OF ACCOUNTING) Unaudited

	2013	2014	2015	2016	2017
General Fund Nonspendable Restricted Committed Assigned	\$ 293,674 317,190 442,833 200,016	\$ 244,438 135,255 216,808	\$ 155,594 131,931 319,888	\$ 358,606 353,019 208,204	\$ 183,220 781,756 316,266
Unassigned Total general fund	11,451,668 \$ 12,705,381	12,391,362 \$ 12,987,863	10,802,623 \$ 11,410,036	10,724,049	11,811,468 \$ 13,092,710
All other Governmental Funds		Ф 45.500	¢ 45.500	Φ 45.500	Ф 12.000.744
Restricted Assigned Special revenue funds Capital projects funds	\$ 47,652 1,799,617	\$ 45,500 325,152 841,850	\$ 45,500 318,526 1,448,620	\$ 45,500 508,481 1,604,073	\$ 13,988,744 388,981 1,670,196
Unassigned Total all other governmental funds	\$ 1,847,269	\$ 1,212,502	\$ 1,812,646	\$ 2,158,054	\$ 16,047,921
	2010	2010	2020	2021	2022
General Fund	2018	2019	2020	2021	2022
Nonspendable Restricted Committed	\$ 2,789,824 61,227	\$ 2,789,824 61,227	\$ 2,325,778 79,730	\$ 2,102,739 87,342	\$ 1,839,603 180,748
Assigned Unassigned Total general fund	582,008 8,177,758 \$ 11,610,817	582,008 8,177,758 \$ 11,610,817	176,865 11,622,285 \$ 14,204,658	494,163 13,892,476 \$ 16,576,720	369,653 13,653,372 \$ 16,043,376
All other Governmental Funds Restricted	\$ 11,826,016	\$ 464,309	\$ 906,759	\$ 1,331,574	\$ 1,022,545
Assigned Special revenue funds Capital projects funds Unassigned	3,506 5,398,245 (114,279)	3,507 3,727,482 (421,599)	263,798 1,151,011	252,000 1,010,681	6,915,128 2,581,131 (2,946)
Total all other governmental funds	\$ 17,113,488	\$ 3,773,699	\$ 2,321,568	\$ 2,594,255	\$ 10,515,858

# VILLAGE OF NORTH PALM BEACH CHANGES IN FUND BALANCES, GOVERNMENTAL FUNDS

#### LAST TEN FISCAL YEARS

(MODIFIED ACCRUAL BASIS OF ACCOUNTING) Unaudited

				Fiscal Y	l'ear
	2013	2014	<u>2015</u>	<u>2016</u>	2017
Revenues:					
Taxes	\$ 13,601,783	\$ 13,930,877	\$ 15,167,694	\$ 16,109,173	\$ 17,118,361
Licenses and Permits	803,337	1,344,653	947,158	1,235,782	997,656
Intergovernmental	1,817,603	1,688,608	1,758,246	1,765,836	2,417,809
Charges for services	2,141,437	2,320,305	2,231,673	2,364,013	2,321,298
Fines and forfeitures	131,524	117,869	128,235	91,534	124,395
Investment earnings	37,029	16,653	108,794	103,353	126,926
Miscellaneous	207,076	258,086	122,107	191,250	157,063
Total revenues	18,739,789	19,677,051	20,463,907	21,860,941	23,263,508
Expenditures:					
General government	2,346,281	2,541,546	2,904,553	2,876,521	2,970,223
Public safety	7,947,221	8,947,627	8,966,077	9,129,947	9,166,060
Public works	3,733,977	3,773,689	4,255,636	4,266,749	4,882,159
Community development	933,117	1,004,642	1,270,399	1,351,061	1,190,759
Leisure services	2,491,559	2,644,598	2,514,495	2,448,164	2,591,866
Other government					
Capital outlay	1,110,051	1,117,234	1,530,430	1,209,249	2,123,742
Debt service					
Principal payments					
Interest paid on debt					
Total expenditures	18,562,206	20,029,336	21,441,590	21,281,691	22,924,809
Excess of revenues over (under) expenditures	177,583	(352,285)	(977,683)	579,250	338,699
Other financing sources (uses)					
Transfers in	265,000	323,000	2,091,246	1,503,750	1,503,750
Transfers out	(265,000)	(323,000)	(2,091,246)	(1,503,750)	(1,503,750)
Financing contracts	. , ,	` , ,	. , , ,		,
Proceeds from debt issuance					15,000,000
Miscellaneous					
Total other financing sources (uses)					15,000,000
Net change in fund balances	\$ 177,583	\$ (352,285)	\$ (977,683)	\$ 579,250	\$ 15,338,699
Debt service as a percentage of noncapital expenditures	-	-	-	-	-

2018	2019	2020	<u>2021</u>	2022
\$ 19,111,506	\$ 20,366,831	\$ 21,127,770	\$ 21,805,910	\$ 22,349,999
1,222,594	1,522,913	1,320,361	1,574,639	1,764,430
2,679,389	2,910,395	3,857,230	3,189,191	10,155,774
2,200,860	2,399,174	2,169,814	1,726,853	1,968,268
100,140	100,188	197,343	154,410	169,045
376,227	811,915	502,335	81,338	(248,726)
 412,513	510,688	160,147	296,245	364,911
26,103,229	28,622,104	29,335,000	28,828,586	36,523,701
3,059,623	3,275,570	3,265,210	3,507,052	3,612,174
9,669,361	10,350,598	10,418,956	10,853,605	11,602,110
5,313,834	5,255,606	5,300,077	5,117,986	4,988,651
1,429,764	1,532,428	1,382,443	1,292,216	1,437,597
2,613,664	2,664,689	2,305,309	1,695,054	2,431,335
5,507,617	15,487,329	5,094,135	3,528,772	4,145,090
680,000	882,777	934,496	1,106,148	1,278,543
613,101	488,786	502,193	491,022	476,504
28,886,964	39,937,783	29,202,819	27,591,855	29,972,004
(2,783,735)	(11,315,679)	132,181	1,236,731	6,551,697
4.062.207	407.000	044 475	(25.200	2.012.215
4,963,307 (4,963,307)	407,000 (407,000)	844,475 (844,475)	625,280 (899,280)	2,913,315 (3,291,865)
(4,905,307)	343,299	1,009,529	1,682,018	1,215,112
	343,299	1,009,329	1,082,018	1,213,112
 	343,299	1,009,529	1,408,018	836,562
\$ (2,783,735)	\$ (10,972,380)	\$ 1,141,710	\$ 2,644,749	\$ 7,388,259
-	5.53%	5.70%	5.90%	6.79%

# VILLAGE OF NORTH PALM BEACH NET ASSESSED VALUE AND ESTIMATED ACTUAL VALUE OF TAXABLE PROPERTY LAST TEN FISCAL YEARS

Real Property

Fiscal Year Ended Sept 30,	Tax Roll Year	Residential Property	Commercial Property	Personal Property	Total Net Market - Assessed Value	Total Direct Tax Rate
2013	2012	1,254,302,880	195,770,816	30,033,151	1,480,106,847	6.9723
2014	2013	1,287,481,785	203,512,929	33,792,851	1,524,787,565	6.8731
2015	2014	1,355,969,888	214,484,701	34,077,944	1,604,532,533	7.3300
2016	2015	1,453,735,176	232,020,936	36,939,006	1,722,695,118	7.3300
2017	2016	1,545,192,840	259,097,141	40,181,846	1,844,471,827	7.3300
2018	2017	1,804,338,668	279,488,569	35,855,827	2,119,683,064	7.3300
2019	2018	1,897,471,175	297,293,001	38,440,924	2,233,205,100	7.5000
2020	2019	1,991,785,138	315,226,821	37,569,787	2,344,581,746	7.5000
2021	2020	2,063,558,234	330,847,141	38,837,770	2,433,243,145	7.5000
2022	2021	2,244,316,264	336,972,923	42,155,674	2,623,444,861	7.0500

**Note:** Assessed values are established by the Palm Beach Property Appraiser's office as of January 1, each year. Assessments were increased to 100% of market value as of 1980.

Property in the Village is reassessed each year. Property is assessed at actual value, therefore the assessed values are equal to actual value. Tax rates are per \$1,000 of assessed value.

**Source:** Palm Beach County Property Appraiser

# VILLAGE OF NORTH PALM BEACH PROPERTY TAX RATES - DIRECT AND OVERLAPPING GOVERNMENTS LAST TEN FISCAL YEARS

				Overlapping Rates	(1)	
			Palm Beach			Total
			County	Palm		Direct and
Fiscal	Tax Roll	Village of	School	Beach	Special	Overlapping
Year	Year	N. Palm Beach	District	County	Districts	Rates
2013	2012	6.9723	7.7780	4.9902	2.3154	22.0559
2014	2013	6.8731	7.5860	4.9852	2.2280	21.6723
2015	2014	7.3300	7.5940	4.9729	2.1732	22.0701
2016	2015	7.3300	7.5120	4.9277	2.0974	21.8671
2017	2016	7.3300	7.0700	4.9142	1.9453	21.2595
2018	2017	7.3300	6.7690	4.9023	1.7818	20.7831
2019	2018	7.5000	4.8980	6.5720	1.6920	20.6620
2020	2019	7.5000	7.1640	4.8580	1.6873	21.2093
2021	2020	7.5000	7.0100	4.8124	1.6753	20.9977
2022	2021	7.0500	6.8750	4.8149	1.6386	20.3785

**Note:** All millage rates are based on \$1 for every \$1,000 of assessed value.

Source: North Palm Beach: Notice of Ad Valorem Taxes and Non-Ad Valorem Assessments

(1) Overlapping rates are those of local and county governments that apply to property owners within the Village of North Palm Beach. Not all overlapping rates apply to all Village of North Palm Beach property owners (i.e. The rates for special districts apply only to the proportion of the government's property owners whose property is located within the geographic boundaries of the special district.)

# VILLAGE OF NORTH PALM BEACH PRINCIPAL PROPERTY TAXPAYERS

#### 2022 & 2013 Presented

	2022			2013		
	Percentage of Total Village Net				Percentage of Total Village Net	
	Taxable		Taxable	Taxable		Taxable
	Assessed		Assessed	Assessed		Assessed
<u>Taxpayers</u>	<u>Value</u>	Rank	<u>Value</u>	<u>Value</u>	Rank	<u>Value</u>
Olen Residential Realty	40,521,502	1	1.54%	19,464,791	1	1.32%
SHM Old Port Cove LLC	34,848,306	2	1.33%			
Sanctuary Bay Trust Corporation	31,963,122	3	1.22%	15,461,523	4	1.04%
Crystal Cove Commons LLC	28,581,506	4	1.09%			
Florida Power & Light	27,397,787	5	1.04%	16,063,163	3	1.09%
Shoppes at City CentreLLC	18,149,913	6	0.69%			
New Country Motor Cars of PB LLC	16,842,476	7	0.64%	10,702,476	5	0.72%
SHM North Palm Beach LLC	12,766,261	8	0.49%			
Chouest Gary	10,573,076	9	0.40%			
NP Devland Holdings LLC	7,739,387	10	0.30%			
Old Port Cove Equities, INC				17,956,563	2	1.21%
Crystal Tree Property Owners				7,000,000	6	0.47%
CF02 Palm Beach III LP				7,000,000	7	0.47%
Old Port Cove Holdings, INC				6,663,383	8	0.45%
Bozzuto, Michael A				6,047,908	9	0.41%
Village Shoppers at US 1LLC				4,770,298	10	0.32%
Total	\$ 229,383,336		8.74%	\$ 111,130,105		7.50%

**Source:** Palm Beach Country Appraiser

Note: Assessed values are established by the Palm Beach Property Appraiser's offices as of January 1, each year.

# VILLAGE OF NORTH PALM BEACH PROPERTY TAX LEVIES AND COLLECTIONS LAST TEN CALENDAR YEARS

# Collected within

		the Fiscal Year			Total Colle	ections	
Fiscal Year		Total Taxes	of the Lo	evy	Collections in	to Dat	e
Ending	Tax Roll	Levied for		Percent	Subsequent		Percent
Sept 30,	Year	Fiscal Year	Amount	of Levy	Years	Amount	of Levy
2013	2012	10,424,715	9,948,550	96.05%	36,366	9,984,916	96.40%
2014	2013	10,358,172	10,097,763	96.14%	57,493	10,155,256	96.68%
2015	2014	10,503,598	11,350,738	96.51%	14,777	11,365,515	96.64%
2016	2015	11,761,226	12,197,736	103.71%	57,133	12,254,869	104.20%
2017	2016	12,627,355	13,051,272	103.36%	41,267	13,092,539	103.68%
2018	2017	13,519,978	14,999,572	110.94%	3,390	15,002,962	110.97%
2019	2018	15,537,277	16,176,654	104.12%	6,223	16,182,877	104.16%
2020	2019	16,749,038	16,980,948	101.38%	7,965	16,988,913	101.43%
2021	2020	17,584,371	17,608,184	100.14%	21,233	17,629,417	100.26%
2022	2021	18,249,331	17,832,252	97.71%	1,406	17,833,658	97.72%

Source: Palm Beach Country Property Appraiser

# VILLAGE OF NORTH PALM BEACH RATIOS OF OUTSTANDING DEBT BY TYPE LAST TEN FISCAL YEARS

Governmental	l Activities	Business-type Activities				
Loans <u>Payable</u>	Financing Contracts	Loans Payable	Financing Contracts	<u>Total</u>	Percent of Median Personal <u>Income (1)</u>	Per <u>Capita</u>
-	-	3,357,875	396,055	3,753,930	0.49%	305.37
-	_	3,096,925	274,471	3,371,396	0.46%	266.62
-	-	2,824,987	147,767	2,972,754	0.37%	234.94
-	-	2,684,913	-	2,684,913	0.35%	212.20
15,000,000	_	2,247,088	-	17,247,088	1.85%	1,292.69
14,320,000	_	1,939,366	-	16,259,366	1.79%	1,229.26
13,515,000	265,522	1,618,633	-	15,399,155	1.74%	1,161.32
12,680,000	1,175,555	1,284,668	-	15,140,223	1.70%	1,135.63
11,815,000	2,616,425	936,310	-	15,367,735	1.55%	1,173.47
10,915,000	3,452,994	573,333	-	14,941,327	1.52%	1,132.69
	Loans Payable  15,000,000 14,320,000 13,515,000 12,680,000 11,815,000	Payable Contracts	Loans Payable         Financing Contracts         Loans Payable           -         -         3,357,875           -         -         3,096,925           -         -         2,824,987           -         -         2,684,913           15,000,000         -         2,247,088           14,320,000         -         1,939,366           13,515,000         265,522         1,618,633           12,680,000         1,175,555         1,284,668           11,815,000         2,616,425         936,310	Governmental Activities         Activities           Loans Payable         Financing Contracts         Loans Payable         Financing Contracts           -         -         3,357,875         396,055           -         -         3,096,925         274,471           -         -         2,824,987         147,767           -         -         2,684,913         -           15,000,000         -         2,247,088         -           14,320,000         -         1,939,366         -           13,515,000         265,522         1,618,633         -           12,680,000         1,175,555         1,284,668         -           11,815,000         2,616,425         936,310         -	Governmental Activities         Activities           Loans Payable         Financing Contracts         Loans Payable         Financing Contracts         Total           -         -         3,357,875         396,055         3,753,930           -         -         3,096,925         274,471         3,371,396           -         -         2,824,987         147,767         2,972,754           -         -         2,684,913         -         2,684,913           15,000,000         -         2,247,088         -         17,247,088           14,320,000         -         1,939,366         -         16,259,366           13,515,000         265,522         1,618,633         -         15,399,155           12,680,000         1,175,555         1,284,668         -         15,140,223           11,815,000         2,616,425         936,310         -         15,367,735	Governmental Activities         Activities         Percent of Median Personal Income (1)           Loans Payable         Financing Contracts         Description Financing Payable         Financing Contracts         Total Income (1)           -         -         3,357,875         396,055         3,753,930         0.49%           -         -         3,096,925         274,471         3,371,396         0.46%           -         -         2,824,987         147,767         2,972,754         0.37%           -         -         2,684,913         -         2,684,913         0.35%           15,000,000         -         2,247,088         -         17,247,088         1.85%           14,320,000         -         1,939,366         -         16,259,366         1.79%           13,515,000         265,522         1,618,633         -         15,399,155         1.74%           12,680,000         1,175,555         1,284,668         -         15,140,223         1.70%           11,815,000         2,616,425         936,310         -         15,367,735         1.55%

**Note:** Details regarding the Village's outstanding debt may be found in the notes to the financial statements.

<sup>(1)</sup> See the Schedule of Demographic and Economic Statistics on page 103 for personal income and population data.

#### DIRECT AND OVERLAPPING GOVERNMENTAL ACTIVITIES DEBT

#### **SEPTEMBER 30, 2022**

Unaudited

Government Unit	Net Debt <u>Outstanding</u>	Percentage Applicable to the Village of North Palm Beach (1)	th	Amount oplicable to e Village of h Palm Beach
Debt repaid with property taxes:				
Palm Beach County	\$ 29,059	1.18%	\$	343
Palm Beach County School Board	4,273	1.12%		48
Other debt: Palm Beach County Palm Beach County School Board	625,025	1.18% 1.12%		7,375
Subtotal, overlapping debt				7,766
Village of North Palm Beach Direct Debt				14,367,994
Total direct and overlapping debt			\$	14,375,760

**Sources:** Palm Beach County Tax Appraiser's Office

Palm Beach County School Board Palm Beach County Clerk & Comptroller

**Note:** Overlapping governments are those that coincide, at least in part, with the geographic boundaries of the Village. This schedule estimates the portion of the outstanding debt of those overlapping governments that is borne by the residents and businesses of the Village of North Palm Beach. This process recognizes that, when considering the Village's ability to issue and repay long-term debt, the entire debt burden borne by the residents and businesses should be taken into account. However, this does not imply that every taxpayer is a resident, and therefore responsible for repaying the debt, of each overlapping government.

(1) For debt repaid with property taxes, the percentage of overlapping debt applicable is estimated using taxable assessed property values. Value that is within the Village's boundaries and dividing it by the County's and School Board's total taxable assessed value. This approach was also used for the other debt.

### Pledged - Revenue Coverage Country Club Bonds Last Ten Fiscal Years

Unaudited

Fiscal	Gross	Operating		Required Debt	
		Operating			
Year	Revenues (1)	Expenses (2)	Net Revenue	Service	Coverage (3)
2013	3,586,001	2,986,080	599,921	394,900	1.52
2014	3,656,636	3,248,284	408,352	394,900	1.03
2015	3,799,245	3,226,907	572,338	394,900	1.45
2016	3,766,196	3,333,395	432,801	394,900	1.10
2017	2,956,706	2,472,812	483,894	394,900	1.23
2018	2,268,512	2,227,913	40,599	394,900	0.10
2019	1,407,367	2,443,701	(1,036,334)	394,900	-2.62
2020	3,769,907	3,504,881	265,026	394,900	0.67
2021	5,903,220	4,964,502	938,718	394,900	2.38
2022	6,848,425	5,476,786	1,371,639	394,900	3.47

Note: The Non-Ad Valorem Revenue Notes, Series 2017 do not have any pledged revenues.

- (1) Gross revenue includes all revenues derived by the Village from the ownership and operation of the Country Club.
- (2) Operating expenses excludes non-cash expenses
- (3) Coverage should be not less than 1.00.

#### **DEMOGRAPHIC AND ECONOMIC STATISTICS**

#### LAST TEN CALENDAR YEARS

Unaudited

			Per	Palm Beach
		Median	Capita	County
Calendar		Personal	Personal	Unemployment
Year	Population (1)	Income (1)	Income (1)	Rate (2)
2013 (estimate)	12,293	***59,778	****42,830	**4.66
2014 (estimate)	12,645	***63,349	****43,120	**3.92
2015 (estimate)	12,653	***61,057	****43,120	**3.15
2016 (estimate)	12,817	***61,653	****45,110	**2.10
2017 (estimate)	13,342	***69,718	****46,160	**2.70
2018 (estimate)	13,227	***68,833	****46,160	**1.79
2019 (estimate)	13,260	***66,898	****48,240	**1.24
2020 (estimate)	13,332	***66,898	****48,240	**1.15
2021 (estimate)	13,096	***75,510	****52,970	**4.38
2022 (estimate)	13,191	***74,666	****52,970	**0.77

**Sources:** Business Development Board

US Census Bureau

**Note:** (1) All information available at the current time is presented.

<sup>\*\*</sup> North Palm Beach Unemployment Rate for 2022 presented

<sup>\*\*\*</sup> North Palm Beach Median Personal Income for 2022 presented

<sup>\*\*\*\*</sup> West Palm Beach/Ft Lauderdale/Miami Mean Income data presented

#### PRINCIPAL EMPLOYERS

#### 2022 & 2013 Presented

	2	022	2013				
<u>Employer</u>	<u>Employees</u>	Percentage of Total <u>Employment</u>	<u>Employees</u>	Percentage of Total Employment			
Palm Beach Country School District	22,426	2.94%	21,499	3.21%			
State Government	9,934	1.30%		0.00%			
Federal Government	6,878	0.90%		0.00%			
Palm Beach County Government	5,753	0.75%	5,330	0.79%			
Tenet Coastal Division PBC	5,734	0.75%	6,100	0.91%			
NextEra Energy (Florida Power & Light)	5,330	0.70%	3,804	0.57%			
Florida Alantic University	5,059	0.66%	2,980	0.44%			
Boca Raton Regional Hospital (2)	3,135	0.41%	2,250	0.34%			
Veterans Health Administration	2,600	0.34%	2,700	0.40%			
Hospital Corporation of America (HCA) (1)	2,419	0.32%	2,714	0.40%			
The Breakers Hotel	2,300	0.30%	1,800	0.27%			
Baptist Health South Florida Hospital (3)	2,282	0.30%	2,643	0.39%			
Office Depot	2,000	0.26%	2,000	0.30%			
Florida Crystal Corp.	2,000	0.26%		0.00%			
Jupiter Medical Center	1,880	0.25%	1,600	0.24%			
City of Boca Raton	1,810	0.24%		0.00%			
City of West Palm Beach	1,725	0.23%		0.00%			
	83,265	10.91%	55,420	8.26%			

Source: Business Development Board of Palm Beach County, floridajobs.org

- \* Employer: Palm Beach County Information is not available for the Village of North Palm Beach.
- \*\* Percentage of total employment is calculated using Palm Beach County's available labor force in each of the respective years presented.
- \*\*\* Most current data available in BDP.org

#### **Notes:**

- (1) Formerly Columbia Palm Beach Health Care Systems, Inc
- (2) Formerly Boca Raton Community Hospital
- (3) Formerly Bethesda Memorial Hospital

# Full-Time Equivalent Village Government Employees by Function LAST TEN FISCAL YEARS (\*)

Number of Employees:	2013	<u>2014</u>	<u>2015</u>	<u>2016</u>	<u>2017</u>	<u>2018</u>	<u>2019</u>	<u>2020</u>	<u>2021</u>	<u>2022</u>
General Government										
Village Manager										
Full-Time	2	2	2	2	4	4	4	4	4	3
Part-Time	0	0	0	0	1	1	1	1	0	0
1 dit-11lik	Ü	U	U	U	1	1	1	1	U	U
Information Technology			_						_	
Full-Time	3	3	3	3	3	3	3	3	3	4
Part-Time	0	0	0	0	0	0	0	1	1	0
Human Resources										
Full-Time	2	2	2	2	2	2	2	2	2	2
Part-Time	0	0	1	2	2	2	2	2	2	2
Village Clerk - Full-Time	3	3	3	3	3	3	3	3	3	3
Finance										
Full-time	5	5	7	7	5	6	6	6	6	6
Part-Time	1	1	0	0	1	0	0	0	0	0
Public Works										
Full-time	37	37	35	34	36	37	37	37	36	32
Part-Time	0	0	0	0	0	0	2	2	2	2
Public Safety Police										
Full-time	43	43	36	36	36	38	38	38	38	40
Part-Time	13	13	13	13	13	15	15	15	15	15
Fire Rescue										
Full-time	24	24	24	24	24	24	24	24	24	24
Part-Time	0	0	0	0	0	0	0	0	1	1
Community Development and Planning										
Full-time	8	10	11	12	13	14	15	15	14	14
Part-Time	2	1	0	0	1	1	1	0	2	2
Leisure Services										
Library										
Full-time	6	6	7	7	7	7	7	7	7	7
Part-Time	10	10	9	9	9	7	7	9	9	9
Recreation										
Full-time	6	6	6	6	6	6	6	5	5	5
Part-Time	43	43	43	43	43	42	42	16	17	16
Other Government - Country Club **										
Full-time	6	8	8	8	5	5	6	7	9	10
Part-Time	54	65	65	65	27	27	27	28	26	62
Total Number of Employees Budgeted FY Ending	268	282	275	276	241	244	248	225	226	259

<sup>\*</sup> Variance exists due to the employment of seasonal and part-time employees.

Source: Village of North Palm Beach Budget Report

<sup>\*\*</sup> Includes Golf/Pool/Tennis

# VILLAGE OF NORTH PALM BEACH OPERATING INDICATORS BY FUNCTION/PROGRAM LAST TEN FISCAL YEARS

	2013	2014	2015	2016	2017	2018	2019	2020	2021	2022
FUNCTION/PROGRAM	2013	<u>2014</u>	<u> 2013</u>	<u> 2010</u>	<u> 2017</u>	2018	2019	<u>2020</u>	<u>2021</u>	<u>2022</u>
PUBLIC WORKS										
Sanitation (Tons of Refuse Collected)	10.720	10,720	11.167	12,556	12,980	12.624	12.330	12.059	12.398	10,683
No. of collection units for solid waste (residential)	7.471	7,616	7.618	7,614	7,614	7.632	7.632	7.627	7,627	7,715
Number of vehicles maintained	111	98	98	92	85	89	88	89	90	97
Number of repair overlays completed (miles)	-	-	-	-	-	-	-	-	-	6.86
POLICE										
Number of arrests by police officers	216	238	293	247	233	192	134	150	150	161
Number of traffic citations issued	1,254	2,799	3,407	2,494	1,974	2,014	1,184	853	2,038	2,617
FIRE RESCUE										
EMS average response times (minutes)	5.11	5.10	5.05	5.26	5.21	5.37	4.50	5.42	5.44	5.40
Number of EMS calls	1,296	1,110	1,499	1,601	1,746	1,550	1,577	1,452	1,620	1,724
COMMUNITY DEVELOPMENT & PLANNING										
Bldg Dept - Number of Permits, Subpermits and certificates	2,480	2,103	3,920	4.242	4,665	2,173	2,737	4.832	5.103	2,989
Number of code enforcement violations/cases	790	887	769	680	**516/357		885	941	327	**217/20
Number of code violations brought to board/magistrate										
(Calendar Yr End)	62	28	56	42	98	246	263	183***	173	97
RECREATION										
Number of community events presented	37	53	57	48	40	38	24	8	19	23
Number of registrants in athletic programs	2,074	1,439	1,389	1,174	1,109	1,174	1,077	120***	275	435
LIBRARY										
Library - Number of Volumes	44,966	46,546	47,339	*57,935	41,161	43,992	45,446	39,886	33,315	30,357
OTHER GOVERNMENT										
Country Club										
Number of Golf Members	262	250	255	265	271	178	198	278	263	208
Number of Tennis/Pool Members	190	194	193	183	183	159	182	241	786	569
	-20			- 55		/			. 50	

Source: Village of North Palm Beach

Number of code violations not provided by department at the time of data collection

 $<sup>^{\</sup>ast}$   $\;$  In FY 2016 Number of Volumes included not only  $\;$  printed items, but media items as well.

<sup>\*\*</sup> Includes only the number of violations/cases opened and not a reflection of the total number of open violations as was reported for years prior to 2017

<sup>\*\*\*</sup> Variances due to COVID-19

# VILLAGE OF NORTH PALM BEACH CAPITAL ASSET STATISTICS BY FUNCTION/PROGRAM LAST TEN FISCAL YEARS

	2013	2014	2015	2016*	2017	2018	2019	2020	2021	2022
Function/Program:										
General Government										
No. of General Government Buildings	23	23	23	23	23	23	23	23	23	23
Public Works										
	5.18	5.18	5.18	5.18	5 10	5.18	5.18	5.18	5.40	5.40
Square Miles Miles of Streets	36.00	36.00	36.00	32.30**	5.18 32.30	32.30	32.30	32.30	32.30	32.30
Number of Street Lights (within corp surroundings)	513	513	513	513	52.50 628****	628	628	628	628	628
Number of Street Lights (within corp surroundings)	313	313	313	313	028	028	028	028	028	028
Public Safety										
Fire:										
Number of Stations	1	1	1	1	1	1	1	1	1	1
Number of Firemen& Officers	0	0	0	0	0	0	0	0	0	0
Number of Firemen/Paramedics/EMTs	22	22	22	23	24	21	23	18	17	18
Number of Fire Captains	0	0	0	0	0	0	0	3	3	3
Police/EMS Protection:										
Number of Stations	1	1	1	1	1	1	1	1	1	1
Number of Policemen & Officers	28	28	28	28	28	30	28	30	24	31
Number of Police Captains	2	2	2.5	2.5	2.5	2.5	2.5	2.5	1	2
Leisure Services										
Recreation/Tennis/Pool										
	4	4	4	4	4	4	4	4	4	4
Number of Parks	4	4	4	4	4	4	4	4	4	4
Public Tennis Courts	2	2	2	2	2	2	2	2	2	2
Swimming Pool	1	1	1	1 1	1	1	1	1	1	1
Number of Marinas	1	1	1	1	1	1	1	1	1	1
Library										
Number of Libraries	1	1	1	1	1	1	1	1	1	1
Number of Volumes (Printed items only)	44,966	46,546	47,339	48,913	33,502	36,009	37,429	33,672	28,575	26,031
3,	,	-,-	,,,,,,,,,,,,,,,,,,,,,,,,,,,,,,,,,,,,,,,		/	,	,	,	- /	-,
Other Government										
Country Club										
Golf Course	1	1	1	1	1	1	1	1	1	1
Driving Range	1	1	1	1	1	1	1	1	1	1
Tennis Courts	10	10	10	10	10	10	10	10	10	10
Restaurant	1	1	1	1	1***	1***	1	1	1	1
Snack Bar	1	1	1	1	1***	1***	1	1	1	1


Source: Village of North Palm Beach

Preliminary 2016 information is presented

<sup>\*\*</sup> A Centerline Miles Study was completed during FY 2016 and the number of NPB Village centerline miles from the report is presented going forward

<sup>\*\*\*</sup> Restaurant services closed on 10/01/2016- Reopened in 2019

<sup>\*\*\*\* 173</sup> Village owned/455 FPL owned





### NOWLEN, HOLT & MINER, P.A.

CERTIFIED PUBLIC ACCOUNTANTS

WEST PALM BEACH OFFICE NORTHBRIDGE CENTRE 515 N. FLAGLER DRIVE, SUITE 1700 POST OFFICE BOX 347 WEST PALM BEACH, FLORIDA 33402-0347 TELEPHONE (561) 659-3060 FAX (561) 835-0628 WWW.NHMCPA.COM EVERETT B. NOWLEN (1930-1984), CPA EDWARD T. HOLT, CPA WILLIAM B. MINER, RETIRED ROBERT W. HENDRIX, JR., CPA JANET R. BARICEVICH, RETIRED, CPA TERRY L. MORTON, JR., CPA N. RONALD BENNETT, CVA, ABV, CFF, CPA ALEXIA G. VARGA, CFE, CPA EDWARD T. HOLT, JR., PFS, CPA BRIAN J. BRESCIA, CFP°, CPA

> MARK J. BYMASTER, CFE, CPA RYAN M. SHORE, CFP®, CPA WEI PAN, CPA WILLIAM C. KISKER, CPA RICHARD E. BOTTS, CPA

BELLE GLADE OFFICE 333 S.E. 2nd STREET POST OFFICE BOX 338 BELLE GLADE, FLORIDA 33430-0338 TELEPHONE (561) 996-5612 FAX (561) 996-6248

REPORT ON INTERNAL CONTROL OVER
FINANCIAL REPORTING AND ON COMPLIANCE
AND OTHER MATTERS BASED ON AN
AUDIT OF FINANCIAL STATEMENTS
PERFORMED IN ACCORDANCE WITH
GOVERNMENT AUDITING STANDARDS

The Honorable Mayor and Members of the Village Council The Village of North Palm Beach, Florida

We have audited, in accordance with the auditing standards generally accepted in the United States of America and the standards applicable to financial audits contained in *Government Auditing Standards*, issued by the Comptroller General of the United States, the financial statements of the governmental activities, the business-type activities, each major fund, and the aggregate remaining fund information of the Village of North Palm Beach, Florida, as of and for the year ended September 30, 2022, and the related notes to the financial statements, which collectively comprise the Village of North Palm Beach, Florida's basic financial statements and have issued our report thereon dated March 7, 2023.

#### **Internal Control Over Financial Reporting**

In planning and performing our audit of the financial statements, we considered the Village of North Palm Beach, Florida's internal control over financial reporting (internal control) as a basis for designing audit procedures that are appropriate in the circumstances for the purpose of expressing our opinions on the financial statements, but not for the purpose of expressing an opinion on the effectiveness of the Village of North Palm Beach, Florida's internal control. Accordingly, we do not express an opinion on the effectiveness of the Village of North Palm Beach, Florida's internal control.

A deficiency in internal control exists when the design or operation of a control does not allow management or employees, in the normal course of performing their assigned functions, to prevent, or detect and correct misstatements on a timely basis. A material weakness is a deficiency, or a combination of deficiencies, in internal control, such that there is a reasonable possibility that a material misstatement of the entity's financial statements will not be prevented, or detected and corrected on a timely basis. A significant deficiency is a deficiency, or a combination of deficiencies, in internal control that is less severe than a material weakness, yet important enough to merit attention by those charged with governance.

Our consideration of internal control was for the limited purpose described in the first paragraph of this section and was not designed to identify all deficiencies in internal control that might be material weaknesses or significant deficiencies. Given these limitations, during our audit we did not identify any deficiencies in internal control that we consider to be material weaknesses. However, material weaknesses or significant deficiencies may exist that were not identified.

#### **Compliance and Other Matters**

As part of obtaining reasonable assurance about whether the Village of North Palm Beach, Florida's financial statements are free from material misstatement, we performed tests of its compliance with certain provisions of laws, regulations, contracts, and grant agreements, noncompliance with which could have a direct and material effect on the financial statements. However, providing an opinion on compliance with those provisions was not an objective of our audit, and accordingly, we do not express such an opinion. The results of our tests disclosed no instances of noncompliance or other matters that are required to be reported under *Government Auditing Standards*.

#### **Purpose of this Report**

The purpose of this report is solely to describe the scope of our testing of internal control and compliance and the results of that testing, and not to provide an opinion on the effectiveness of the entity's internal control or on compliance. This report is an integral part of an audit performed in accordance with *Government Auditing Standards* in considering the entity's internal control and compliance. Accordingly, this communication is not suitable for any other purpose.

nowlen, Holt 4 Mines, P.A.

West Palm Beach, Florida March 7, 2023



### NOWLEN, HOLT & MINER, P.A.

CERTIFIED PUBLIC ACCOUNTANTS

WEST PALM BEACH OFFICE NORTHBRIDGE CENTRE 515 N. FLAGLER DRIVE, SUITE 1700 POST OFFICE BOX 347 WEST PALM BEACH, FLORIDA 33402-0347 TELEPHONE (561) 659-3060 FAX (561) 835-0628 WWW.NHMCPA.COM EVERETT B. NOWLEN (1930-1984), CPA
EDWARD T. HOLT, CPA
WILLIAM B. MINER, RETIRED
ROBERT W. HENDRIX, JR., CPA
JANET R. BARICEVICH, RETIRED, CPA
TERRY L. MORTON, JR., CPA
N. RONALD BENNETT, CVA, ABY, CFF, CPA
ALEXIA G. VARGA, CFE, CPA
EDWARD T. HOLT, JR., PFS, CPA
BRIAN J. BRESCIA, CPP, CPA

MARK J. BYMASTER, CFE, CPA RYAN M. SHORE, CFP®, CPA WEI PAN, CPA WILLIAM C. KISKER, CPA RICHARD E. BOTTS, CPA

BELLE GLADE OFFICE 333 S.E. 2nd STREET POST OFFICE BOX 338 BELLE GLADE, FLORIDA 33430-0338 TELEPHONE (561) 996-6512 FAX (561) 996-6248

#### MANAGEMENT LETTER IN ACCORDANCE WITH THE RULES OF THE AUDITOR GENERAL OF THE STATE OF FLORIDA

The Honorable Mayor and Members of the Village Council The Village of North Palm Beach, Florida

#### **Report on the Financial Statements**

We have audited the financial statements of the Village of North Palm Beach, Florida, as of and for the fiscal year ended September 30, 2022, and have issued our report thereon dated March 7, 2023.

#### **Auditor's Responsibility**

We conducted our audit in accordance with auditing standards generally accepted in the United States of America; the standards applicable to financial audits contained in *Government Auditing Standards*, issued by the Comptroller General of the United States, and Chapter 10.550, Rules of the Auditor General.

#### **Other Reporting Requirements**

We have issued our Independent Auditor's Report on Internal Control over Financial Reporting and on Compliance and Other Matters Based on an Audit of the Financial Statements Performed in Accordance with *Government Auditing Standards* and Independent Accountant's Report on an examination conducted in accordance with *AICPA Professional Standards*, AT-C Section 315, regarding compliance requirements in accordance with Chapter 10.550, Rules of the Auditor General. Disclosures in those reports, which are dated March 7, 2023, should be considered in conjunction with this management letter.

#### **Prior Audit Findings**

Section 10.554(1)(i)1., Rules of the Auditor General, requires that we determine whether or not corrective actions have been taken to address findings and recommendations made in the preceding financial audit report. There are no prior year findings that have not been corrected.

#### Official Title and Legal Authority

Section 10.554(1)(i)4., Rules of the Auditor General, requires that the name or official title and legal authority for the primary government and each component unit of the reporting entity be disclosed in this Management Letter, unless disclosed in the notes to the financial statements. This information is disclosed in Note 1 to the financial statements.

#### **Financial Condition and Management**

Sections 10.554(1)(i)5.a. and 10.556(7), Rules of the Auditor General, require us to apply appropriate procedures and communicate the results of our determination as to whether or not the Village of North Palm Beach, Florida met one or more of the conditions described in Section 218.503(1), Florida Statutes, and to identify the specific condition(s) met. In connection with our audit, we determined that the Village of North Palm Beach, Florida did not meet any of the conditions described in Section 218.503(1), Florida Statutes, during the fiscal year ended September 30, 2022.

Pursuant to Sections 10.554(1)(i)5.b. and 10.556(8), Rules of the Auditor General, we applied financial condition assessment procedures for the Village of North Palm Beach, Florida. It is management's responsibility to monitor the Village of North Palm Beach, Florida's financial condition, and our financial condition assessment was based in part on representations made by management and review of financial information provided by same. Our assessment was done as of the fiscal year end. The results of our procedures did not disclose any matters that are required to be reported.

Section 10.554(1)(i)2., Rules of the Auditor General, requires that we communicate any recommendations to improve financial management. In connection with our audit, we did not have any such recommendations.

#### **Special District Component Units**

Section 10.554(1)(i)5.c, Rules of the Auditor General, requires, if appropriate, that we communicate the failure of a special district that is a component unit of a county, municipality, or special district, to provide the financial information necessary for proper reporting of the component unit, within the audited financial statements of the county, municipality, or special district in accordance with Section 218.39(3)(b), Florida Statutes.

Based on the application of criteria in publications cited in Section 10.553, Rules of the Auditor General, there are no special district component units of the Village of North Palm Beach, Florida.

#### **Additional Matters**

Section 10.554(1)(i)3., Rules of the Auditor General, requires us to communicate noncompliance with provisions of contracts or grant agreements, or abuse, that have occurred, or are likely to have occurred, that have an effect on the financial statements that is less than material but warrants the attention of those charged with governance. In connection with our audit, we did not note any such findings.

#### **Single Audits**

The Village expended less than \$750,000 of federal awards, excluding Coronavirus State and Local Fiscal Recovery Funds, and less than \$750,000 of state financial assistance for the fiscal year ended September 30, 2022, and was not required to have a federal single audit or a state single audit. The Village expended more than \$750,000 of Coronavirus State and Local Fiscal Recovery Funds and elected for the alternative compliance attestation engagement in lieu of a federal single audit.

#### **Purpose of this Letter**

Our management letter is intended solely for the information and use of the Legislative Auditing Committee, members of the Florida Senate and the Florida House of Representatives, the Florida Auditor General, Federal and other granting agencies, the audit committee, the Village Council, and applicable management, and is not intended to be and should not be used by anyone other than these specified parties.

nowlen, Holt 4 Mines, P.A.

March 7, 2023 West Palm Beach, Florida



### NOWLEN, HOLT & MINER, P.A.

CERTIFIED PUBLIC ACCOUNTANTS

WEST PALM BEACH OFFICE NORTHBRIDGE CENTRE 515 N. FLAGLER DRIVE, SUITE 1700 POST OFFICE BOX 347 TELEPHONE (561) 659-3060 FAX (561) 835-0628

WEST PALM BEACH, FLORIDA 33402-0347 WWW.NHMCPA.COM

MARK J. BYMASTER, CFE, CPA RYAN M. SHORE, CFP®, CPA WEI PAN, CPA WILLIAM C. KISKER, CPA RICHARD E. BOTTS, CPA

TERRY L. MORTON, JR., CPA

BRIAN J. BRESCIA, CFP®, CPA

EVERETT B. NOWLEN (1930-1984), CPA EDWARD T. HOLT, CPA WILLIAM B. MINER, RETIRED ROBERT W. HENDRIX, JR., CPA JANET R. BARICEVICH, RETIRED, CPA

N. RONALD BENNETT, CVA, ABY, CFF, CPA
ALEXIA G. VARGA, CFE, CPA
EDWARD T. HOLT, JR., PFS, CPA

#### INDEPENDENT ACCOUNTANT'S REPORT ON COMPLIANCE WITH SECTION 218.415. FLORIDA STATUTES

The Honorable Mayor and Members of the Village Council The Village of North Palm Beach, Florida

BELLE GLADE OFFICE 333 S.E. 2nd STREET POST OFFICE BOX 338 BELLE GLADE, FLORIDA 33430-0338 TELEPHONE (561) 996-5612 FAX (561) 996-6248

We have examined the Village of North Palm Beach, Florida's compliance with Section 218.415, Florida Statutes during the year ended September 30, 2022. Management of the Village of North Palm Beach, Florida is responsible for the Village of North Palm Beach, Florida's compliance with the specified requirements. Our responsibility is to express an opinion on the Village of North Palm Beach, Florida's compliance with the specified requirements based on our examination.

Our examination was conducted in accordance with attestation standards established by the American Institute of Certified Public Accountants. Those standards require that we plan and perform the examination to obtain reasonable assurance about whether the Village of North Palm Beach, Florida complied, in all material respects, with the specified requirements referenced above. An examination involves performing procedures to obtain evidence about whether the Village of North Palm Beach, Florida complied with the specified requirements. The nature, timing, and extent of the procedures selected depend on our judgement, including an assessment of the risk of material noncompliance, whether due to fraud or error. We believe that the evidence we obtained is sufficient and appropriate to provide a reasonable basis for our opinion.

We are required to be independent and to meet our other ethical responsibilities in accordance with relevant ethical requirements relating to the examination engagement.

Our examination does not provide a legal determination on the Village of North Palm Beach, Florida's compliance with the specified requirements.

In our opinion, the Village of North Palm Beach, Florida complied, in all material respects, with Section 218.415, Florida Statutes for the year ended September 30, 2022.

This report is intended solely for the information and use of the Legislative Auditing Committee, members of the Florida Senate and Florida House of Representatives, the Florida Auditor General, applicable management, and the Village Council, and is not intended to be and should not be used by anyone other than these specified parties.

nowlen Holt 4 Miner, P.A.

West Palm Beach, Florida March 7, 2023